

MERCANTILE CRICKET ASSOCIATION 2020-21

CLUB MOONEE VALLEY THIRDS

GRADE

CNTH

ONE DAY GRADE

			ONE BY A
President Vice President Secretary Match Secretary Assistant Match Secretary Treasurer Fawkner Park Secretary Club Delegate Club Delegate MCUA Appointments/President	Bill Craddock Ari Morton David Hill Alec Kahn Paul Moerth Amit Gade Gaurav Gupta Vikas Bhutani Andrew Phillips	Mobile 0421 026 304 0412 001 935 0498 834 187 0410 938 191 9381 2572 0424 667 463 0413 112 328 0430 176 012 9380 8327 0419 102 740	E-mail williamcraddock@hotmail.com arimorton05@gmail.com secretary@mca.asn.au match@mca.asn.au pmoerth@tpg.com.au amitgade@yahoo.com gaurav1947@yahoo.com vikasbhutani2001@gmail.com phillipsa73@gmail.com mca.umpires@outlook.com anakinskkywalker007@gmail.com Remember to practice COVID-safe behaviour at all times
MCUA Secretary MCUA Treasurer MCA EXECUTIVE COMMITTE * Social distancing requirement Monday 8 December, 2020 Monday 2 February, 2021 Tuesday 9 March, 2021	Paul Grant	etings are conducted online 6:00 pm 6:00 pm 6:00 pm	UNPREPARED PITCH (Outside City of Melbourne) 0410 938 191 BEFORE 8:00 AM MATCH DAYS CAPTAINS CHECK FOR PITCH INSPECTION MCA WEBSITE AFTER 8:15 AM MATCH DAYS WET WEATHER INFO MCA WEBSITE AFTER 10:00 AM ON MATCH DAYS
DELEGATES MEETINGS * Social distancing requirement Tuesday 9 March, 2021	nts may mean this meeti St Kilda Sports Club	ing is conducted online 7.00 pm for 7.15 pr	
UMPIRES MEETINGS * In-person meetings will occu Meeting date TBC Meeting date TBC	ur when gatherings of 50 Meeting venue TBC Meeting venue TBC	or more people are permitted Time TBC Time TBC	
Meeting date TBC	Meeting venue TBC	Time TBC Time TBC Time TBC	Scorebook printing by PERSONAL PRINT 5241 9717 anders11@bigpond.net.au

Cover image of Fawkner Park taken from the 15th floor of 499 St Kilda Road and used by kind permission of Tara Hore from TLH Real Estate



Moonee Valley Cricket Club



Club website > Change my default club >

ABOUT

RESULTS

FIXTURES

LADDERS

STATISTICS

Season Results

Share: Share: Like 577K

Season

Grade

2020/2021 🗸

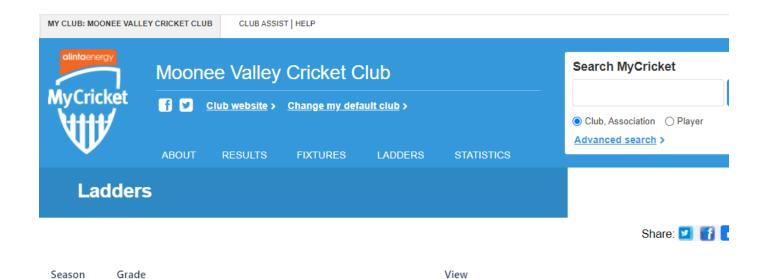
Thirds - Mercantile C (MCA:C North)

GO

1	RNE	DATES	HOME TEAM		AWAY TEAM	VENUE
2 21 Nov 20	1	14 Nov 20	122 MJ Perkins 26 A Singh 22 S Bhandari 3/23 D Jukic 2/19 SR Sharma 2/20 J Norsetter 1/14		7/147(cc) M Esmore 51 BJ Holder 33 W Mwayenga 3/23 DK Silva 2/37	McAlister Oval
3 29 Nov 20 42* D Rettino 33 D Jukic 23 P Deshmukh 1/37 T Thalakunte Rajappa 1/41 S Soni 1/42 S Hodges 1/51 Moonee Valley 5/214(cc) MK Gauci 76 I Denny 62 M Nicholas 23* J Plint 3/47 P Stehmann-Dovle 1/31 NM Sirko 1/34 Flank ville District 132 A Mishra 37 S Hodges 29 S Soni 22 D Gibaldi 4/31 D Jukic 3/14 SR Sharma 2/15 Flemington Colts 159 P Stehmann-Doyle 39 P Sutherland def 38 P Shakespeare 25* S Bhandari 3/22 Ormond Park S Bhatia 2/20 HJ Pickering 2/27	2	21 Nov 20	9/65(cc) S Heyes 26 JC Cram 4/7 S Bhatia 3/4 S Bhandari 1/6 SR Sharma		7/331(cc) D Lawson 148 M Rahman 72 S Bhandari 52 M Mallia 3/41 K Parekh	
Moonee Valley 5/214(cc) MK Gauci 76 I Denny 62 M Nicholas 23* J Plint 3/47 P Stehmann-Dovle 1/31 NM Sirko 1/34 Moonee Valley 159 P Stehmann-Doyle 39 P Sutherland def 38 P Shakespeare 25* S Bhandari 3/22 Ormond Park S Bhatia 2/20 HJ Pickering 2/27	3	29 Nov 20	6/221(cc) M Rahman 74 S Bhandari 42* D Rettino 33 D Jukic 23 P Deshmukh 1/37 T Thalakunte Rajappa 1/41 S Soni	def	132 A Mishra 37 S Hodges 29 S Soni 22 D Gibaldi 4/31 D Jukic 3/14	Ormond Park
	4	6 Dec 20	5/214(cc) MK Gauci 76 I Denny 62 M Nicholas 23* J Plint 3/47	def	159 P Stehmann-Doyle 39 P Sutherland 38 P Shakespeare 25* S Bhandari 3/22 S Bhatia 2/20 HJ Pickering 2/27	Ormond Park

5	13 Dec 20	Moonee Valley 196 I Denny 58 D Jukic 23* D Lawson 22 S Bhandari 22 G Singh 4/18 O Singh 3/36 B Kang 2/28 J Singh 1/36	def by	Power House 218 M Singh 48 O Singh 47* S Kumar 33 V Kumar 20 J Singh 20 D Jukic 3/31 S Bhatia 2/29 I Denny 2/31 S Bhandari 1/33 M Britton 1/36 SR Sharma 1/44	Ormond Park
6	20 Dec 20	Moonee Valley 8/151(cc) D Jukic 58 M Nicholas 33 J Robertson 3/33 M Lillywhite 3/33 S Honey 2/14		Royal Park Reds 5/157 T Gerardi 48 D Toomey 46 U Cheema 38* D Jukic 3/37 S Bhatia 1/16	Ormond Park
7	10 Jan 21	Moonee Valley 3/136 M Rahman 78* L Virk 2/5 A Kumar 1/21	def	Indigos 134 PK Janapareddy 24 D Jukic 3/10 S Ward 3/20 P Bannister 2/35 Z Nilsson 1/12 SR Sharma 1/29	Ormond Park
8	17 Jan 21	Power House 58 H Khehra 20 D Jukic 3/8 I Denny 3/17 S Bhandari 2/18 SR Sharma 1/2		Moonee Valley 72 M Nicholas 24 D Jukic 20 K Kumar 5/16 B Kang 2/14 O Singh 1/7 J Singh 1/23	Fawkner Park 4
9	23 Jan 21	Royal Park Reds 184 K Price 87 WJ Adamson 26 U Cheema 25 J Norsetter 3/39 S Bhatia 2/20 S Bhandari 2/36 D Jukic 2/40 S Ward 1/27	def by	Moonee Valley 9/198(dec) B Thomas 58* S Bhandari 41 I Denny 28 K Price 4/33 M Lillywhite 2/32 N Browning 1/21 U Cheema 1/27 J Robertson 1/34	Walker West
10	31 Jan 21	Moonee Valley 4/128 I Denny 30* B Thomas 25 M Rahman 22 S Pemmaraju 1/16 DK Silva 1/26 B Anglin 1/28 J Warmington 1/30	def	Youlden Parkville 124 SB Crimmins 26 JG Pearce 23 S Bhandari 4/11 S Bhatia 3/22 D Jukic 1/19 SR Sharma 1/19 S Ward 1/25	Ormond Park
11	7 Feb 21	Moonee Valley 5/145 B Thomas 29 MK Gauci 25 SR Sharma 25* M Rahman 23 M Mallia 2/16 C Crook 1/16 A McMillan 1/23 W Edbrooke 1/27	def	Flemington 9/143(cc) A McMillan 41 J Ferguson 22 S Ward 3/29 D Jukic 1/13 M Rahman 1/15 D Gibaldi 1/29 S Bhatia 1/38	Ormond Park
12	13 Feb 21	Parkville District	drew	Moonee Valley	HG Smith Oval
13	20 Feb 21	Flemington Colts 6/143(cc) NM Sirko 36 A Hollow 34 SL Robinson 20* D Gibaldi 2/18 S Bhandari 2/20 S Bhatia 2/21	def	Moonee Valley 108 B Chiam 4/40 P Stehmann-Doyle 3/11 S Sagar 2/21 S Fernando 1/14	JJ Holland Park

14	27 Feb 21	Indigos 9/137(cc) L Virk 46 V Bhutani 25 R Bhutani 22 S Bhandari 3/13 SR Sharma 3/35 S Ward 2/31	def	Moonee Valley 83 MK Gauci 30 A Kumar 3/19 R Bhutani 2/4 L Virk 2/22 U Vartak 1/6 I Singh 1/10	Crawford Oval
15	6 Mar 21	Parkville District 110 S Sharma 26 N Balaraj 21 I Denny 5/14 S Bhandari 2/4 S Bhatia 1/5 D Gibaldi 1/18 D Jukic 1/26	def by	Moonee Valley 155 I Denny 34 D Lawson 29 N Balaraj 5/18 S Asokan 1/8 R Jambhulkar 1/12 T Thalakunte Rajappa 1/21 R Thirunavukkarasu 1/34 S Sharma 1/36	HG Smith Oval
16	13 Mar 21	Flemington	drew	Moonee Valley 9/131 I Denny 43 L Edmonds 3/20 BJ Holstock 2/33 M Mallia 1/10 W Edbrooke 1/15 R Gya 1/17 T Sheldon 1/21	Walter Street Reserve
SF	20 Mar 21	Moonee Valley 3/76 D Lawson 42 SM Yarlagadda 1/7 K Garepally 1/9 R Bhutani 1/9		Indigos 74 L Virk 31 Denny 4/22 D Jukic 3/0 S Bhandari 1/1 D Gibaldi 1/12 S Ward 1/20	Ormond Park
GF	27 Mar 21	Moonee Valley 69 B Thomas 20 G Singh 3/9 B Kang 2/7 M Singh 2/14 J Singh 1/8		Power House 116 J Singh 75 D Jukic 4/33 S Bhatia 2/16 S Ward 2/19 SR Sharma 1/5 I Denny 1/28	Ormond Park



▼ Standard View ▼

GO

☑ Fixture 🚣 Download as PDF

2020/2021 V Thirds - Mercantile C (MCA:C North)

Mercantile Cricket Association - C North

RANK	TEAM	P	W2	W1	D	L1	L2	WKTS LOST	RUNS FOR	WKTS TAKEN	RUNS AGST	POINTS	%	
1	Moonee Valley	16	0	10	2	4	0	105	2265	123	1729	47	1.5346	Α
2	Power House	16	0	10	2	4	0	105	1784	139	1471	44	1.6055	
3	Flemington Colts	16	0	9	2	5	0	122	2008	128	1753	40	1.2018	
4	Indigos	16	0	8	2	6	0	129	2176	109	1523	36	1.2072	
5	Royal Park Reds	16	0	9	2	5	0	110	1816	126	1783	36	1.1667	Δ
6	Youlden Parkville	16	0	5	2	9	0	130	1656	116	1699	24	0.8697	
7	Flemington	16	0	5	2	9	0	125	1373	121	1946	23	0.6830	A
8	Parkville District	16	0	0	2	14	0	149	1214	113	2388	4	0.3855	

MATCH YPCC YOULD PARKY ME MONCE Vally Played At Mc Alister OJal Date Ju/11/2020 **OVER TALLY** Round ______ Grade __ C_NORTH Umpire(1) m. moorstied ______ Scores at Breaks Toss Won By __moonee _ YALLEY ____ (Isty2nd Innings of __moonee _ VALLEY ____ BATSMEN 24 ACTUAL RUNS SCORED HOW OUT BOWLER 一局 2212122214111121111/2 B. Holder Silva - 33 (aught 211112 1 6111111241646242111) 2 M. Esmore Caught Warmington 111121111) Silva "M. Rahmann Caught -22 P',224 R. Sharma Callaht and bowled 26 33 42, Cought behind S. Word walmington 11111112241 S. Bhatia Not ont S. Bandhari Touled Warmington 8. D. Jalic Run out Out 9. J. Norsetter Not out 10.4. Esmore 11.P. GOLDING O 128 211 212 213 214 215 216 217 218 219 220 221 222 223 224 225 226 227 228 229 230 231 232 233 234 235 236 237 238 239 240 241 242 243 244 245 246 247 248 249 250 251 252 253 254 255 256 257 258 259 260 261 262 263 264 265 266 267 268 269 270 271 272 273 274 275 276 277 278 279 280 281 282 283 284 285 286 287 288 289 290 291 292 293 294 295 296 297 298 299 300 301 302 303 304 305 306 307 308 309 310 311 312 313 314 315 316 317 318 319 320 321 322 323 324 325 326 327 328 329 330 331 332 333 334 335 336 TOTAL 337 338 339 340 341 342 343 344 345 346 347 348 349 350 351 352 353 354 355 356 357 358 359 360 361 362 363 364 365 366 367 368 369 370 371 372 373 374 375 376 377 378 **EXTRAS** 19 Wicket Fall 1 for 100 2 for 103 3 101 110

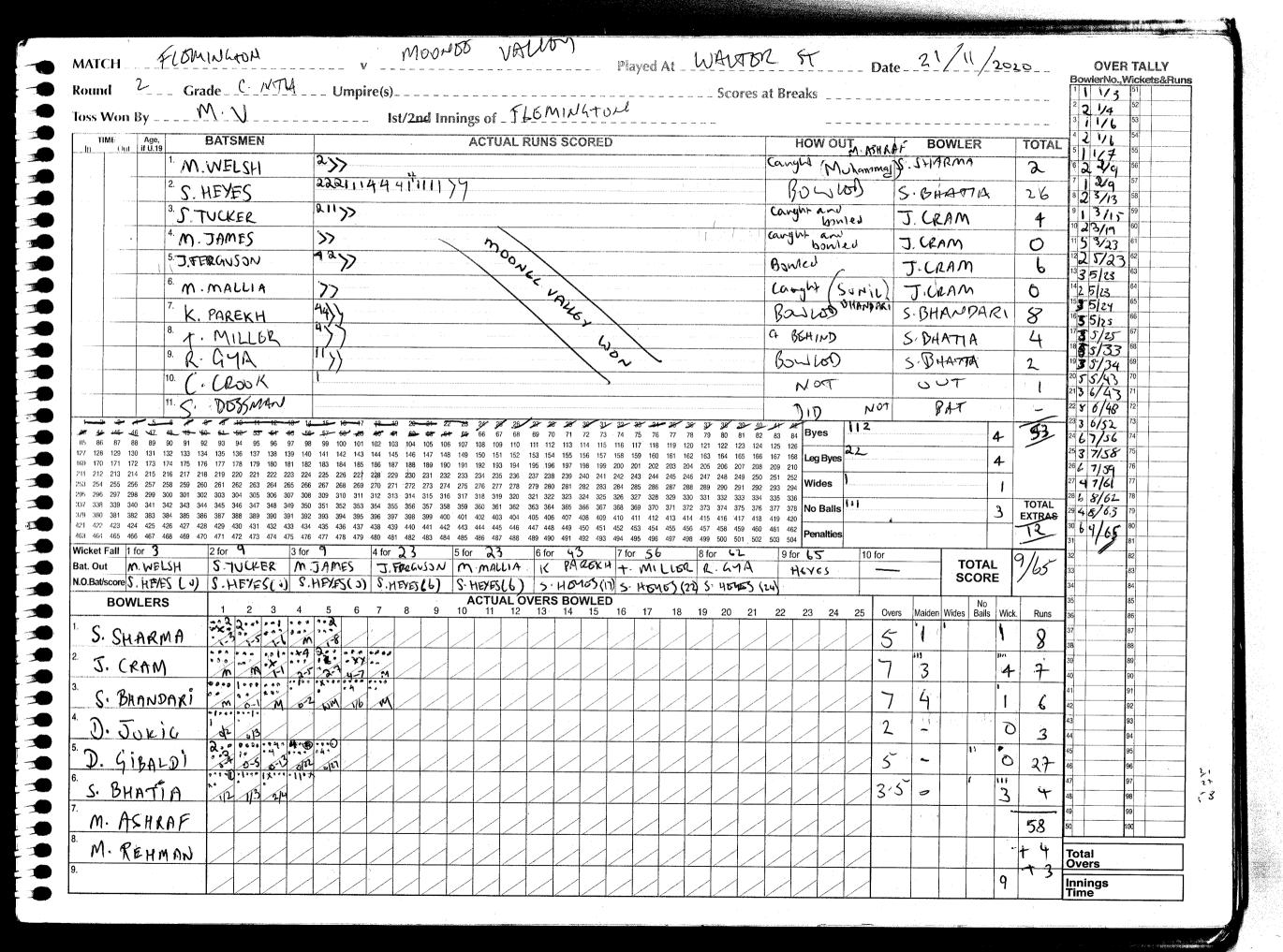
Bat. Out B. Holder M. Esmore M. Rahmann S. ward Sharma Bandhar, Ja Wic N.O.Bat/score M. Esmore (5D) N. Rahmann (5) R. Sharma(1) C. Sharma(8) S. Bhar Fia (8) Battar (17) Ohatica (18)

ACTUAL OVERS BOWLED

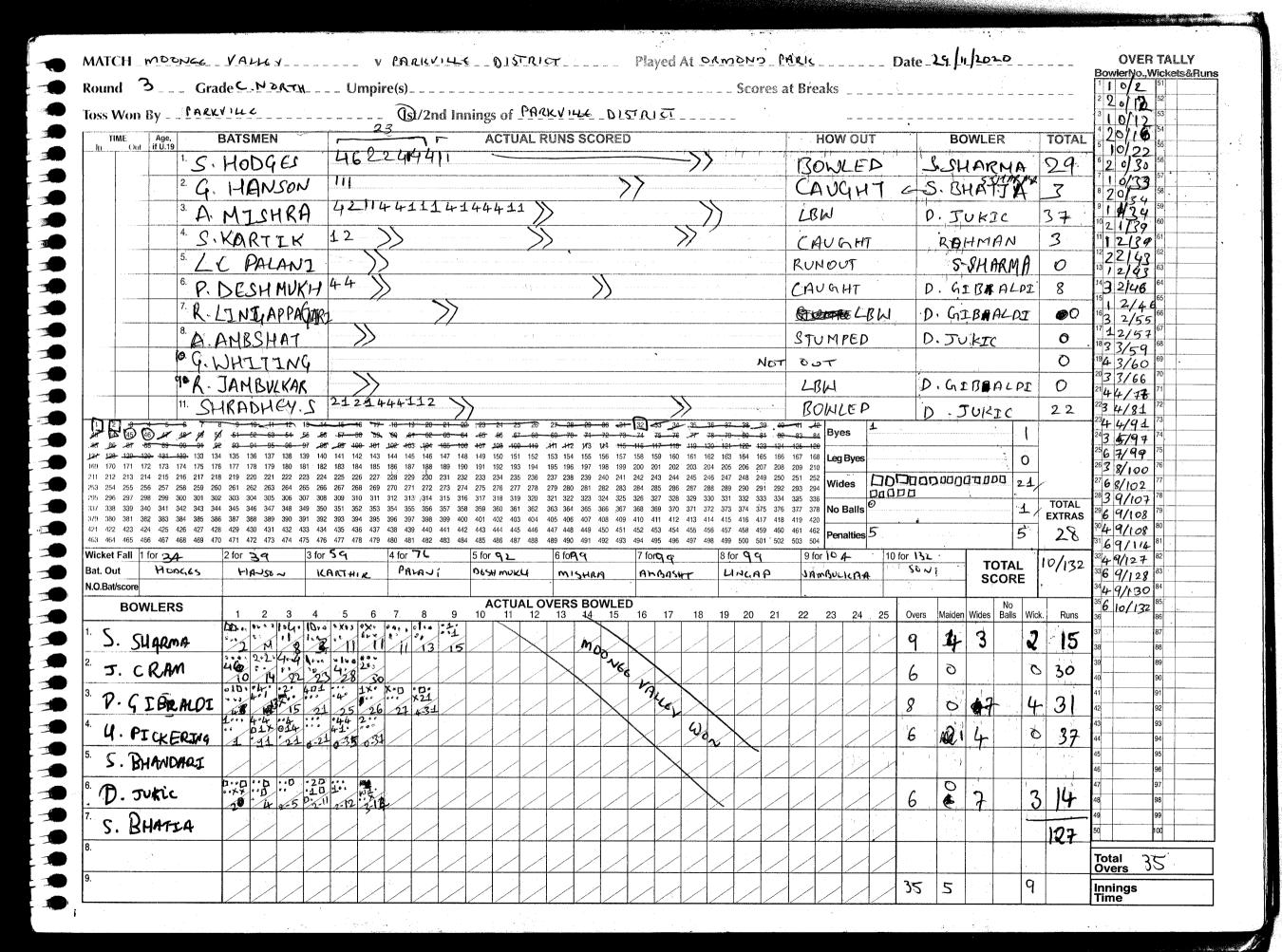
ACTUAL OVERS BOWLED 5 for 133 | 6 for 144 2 for 103 3 for 116 4 for 118 **TOTAL** SCORE E. Pizzy * 118 39 6 6-145 M. Putsakayla O 40 2 7-147 OO J. MURPHY Ø 30 Ø H. Pearce D. Silva 0 J. Harrington Total

	Manage		Un	upire(s)_	<i>V</i> - 2	- f t-						S	cores a	t Break	S					The same appear	BowlerNo 1 1 0/5 2 2 6/4	
Toss Won B	Youlden Grade y Money Age, BA	z _ ualle-	1	(st	2nd In	nings of		Z_	PCC												2 2 6 a	
h Out						ACTU	JAL RU	NS SC	ORED					НО	W OUT		В	OWLER	***************************************	TOTAL	4 . 4 .	54
	1. J. P	earce	1217		23				· ·			Community to the second of the	THE PART SHAPE SHA	1 6	Ъ				-	9	6 2 6 22	
	2. M, 1	Perkins	1	/ 24124121											zw zw			Norselle		26	1 9/28	57
	3. A.S		1416	421222	>		%			:							-	Bhanda			8 2 1 31 9 5 1 33	
		cimmins	214	7)			<u>_</u>	0 ⁰ ,							ught			handa		22	10 21 30	a 60
	5. W. n	nwayenga	2211	22				ِ ۷ ۲							ught			raidio		8	11 5 1/46 12 4 17 46	62
	6. K. L	achlan	1112	>>	1910				4						washt a.a.v.:~		<u> </u>	unic		6	13 5 1 49	63
	7. K.S			7>					LAK	5					<u>^000</u>					5	14 4 1 54 15 5 2 57	65
	8. H. C	corce		2 >>					_	4	+				ght	1		UKIC		0(3)	16 4 2 61	66
		Murphy	12		>						2	\			wled_			HATIA			17 5 2 64 18 4 2 64	68
	10. P. N	lehac			>>					\rightarrow					wed	,	5 -5	HARM	14	_3_	19 5 317 20 4 3 1 76	
	11. E D	izzey	44		- /										out					15	2 3/73	2 71
1 1 3 4	# B 7 3 3 4 4 4 4 4 4 4 4 4 4 4 4 4 4 4 4 4	10 11 17 18 12 12 18	14 15 J8	1 18 10	20 <u>21</u> /	25 P. 25	j <u>26 27</u>	-20 29	¥ 4 €	2	4 - 85 36	- 87 - 98 -	39 49	47 40	MOY		6 <i>0</i>			<u> ಶಿ</u>	²² 4 4 / 38 - ²³ 5 5 / 2 9	
98 87 88 127 128 129 130	89 99 91 92 33 131 132 133 134 135	94 95 96 97 136 137 138 139	98 99 100 140 141 142	1 01 10 2 108 1	64 105 106 46 147 149	167 108 109	152 152	70 - 71 112 - 113	72 <u>78</u> 3	4 75 7 6 117 11	9 119 120	3 26 36 1-101 422	21 82 1 123 124 1	85 - 84 B) 25 126 -	/es	1110		4	B	ı alı	24 4 6720	74
169 170 171 172 211 212 213 214	173 174 175 176 177 215 216 217 218 219	178 179 180 181 220 221 222 223	182 183 184 224 225 226	185 186 187 1 227 228 229 2	88 189 190 30 231 232	191 192 193 233 234 235	194 195 236 237	196 197 238 230	100 157 15 198 199 20 240 241 24	8 159 16 0 201 20) 161 162 2 203 204	2 163 164	165 166 1 207 208 2	09 210	g Byes			:	0	104	25 3 6 180 26 4 6 18 1	
253 254 255 256 295 296 297 298	257 258 259 260 261 299 300 301 302 303	262 263 264 265 304 305 306 307	266 267 268 308 309 310	269 270 271 2 311 312 313 3	72 273 274 14 315 316	275 276 277 317 318 319	278 279 320 321	280 281 3 322 323 3	282 283 28 324 325 32	- 243 24 4 285 28 6 327 32	, 440 246 6 287 288 3 329 330	289 290	249 250 2 291 292 2	93 294 Wi	ides 144	ו ווווי ה	413	4 14	10		27 3 6/82	- 77
379 380 381 382 421 422 423 424	383 384 385 386 387 425 426 427 428 420	346 347 348 349 388 389 390 391	350 351 352 392 393 394	353 354 355 3 395 396 397 3	56 357 358 98 399 400	359 360 361 401 402 403	362 363 404 405	364 365 3 406 407 4	366 367 36 408 409 41	3 369 370 3 411 412	371 372 413 414	373 374 415 416	375 376 3 417 418 4	77 378 No	Balls					TOTAL EXTRAS	28 7 618 V	
463 464 465 466 Wicket Fall 1 for	467 468 469 470 471	472 473 474 475	434 435 436 476 477 478	43/ 438 439 4 479 480 481 4	40 441 442 32 483 484	443 444 445 485 486 487	446 447 488 489	448 449 4 490 491 4	150 451 45 192 493 49	2 453 454 4 495 496	455 456 497 498	457 458 499 500	459 460 46 501 502 50	61 462 03 504 Pe	nalties				0	26	3077188	80
Bat. Out 5	A enos9.	Sinal S	for 69 Scolymania	4 for 7 0 M Pe	h. in A	5 for 78 1 MPEN		for 70	,	for 8	0	8 for q		9 for		10 for 1		TOTA	1		31 3 8 190 32 7-8 191	
N.O.Bat/score M.	. Perkins (C) M	. Perlains (23) i	M Peakin	OWM	Way May	D K rac	huan I	(LACH	LAN	HIP	Cab (oli), pr	nunny Prate 1	A P E	at Ce asusan	P.1406	her	SCOF		122	33 8/98	83
BOWL		2 3 4	5	6 7 8		ACTUA 10 11	AL OVE 12 13		WLED 1			19 20						l No	?		34 7 4/103 35 3 4/115	85
S. ESM	OKE III	1.17 4	1							"		10 20		22 23	24 2	5 Overs		Wides Balls			35 3 9 /115 36 7 9 /172	86
0	1.2	10 0 0 0 0 0 0 0 0 0 0 0 0 0 0 0 0 0 0	0 · 24 ×	 					4			4		4		3.1	D		0	23	38	88
	SETTER :2:	15 M	2 1741	14	14	44	4	4/	4	4/						5.1 East	1	2	1	14	39 40	90
S. SHA	RMA OI	2 2 3	4 2 1	12						1						16	1	232	1	编	41	91
		10.2 1.2 1.2 1.2 1.2 1.2 1.2 1.2 1.2 1.2 1	· 141 X	10 0 10 · 10	4											<u> </u>			0	*	43	92
D. Jak		1.411.201	2:2.2	P. 121 X.0	14		+					//		4		/8	+	48	2	19	44	94
D. Jul	100	1 1000	-15 -18 2	D 2-13 31	3	44	4	1/1		1/						18	11	4	3	23	46	95 96
S. BHA	NDAKI 134	- \\\\\\\\\\\\\\\\\\\\\\\\\\\\\\\\\\\\	1		1			11					17								47	97
	7)	1/1//	44,		4/1.	4/1	/ 1 /			1/	/ //	1/	1/ 1/		1/1/	J	1 1	1	1 1	8	48	
S. BHA.	7)	1/1//	44,													,	1.2		6		49	98
S. BHA	7)	12 x 12	44,													15	O	2		(8)	49	98 99 100
S. BHA.	7)	1/1//	44,													36.1	1	134	8		Total Overs	99 100

MATCH FLEMING 7. N	V MOONEE VALLEY Played At WALTER ST	T_RESERVĖ_ Date	21/11/20	OVER TALLY
Round Grade _ C_NTH	- Umpire(s) PHIL HILL Z SHEIKH Scores a	t Breaks		BowlerNo., Wickets&Ru
Toss Won ByM	(Ist/2nd Innings of MODNES VALLEY			2 2 M 52 3 1 0 8 53
TIME Age, BATSMEN	28 ACJUAL RUNSSECORED 108 12.9	HOW OUT	BOWLER TOTAL	14 0 8 4 54
D. LAWCON	2122444211411411411411411411411411411411	CAUGHT	MALLIA 148	62030
2 M. RAHMAN		BOWLEY	MALLIA 72	7 S O 143 57 8 3 0 5 3 58 9 S O 163 59
M. ASHRAK	211141111161446141111141 / 5 . 4 2 . 6	CAUCHT	GROOK 2	9 S 0 1 6 3 59 -10 3 0 6 9 60
4 S. BHANDARZ		CAUGHT	MALLIA 52	11 4 5 86 61
5 A BLOOM	1 40 1 00 1		12*	13 4 0 102 63
6. S. BANTIA	411/	RUN	007 6	14 3 0 10 9 64 -15 2 0/15 65
R. SHARMA 8 D. JUKIC	44	CAUGHT	PARCKM 1	1630124 66
	2°1 NOT OUT	LBW.	GYA 8	17 2 0 146 67 183 1 146 68
9. John Cram 10. Peren Cololic	1,70,001		3*	19 2 11 149 69 20 1 1 1 1 6 1 70
11. Dom GIBBLDÍ			0.4.	21 2 11163 71 22 1 2 1168 72
N 6 3 4 5 6 W 8 50 10 11 10 10 10 10 10 10 10 10 10 10 10	15 16 17 18 19 PQ 82 82 83 44 M5 26 27 88 69 40 32 33 34 65 36 37 38 89 40	Byes (4)	304	23 2 21 173 73
85 86 87 88 89 90 91 52 93 94 95 97 96 122 122 128 120 121 122 183 104 105 126 107 108 109	99 100 101 192 102 104 105 106 107 102 107 102 107 110 110 111 112 113 115 115 115 110 120 121 127 127 127 127 127 127 127 127 127	123 - 126 107 166 Leg Byes 112		25 3 2 1202 75
199 170 171 172 173 174 175 170 177 175 179 199 198 198 198 199 198 199 198 199 199	160 164 165 186 187 188 189 189 189 189 189 189 189 189 189	200 240 264 202 293 294 Wides 111	4	26 4 2 2 03 76 27 8 2 2 3 5 77
295 296 297 298 293 890 391 896 293 103 104 895 105 307 108 337 338 339 340 341 342 343 344 345 346 347 348 349 350	267 267 268 269 270 271 276 276 276 276 276 277 108 279 200 201 202 265 284 269 286 297 268 269 200 261 202 203 204 269 205 261 202 203 204 269 205 205 205 205 205 205 205 205 205 205	335 336 377 378 No Balls 511 111	1 d 1 TOTAL	28 4 2 12 18 78
379 380 381 382 383 384 385 386 387 388 389 390 391 392 421 422 423 424 425 426 427 428 429 430 431 432 433 434 463 464 465 466 467 468 469 470 471 472 473 474 475 475	393 394 395 396 397 398 399 400 401 402 403 404 405 406 407 408 409 410 411 412 413 414 415 416 417 418 435 436 437 438 439 440 441 442 443 444 445 446 447 448 449 450 451 452 453 454 455 456 457 458 459 460	419 420 461 462 Penalties	EXTRAS	²⁹ 7 2 2 79 ³⁰ 4 2 30 80
	289 4 for 298 5 for 369 6 for 313 7 for 326 8 for	9 for 10 for	7/	31 7 2 23 5 81 32 4 2 24 5 82
	ANDARY (4) BLOOM (6) BLOOM (10)		SCORE 331	³³ 2 2 57 ⁸³
BOWLERS	ACTUAL OVERS BOWLED	00 00 04 05 0	No	34 (2 28) 84 35 9 2 28 8 85
C. CROOK NO. 14: 44:14:14:44	5 6 7 8 9 10 11 12 13 14 15 16 17 18 19 20 21 113 14 15 16 17 18 19 20 21 114 14 15 16 17 18 19 20 21	22 23 24 25 Over	1 1881	36 3 3 289 86 37 9 3 297 87
2 GYA 2 2-2-41	131 (148 HS) HS2 41 (41 - 1 11 - 1 4 - 144 - 14 - 14 - 14		0 1 32	38 3 4 1 3 0 3 88
R. GYA M 3 11 17	41 - 41 - 1 1 - 1 - 4 - 44 - 4 - 4 - 4 -	9	1 1 57	38 3 4 303 88 39 0 4 309 99 40 3 4 308 90
m. MALLIA L'414	3 WM ANS WA M	19	2 1034	41 1 5 3 12 91 42 7 6 3 8 92
4. J- FERGUSON 67 39 M 30 5. m. JAMES 8 18	11 11 11 11 11 11 11 11 11 11 11 11 11	7 7 7		43 6 3 93 44 1 6 3 94
5. m. JAMES 8 18				43 6 3 93 94 44 1 6 32 94 45 6 33 95 46 96
6.		1 2	0 0 18	46 96 97 97 97 97 97 97 97 97 97 97 97 97 97
DESSMAN 21-4 ANI GILLAIN.			21 01	48 98 99 99 99 99 99 99 99 99 99 99 99 99
R PAREKY GINGS		// 5	0 1 1 1 44	50 100
S. HEYES 367349		2	0 1 1 0 29	Total 45/331
7. IL PAREKM (1) 14 1 16 14 1 1 1 1 1 1 1 1 1 1 1 1 1 1		3		Innings Time
- 1/1/3/10			320	Time



-		 		- Marian		-		Carlo Carlos		منفسيسته		-	المدرينات			بمنحف				من مسروط				للبسب	i e e e e			950					
AATCH	Mucc		<u>-</u> -		₩ _	PA	2KU(U	Œ	DISK	act		: 		Pla	ved /	` 4t _	Mu	icc	NOA	mai	nio (a	ARK	` [Date -	20-	- ((-1	2.626	5	_'		OVER	TAL	.LY
lound _ 3	Gra																	- 1			*										erNo.,V M	Vicket 51	<u>s&R</u>
oss Won By											M	۷۷		* *			<u> </u>													2 2	#10/1	52 53	/*** *********************************
TIME Ag		BATSMEN	:		***************************************		*				RUNS								T		HOV	v ou	T		В	OWL	ER		TOTAL	42	0-18	1	,
12232 18207	·, I. NA	M NGO	Y6N'	10.00	1:1	0011	**:	;; ×	· >>											RA					<u>C</u> : .	Sur	CADH	100	L		0 - 30 0-38	56	
Ziva Bist	1 2. M.	RAHMAN	7 0, 0	1 (12	1214	+4°6	4.	2:1	: 1;	43	2:1;	1:11	. 2 2	. 1.	12.	114	·61	: 1. i	42:;	Rus	/	•			3UT	· FCF	a Di	.01	74	7 1 1	0 40 3 4/	57	
		BLOOM	\.		1.11	x >>	<u> </u>	٠.۷													·W				ESH	LAUR			3(17)	9 1	U- 44	59	- manningense a r
		JUKIC		:: 2:	4	2	:41	2 4	+171	411	131	11	>						•	Ru	N (างก		, ,		(.9,0 .			23	10 2	- 046)- 4 2	61	
	5. 5. 6	HANDAR	١.	1111	12.	241	1411	4111	11 14	624				· · · · · · · ·							+ 01	~			,				42.	112 2	X-M	62	
	6.5 ,	BHATIA		1142)															Cory	RX			7.	V£V	. पा	٤		8	14 S I	+-33 -56	64	ianatira in a second
		RETTINO		21122		1113	122	Lep	4)	>				J	ار م					Bow	led	. 4		ς	. <i></i>	ds e	<u> </u>		33	15 7 (-62 - 6 8	65 66	
	8. 2. 5	HARMA	, .									ر , ,	فنه		n,												-			17 71	- 73	67	Main decreases
	9: J.	CRAM -		1							_ ٢	∇^{0}	<u> </u>	(/	V			· · · · · · · · · · · · · · · · · · ·	. ,	N	<u>. O</u>		.,					1	.	19 7 2	-74	69	
	10. HARB	y PICKERI	1NC.											/														\exists	·	20 5 2 21 3 2	-90	70 71	
	11. 00 -	- GIBALD'I	ļ			```		-											ř	-								· ,		22 5 2	-100	72	
45/ 20 4	47 48 49 50 80 90 91 92	51 52 53/ 5 02 04 35 00	55 56 6 07 08	15 16 57 58	17 18 59 68 191 197	20 PM 20 PM 103 104	24 - 2 283 - 6	6 107	24 25 66 67	26 86	27 <u>-29</u>	71	30 31 72 73	32 3 7	3 - 84 5 - 76 -	440 40	36 30				1	i i	2		*** ****			2		²³ 3 2 ²⁴ 5 2	109	74	
128 129 126 12 170 171 170 11	2 102 103 1 <u>04</u>	135 186 187 496 177 178 179 18	3 139 146 	141 142 -	143 - 144	145 146 187 188	147-14 189-19	8 149 8 194	150 151 192 193	152 194	15/3 15 4 195 196	155 1 197 1	86 187 98 100	188 15 200 20	110 1160 1—202	109 12 109 14 200 20	2 196 14 205	1842 124 1842 164 206 20	5 <u>124</u> 5 166 7 298	125 12 167 10 289 21	E Leg							4		²⁵ 3 2	-110	75 76	
212 213 214 21 254 255 256 25	15 216 217 218 57 258 259 260	219 220 221 22 261 262 263 264	223 224	225 226 267 268	227 228 269 270	229 230 271 272	231 23 273 27	2 233 4 275	234 235 276 277	236 278	237 238 279 280	239 2 281 2	40 241 82 283	242 24 284 28	3 244 5 286	245 24 287 28	16 · 247 38 289	248 249 290 29	9 250 1 292	251 25 293 29	² Wid	les 1	12111	K+x	11 11	1111	13 3	21		²⁷ 3 3	-120	77	
338 339 340 34 380 381 382 38	99 300 301 302 41 342 343 344 83 384 385 386	303 304 305 306 345 346 347 348 387 388 389 390	307 308 3 349 350 3 391 392	309 310 3 351 352 3 393 394 3	311 312 353 354 395 396	313 314 355 356 397 398	315 31 357 35 399 40	6 317 : 8 359 :	318 319 360 361 402 403	320 3 362 3	321 322 363 364 405 406	323 3 365 3	24 325 66 367	326 32 368 369	7 328 9 370	329 33 371 37	30 331 72 373	332 330 374 375	3 334 5 376	335 33 377 37	6 No I	Balls	12					2	TOTAL EXTRAS	00	-122 -12 6	79	•
422 423 424 42 464 465 466 46	25 ,426 427 428 67 468 469 470	429 430 431 432 471 472 473 474	2 433 434 4 475 476	435 436 4 477 478	437 438 479 480	439 440 481 482	441 44 483 48	2 443 4 485	144 445 186 487	446 488	447 448 489 490	449 4	50 451 92 493	452 453 494 495	3 454 5 496	455 45 497 49	66 457 98 499	458 459 500 501	7 418 9 460 1 502	461 46 503 50	Pen	alties							6 29	30 4 3	3-125	80	
ket Fall 1 for Out NA		2 for 74	3 for			or 13	·		15			218		7 for			8 for			9 fc	or		10 f	or	٧.	T T	OTAL	1	(1	32 4 3	-133 -133	82	
		BLOOM BEHMAN (50		C (B)	JUKÎ BHM	DAKI	5.6	Bhal Bham	dari	BH	77.1N C NA)	AR I	-			-								,	s	CORE	=	6/221	33 7 4 34 & 4	-143	83 84	:
BOWLE	ERS	1 2 3	. 4	5	6 7	Я	0	10 A			VERS	BOV	VLÉC	16	17	18	19	20	21	22	23	24	25	Overs	Maider	Wides	No Balls	Wick	Runs	35 6	-152	85	
: HUD 6	6E2	··· 64		·2·.·°	·4 •12 22	2 6 14																		8	1	uj.			51	37 5 5	-158 -160	37	
		M 0-5 0	-14 0-1	0.20 G	-89 O	1 111	304.							$\overline{}$			f						\leftarrow			21.				38 4 5	161		
. STRAOL	неч	M 75.H 0	19 6-30	C 92 K	m 12	24 1-3	3774	2/	4	\overline{A}		4	4	4	4		4	4		4	4		4	9	2_			1	4-2	40 2 5	-17 5 -176	90	
LINGA	tppagne1	6-6 64 6	q M		0		1/		_		./				4	4	4	4					4	Ь	2			0	12	42 2 5	-180 -187	92	
2. JAMBU	UCHIAR	6-6 6-3 8 211-1-1-1-1-1-1-1-1-1-1-1-1-1-1-1-1-1-1			* 112°	2.5									A	/								フ	Ö	114		0	30	43 5 44 2 F	-196	93	***********
P. OBSHIN	MKH	2 10 12 10 10 10 10 10 10 10 10 10 10 10 10 10	נג וג.	1-2	.4.12		214	1:2.																9	0	i lay		1			-224		
144		-6-3 TS-8 0°	1-10	1-13/-	17 12	4/1-2	5 (43)	1-37				$\overline{}$	$\overline{}$	$\overline{}$	-	$\overline{}$	$\overline{+}$	\leftarrow	$\overline{}$			4	\mathcal{A}	٣				<u>'</u>	2/	47	[9	06	
***		1	21. (1)	21001	4	4			4	4	4	4	4	4	4	4	4	4	4	4	4	4	4			94				48		8	
. DEV TO	a -	0-10-70	7 0-23	33 1	41/	1/									<u> </u>								/	6	0	2/		(41	50		0G	
					$\int_{-\infty}^{\infty}$	1									\int								1							Total Overs	. 4	<u> </u>	
																		+			$\overline{}$			45	5			4	l [<u> </u>	
		D: W.	4/1		<u> </u>												<u> </u>						4	ر ا		<u></u>		<u>T</u>	-12	Inning Time			



	V FLEMINYTON COLTS Played At MVCC OF		OVER TALLY BowlerNo.,Wickets&Runs
Round 4 Grade CNTH	- Umpire(s) CRAHAM SLATER RASHID KHIA~ Scores	at Breaks	1 1 0-3 51 C
Toss Won By - MYCG.	Ist/2nd Innings of M C C		53 4 C - 8 53
TIME Age, BATSMEN	ACTUAL RUNS SCORED	HOW OUT BOWLER	TOTAL 5 1 0 - 18 54 55
1 M. GAOCI	2124142141641114651144X	Caught Aint	76 10-25 56 57
T UNIVIV	22 1111	Caught flint	602 8 3 0. 27 58
3 7 (11111111)	~2\frac{1}{2}	Caught Flint	10 3 1 - 55 60
4 S. BHATIA	nates	Caught Sirico	11 1 0-45 62 62
1 5. D. PHOLLIPS	[Bowled Dovle	1350-5263
6 S. SHARMA	14114i2 No	7007	14 30-64 64
7. D. Juric		·	16 L _E 0 - 75 66
8 N. MANTHAN	No.	1007	
1 9. H. PICKERING			19 7 0 - Q 1 69 20 6 0 - Q 1 70
\$ 10. P. 402 DIN 4			
11. M. BRITTON	ms/ ws/ +7 18 19 60 61 72 88 84 65 26 27 60 60 60 37 33 34 25 36 37 30 55		23 3 6 10 73
10 44 45 46 17 48 10 60 61 57 55 54 66 56 56 56 57 58 58 58 58 58 58 58 58 58 58 58 58 58	67 58 50 00 01 02 03 04 06 66 67 98 99 70 71 72 73 74 75 76 77 78 79 80 81 8	10 41 42 12 60 84 Byes 1111 3	24 60-121 74
127 128 129 130 131 192 193 134 195 196 197 138 129 140 199 179 179 179 179 172 172 172 173 175 176 177 178 179 180 181 182	_141 142 143 1 4 145 146 147 148 149 150 151 152 156 154 155 156 157 163 163 163 160 161 162 163 163 163 163 163 163 163 163 163 163	44 195 196 Leg Byes IN 3	25 7 128 75 26 5 1-138 76
244. 247 248 25 264 215 216 217 218 219 220 221 222 223 224 253 254 255 256 257 258 259 260 261 262 263 264 265 266 267 268 269 269 269 269 269 269 269 269 269 269	225 226 227 228 229 230 231 232 233 234 235 236 237 238 239 240 241 242 243 244 245 246 247 248 249 25 267 268 269 270 271 272 273 274 275 276 277 278 279 280 281 282 283 284 285 286 287 288 289 290 291 25	0 251 252 2 293 294 Wides 111/11/12	28 5 1 - 1/ 6 1/8
297 290 297 290 297 300 301 302 303 304 305 306 307 308 339 340 341 342 343 344 345 346 347 348 349 350 379 380 381 382 383 384 385 386 387 388 389 390 391 392	361 352 353 354 355 356 357 358 359 360 361 362 363 364 365 366 367 368 369 370 371 372 373 374 375 37 393 394 395 396 397 398 399 400 401 402 403 404 405 406 407 408 409 410 411 412 413 414 415 416 417 41	4 335 336 8 6 377 378 No Balls	TOTAL 296 / - 152 79 30 59 - 75\$ 80
421 422 423 424 425 426 427 428 429 430 431 432 433 434 463 464 465 466 467 468 469 470; 473 472 473 474 475 476	435 436 437 438 439 440 441 442 443 444 445 446 447 448 449 450 451 452 453 454 455 456 457 458 459 46 477 478 479 480 481 482 483 484 485 486 487 488 489 490 491 492 493 494 495 496 497 498 499 500 501 50	0 461 462 2 503 504 Penalties	30 5 9 - / 5 8 80 31 7 2 - 15 6 81
Wicket Fall 1 for 136 2 for 153 3 for Bat. Out Denny M. Caro	163 4 for 164 5 for 181 6 for 7 for 8 for	9 for 10 for TOTAL	5/ 325 2-15782
N.O.Bat/score GAYCI (3) BILAMPAKI 6 B		SCORE	214 3372-15883
BOWLERS 1 2 3 4	ACTUAL OVERS BOWLED 5 6 7 8 9 10 11 12 13 14 15 16 17 18 19 20 21	22 23 24 25 Overs Maiden Wides Balls Wick	35 3-64 85
210 00 400 002	Men 2 so	9310	1 6 1 5 1 137 1 1 1 1 1 1 1 1 1 1 1 1 1 1 1 1 1
2 - 0 - 0 - 0 - 0 - 0 - 0 - 0 - 0 - 0 -		13, 11	Tr 4 760
		3 0 0	40 1 4-172 90
3 P. Suherland 6-1 0-1 0-1		5 0 0	34 41 4 4-17291 42 k 4-188 92
4 3P Doyle 6 8	21 1 411 2 1 411 2 1 4 1 1 2 1 4 1 1 2 1 4 1 1 2 1 1 1 1	6011	31 43 5 5-18 2 93
5 J. FILMT		90"3	45 3.01/ 05
P. Shakespear 12 14 14		4 0 0	1 2 47 97
7. M. SICICO 111 001 166 111	010 010 00 1 10 X 0 1 1 1 1 1 1 1 1 1 1	901	34 49 99 50 100
8.			Total 45
9.		45 3 5	77 48 98 98 79 99 70 70 70 70 70 70 70 70 70 70 70 70 70

MATCH MICC	v Flemington Colts Played At Ormono	PARK Date 6/12/2020	OVER TALLY
Round A Grade C. NORTH	Umpire(s) Scores at	t Breaks	BowlerNo.,Wickets&Runs
Toss Won By _ MODNES VALLEY	(Ist) 2nd Innings of _ Flexing ton _ ColTS		2 2 0 · 2 52 3 1 0 - 2 53
TIME Age, BATSMEN	ACTUAL RUNS SCORED	HOW OUT BOWLER	TOTAL 5 54
1. S. Wojniak	24 >>	16w. S.Shama	2 620-19 56
2 P. Sutherland.	212441124440112111214>>	coughs & S. Bharden	7 1 1-27 57
3. P. Doyle	212441124440112111214>>	caught & S. Bhandari	38 82 -36 58
D. Thakur	212111)	bauled S. Bhanderi	12 11 1-47 61
5. J. Pl, -+	(21)) 300 E	bowled Bhatha	12 3 1-51 62
6. N. Sirks	(11)	I'm out of	3 14 3 1-76 64
7. P. Shakespera	114111124111161	retired	15 5 1-77 ⁶⁵
wollott. A.8	(14)	bowled Bhutia	1752-81 67
9. B. Ho Now) a	bound Bhitia Cyngrit Pickening	18 3 2~37 68
10. D. Bampton	1112112)	bouled " Pickens	20 3 2-92 70 21 5 2-98 71
11. B. Chiam		not out	O 22 3 2-102 72
44 44 46 48 47 ,88 ,85 50 50 50 50 50 50 50 50 50 50 50 50 50	15 16 17 18 18 28 21 27 28 21 25 26 27 28 29 29 38 31 32 38 31 32 38 37 38 37 38 37 38 37 38 38 38 38 38 38 38 38 38 38 38 38 38	## Byes \$ 5 6	142 23 5 2 - 167 73 74 74 74
189 170 171 172 173 174 175 176 177 178 179 180 181 182	141 142 166 167 168 147 148 146 150 151 152 168 164 165 166 166 167 168 187 188 189 190 191 192 193 194 195 196 197 198 199 200 201 202 203 204 205 206 207 208 2	167 168 Leg Byes 1	25 5 3 -10 3 75
211 212 213 214 215 216 217 218 219 220 221 222 223 224 255 256 257 258 259 260 261 262 263 264 265 266 267 268 269 260 261 262 263 264 265 266 267 268 269 269 269 269 269 269 269 269 269 269	225 226 227 228 229 230 231 232 233 234 235 236 237 238 239 240 241 242 243 244 245 246 247 248 249 250 2 267 268 269 270 271 272 273) 274 275 276 277 278 279 280 281 282 283 284 285 286 287 288 289 290 291 292 3	251 252 293 294 Wides Wides	294-112 17
337 338 339 340 341 342 343 344 345 346 347 348 349 350 379 380 381 382 383 384 385 386 387 388 389 390 391 392	361 352 353 354 355 356 357 358 359 360 361 362 363 364 365 366 367 368 369 370 371 372 373 374 375 376 373 383 394 395 396 397 398 399 390 400 401 402 403 404 405 406 407 408 409 400 401 402 403 404 405 408 407 408 409 409 409 409 409 409 409 409 409 409	335 336 377 378 No Balls	TOTAL 29 5 - 17 79
421 422 423 424 425 426 427 428 429 430 431 432 433 434 463 464 465 466 467 468 469 470 471 472 473 474 475 476	435 436 437 438 439 440 441 442 443 445 446 447 448 449 450 451 452 453 454 455 456 457 458 459 600 4 477 478 479 480 481 482 483 484 485 486 487 488 489 490 491 492 493 494 495 496 497 498 499 500 501 502 £	419 420 461 462 503 504 Penalties	12 35 6' - 117 80 31 V/ 81
	107 4 for 108 5 for 114 6 for 116 7 for 130 8 for 131 Poyle (39) P. Thaley (12) J. Plin (4) V. C. Y. Leo A. Hollan R. 11-110 d	9 for 10 for \\ \(\sqrt{5} \sqrt{9} \)	329 6-123 82
	Poyle (39) P. Thaker (12) J. Plin (4) N. S. r ho A. Hollow B. Hollow Thaker (4) J. Plint (0) D. Sirke (2) P. Shuhaquada) P. Shuhaquada) Shuhaquada Shuhaquada		15 9 336 6-129 83 349 7-13084
BOWLERS	ACTUAL OVERS BOWLED	22 23 24 25 Overs Maiden Wides Balls Wick	356 8-131 85
S. SHARMA (1) (1) (2) (2) (2) (2) (3) (4) (4) (4) (4) (4) (4) (4) (4) (4) (4		(2 10	
2. M Q 0:		, , , , , , , , , , , , , , , , , , , ,	19 37 6 8-137 87 38-1 8-137 88
3. 0 6 9 9 9 9 9 9 9 9 9 9 9 9 9 9 9 9 9 9		40000	20 396 8-140 89 409 8-142 90
Di JURIC MA DE MONO	3 . 3 0 - 3 0 - 3 0 - 5 0 - 5	9 1 50,00	3) 416 8-15Z 91 42 9 8-157 92
		100000	12/
5. S. BHANDAR; 11.11x1-2. 2.2.	1110 2:x	9 2 0 0 3	45 95
6. H. Picurring	111. 2.x		97
7. 3. 30.000		5.3 0 2	49 99 50 100
8 M. GAOCÍ			
9. BHATIA IN	100, 100, 120, 120, 120, 120, 120, 120,	812	
Town Your Your Your			<u> </u>
		42.3 6 2 - 8	149

MATCH Moone Valley	v - Power house Played At Ormano	PARK Date 13/11/2020	OVER TALLY
Round _ 2 Grade C 7VOY M Un	mpire(s) Rashid - Khan KHALIO HASAN Scores	at Breaks	MowlerNo., Wickets&Run
Toss Won By LOURY HOWSE	Ist/2nd Innings of POWER HOUSE		2 1 1 9 52 53
TIME Age, BATSMEN	ACTUAL RUNS SCORED	HOW OUT BOWLER	TOTAL 42-13 54
Justar Singh 41		caught Mi Britton	5 62 -22 56
3 7 19 19119	211911211 >> Keeper	0 :-	20 8 2 - 41 58
	1949487 Caught Lawah	11 JISINGH & Bhandari	3333 96 - 47 59
Maninder Singh 5 TALVINDER Singh	111111414821141111111111111111111111111	RAHMAN . S. Sharma	4-54
5. TALVINDER Singh 6. Baldinder Kang 2218			. 98 116 - 50 61 0 124 216 62
	>2	Caught D. Jukic	8 144-62 64
8 Gospocet Singh IIII		Bowled D. Dokic	0 15 - 65 65
9. ON KAR SINGH YIYI		BAITTON D. DUKIC	176 4-68 67
10. DATINDER SMAH #146		Boul Co	4 196 -73 69
	>7	BOWLED SIBHATIA	216-1371
		BOWED S'BUATIA	$\frac{ ^{22}5 - 75 ^{72}}{ ^{23}6 - 78 ^{73}}$
86 87 88 89 90 91 92 93 94 95 98 97 98 99 100 128 129 130 131 132 128 124 126 136 137 138 126 140 141 142	17 18 10 20 31 02 20 20 25 26 27 20 20 31 02 38 34 35 36 37 38 30 40 40 40 40 40 40 40 40 40 40 40 40 40	83 - 84 Byes 9911	- XO
171 172 173 174 175 176 177 178 179 180 181 182 183 184 179 180 181 182 183 184 184 185 185 185 185 185 185 185 185 185 185	185 186 187 188 189 190 191 192 193 194 195 196 197 198 190 201 201 202 203 204 206 207 208 227 228 229 230 231 232 233 234 235 236 237 238 239 240 241 242 243 244 245 246 247 248 249 250	209 240- 251 252 Wides	26 5 6 5 7 76
296 297 298 299 300 301 302 303 304 305 306 307 308 309 310 338 339 340 341 342 343 344 345 346 347 348 349 350 351 352	269 270 271 272 273 274 275 276 277 278 279 280 281 282 283 284 285 286 287 288 289 290 291 292 311 312 313 314 315 316 317 318 319 320 321 322 323 324 325 326 327 328 329 330 331 332 333 334 353 354 355 356 357 358 359 360 381 362 363 364 365 365 365 367 368 369 360 381 362 363 364 365 365 367 368 369 360 381 362 363 364 365 367 368 367 368 369 360 361 362 363 364 365 367 368 367 368 369 360 361 362 363 364 365 367 368 369 360 361 362 363 364 365 367 368 367 368 369 369 369 369 369 369 369 369 369 369	335 336	27 3 6 - 9 77
380 381 382 383 384 385 386 387 388 389 390 391 392 393 394 422 423 424 425 426 427 428 429 430 431 432 433 434 435 436 464 465 466 467 468 469 470 471 472 473 474 475 476 477 478	395 396 397 398 399 400 401 402 403 404 405 406 407 408 409 410 411 412 413 414 415 416 417 418 437 438 439 440 441 442 443 444 445 446 447 448 449 450 451 452 453 454 455 456 457 458 459 460	377 378 No Balls 419 420	TOTAL 29 3 - 9 6 79 EXTRAS 30 6 - 10 6 80
sket Fall 1 for 5 2 for 59 3 for 68.	4 for 68 5 for \$7 6 for \$1 7 for \$90 499 500 501 502	9 for 3 \ (10 for 3 \ <	25 30 5 - 96 80 313 - 105 81
Out hyparsinghs Kumar V, 20 Ku	word T. Singh B. Kang Has Pal Sing havinded	9 for 216 10 for 218 TOTAL SCORE	218 333-108 83
BOWLERS 1 2 3 4 5	ACTUAL OVERS BOWLED		
S. SHARMA STATISTICS X.	6 7 8 9 10 11 12 13 14 15 16 17 18 19 20 21	22 23 24 25 Overs Maiden Wides Balls Wick	C. Runs 36 5 7-135386
M P 1 2 1 1 1 1 1 1 1 1 1 1 1 1 1 1 1 1 1	28000	7 1 1111	44 374 -135 87 385 -143 88
M. BRITTON 400 100 100 100 100 100 100 100 100 100		5 7 - 1	35 394 - 150 89
S. BHATIA CHIT DIE LISTE		1 6. 6. 0 1	29 414 -167 91
S. BHANDARI OF THE STATE OF THE		q !! "	3 43 2 197 93
D. Julic 11 3 1 5 5 1	- 4 - 4 - 4 - 4 - 4 - 4 - 4 - 4 - 4 - 4	9 1 1111 111	44 1 - 714 94
	3 33 39	3	190
in dening 10 0 30 15	18 18 3 30	9 2 - "	2,5 47 97 98 98 98 98 PRINTED
			49 99 50 100 100 100 100 100 100 100 100 100
			Total 45
		45 6 10	204 Innings Time

#X47441144	Grade C. NonTH	I Immira/a	Hods*	and the second second	4 170 1		BowlerNo., Wicket
Trum MAZ PM		Umpire(s)		Scores a	t Breaks		2 2 1~11 52
	BADEN HOUSE	(Isfy2nd I	nnings of _m@nee_VALL	9X			3 1 - / 8 53
TIME Age, In Out if U.19	BATSMEN	Ika ti Likibi D	ACTUAL RUNS SCORED		HOW OUT	BOWLER	TOTAL 5 1 - 26 55 55
	D. LAWSON	424 14412	X 13.3		LBW	GURPREET SIMAN	22 6 2 1-33 56
	M. GNUC)	42 >>			BOULED	ONKAR SINGH	6 822-4258
	M. ROHMAN		Joseph M. Jan.		Caught	JO THAR SINGH	10 102 2-48 60
	5. BHANDART	121214/141112)			Caught		22 13 2-51 61
	5. I. DENNY	44464414111411	141111241 >>		CAUGHT BEHINS)	GURPREET SINGH	
(S. SHARMA	>>			caught	144 -	0 144364 64
7	J. SINAH	44211			Coupy		1533-82 65 12 1643-82 66
9 8		>> '			CAUGHT		0 175 3 - 88 67
89	D. Junic	1141141111211111			NOT		184 3-92 68 1953-95 69
	O. M. BRITTON,	11411177			BONKS		204 3-47 70
1	1. A - SKIOTIS.	77	•		Bowle D.		22 7 3 - 109 72
1 1 1 1 1 1 1 1 1 1 1 1 1 1 1 1 1 1 1	0 7 8 9 10 11 12 13 8 8 8 8 8 55	14 15 16 17 18 19 20 21 56 57 50 50 50 50 50	22 28 24 25 26 27 28 29 30 85 C	32 33 - 34 28 28 28 28 28	Byes H4		23 1 3-111 73
1 27 178 129 130 181 , 13	0 01 02 08 07 05 Val 08 Val 128 Val 12	18 00 100 101 102 103 104 105 10 141 142 143 145 146 147	196 197 196 199 110 111 142 143 114 118 1 148 148 150 151 182 153 154 155 156 157 1	16 117 118 119 120 121 122 120 124 158 156 160 161 162 163 164 165 166	196 Leg Byes 111	8	24 5 3-15 74 25 73-15 75
211 212 213 214 215 21	4 175 176 177 178 179 180 181 19 6 217 218 219 220 221 222 223 22	12 193 194 195 186 187 188 189 1 24 225 226 227 228 229 230 231	196 197 192 193 194 196 198 197 198 199 2 232 233 234 235 236 237 238 239 240 241 2	00 201 202 203 204 205 206 207 208 42 243 244 245 246 247 248 249 250.	251 252 2 1 1 1 1 1 1 1 1 1 1 1 1 1 1 1	All 1	26 5 S-115 76
253 254 255 256 257 256 295 296 297 298 299 30	8 259 260 261 262 263 264 265 26 0 301 302 303 304 305 306 307 30	36 267 268 269 270 271 272 273 38 309 310 311 312 313 314 315	274 275 276 277 278 279 280 281 282 283 2 316 317 318 319 320 321 322 323 324 325 3	84 285 286 287 288 289 290 291 292 26 327 328 329 330 331 332 333 334	293 294 335 336	15	27 7 S-124 77 TOTAL 28 5 5-139 78
379 380 381 382 383 384 421 422 423 424 425 42	2 345 346 387 388 389 390 391 39 6 427 428 429 430 431 432 433 43	32 393 394 395 396 397 398 399 34 435 436 437 438 439 440 444	300 360 361 362 363 364 365 366 367 31 400 401 402 403 404 405 406 407 408 409 4 442 443 444 445 446 447 449 440 450 450 450	68 369 370 371 372 373 374 375 376 10 411 412 413 414 415 416 417 418	377 378 No Balls	· · E	EXTRAS 29 75 135 79
463 464 465 466 467 468 Wicket Fall 1 for 11	8 469 470 471 472 473 474 475 47	76 477 478 479 480 481 482 483	484 485 486 487 488 489 490 491 492 493 4	94 495 496 497 498 499 500 501 502	461 462 503 504 Penalties		25 30 5 5-137 80 31 2 5-139 81
Bat. Out GO	2 for 33 3 fo	AUSON BUANDARI	5 for 115 6 for 144 SING	7 for 152 00 8 for 152 HEHATIA	9 for 186 10 for Bertien SK	IOTAL IC	32 46 -144 82
N.O.Bat/score LawSor	n L Lawson 11 Bl	IANDAL, 4 DERNY	12 Denny 42 BGWAY	JUKIC (1) JUKIC (1) JURIC (21) JO	JKIC.	196 34 48-154 84
BOWLERS	1 2 3 4	5 6 7 8 9	ACTUAL OVERS BOWLED 10 11 12 13 14 15	16 17 18 19 20 21	22 23 24 25 Ove	ers Maiden Wides Balls Wick.	Runs 35 7 160 85 . ·
	GH 1. 2. 1. 2. 1. 1. 1. 1. 1. 1. 1. 1. 1. 1. 1. 1. 1.	211	Pn	W R		7 0 "" 1	3/ 377 17/ 87
JUJHAR SIN	1/6/2/12/11	/ / ~ /	<u> </u>	611/ 1/ 1/ 1/ 1		1 7 1 1	° 1 1 \$ 2 °°
JUJHAR SIN	GH (121, 41, 11)	000 W. 241 X60 IN		?		4 1 3	39 7 180 89
JUSHAR SIN	1614 421.4. 1.11 11 11 11 11 11 11 11 11 11 11 11	· M . 2 20 11/10		WO WO	8	4 1 " 3	36 40 1 182 89 1 1 184 90
JUSHAR SIN 20NKAR SIN 3.KOLDEEP KU	MAR 20 04 14 17 17 17 19 19 19 19 19 19 19 19 19 19 19 19 19	000 W. 24 1613110		7005	3		3 41 4 186 91
JOJHAR SIN 20NKAR SIN 3. KOLDEEP KI 4. GURPREET SI	MAR 20 0 14 17 12 12 14 14 14 14 14 14 14 14 14 14 14 14 14	WA . W		70056		0 0	28 41 4 186 91
1JUJHAR SIN 2ONKAR SIN 3. KOLDEEP KU 4. GURPREET SI 5. BALJINDER	1 2 3 4 6 H 2 3	W. W. XX 00101000		7005	3	5 0 0	28 41 4 186 91 422 192 92 434 192 93 442 94 45 95
5. BALJINDER	KANG 1.4 1.1.	Wind Was a state of the state o		70056	3	0 0	28 41 4 186 91
5. BALJ I NDER 6. HANINDER SI	KANG 1 1 1 1 1 1 1 1 1 1 1 1 1 1 1 1 1 1 1	1 1 1 1 1 1 1 1 1 1 1 1 1 1 1 1 1 1 1		70056	3	5 0 0	28 41 4 186 91 422 192 92 434 192 93 442 94 45 95
5. BALJ I NDER 6. HANINDER SI	KANG 1 1 1 1 1 1 1 1 1 1 1 1 1 1 1 1 1 1 1	1 1 1 1 1 1 1 1 1 1 1 1 1 1 1 1 1 1 1		70056	7	0 0 0 1 2 4	28 41 4 186 91 42 2 192 92 18 44 2 94 45 95 28 46 96 47 97 48 98
5. BALJ I NDER 6. HANINDER SI	KANG 1.4 1.1.	1 1 1 1 1 1 1 1 1 1 1 1 1 1 1 1 1 1 1		70056	3	0 0 0 0 1 2 1 4	28 41 4 186 91 422 192 92 18 43 4 192 93 44 2 94 28 46 96 47 97
5. BALJ I NDER 6. HANINDER SI	KANG 1 1 1 1 1 1 1 1 1 1 1 1 1 1 1 1 1 1 1	1 1 1 1 1 1 1 1 1 1 1 1 1 1 1 1 1 1 1		70056	7	0 0 0 1 2 4	28 41 4 186 91 42 2 192 92 43 4 192 93 44 2 94 45 95 28 46 96 47 97 48 98

MATCH MONKE VALLEY RPRCC Played At Round 6 Grade C. NORTH Umpire(s) GREG ROLLO VIKAS VIKAS VIKAS			vate 20 / 12 / 20)	OVER TALLY BowlerNo.,Wickets&Runs
97 had — wa-	Scores	at Breaks			1 1 0-4 51
TIME Are DATELLEY	<u>-</u>				² 2 1 - 7 ⁵² 3 1 1 - 13 ⁵³
12:30 ACTUAL RUNS SCORED		HOW OUT	BOWLER	TOTAL	4 2 1-17 54
		LBW 4	1 J. Robertson	14(19) 6 L 2-23 56
3. S. BHANDARS :::4:::1>>		Leci	J. Robertson	0(1	7 1 7 - 20 57
		Boulved	Lillywhile	5(15)	9 1 3 -20 59
5. D. Jukic 1114142116642421261>>		Caught	Hobertson	15	-10 3 3 -2g ⁶⁰ 11 1 3 -33 ⁶¹
6. M. Nicholas 12112/11/11/192141141)	· · · · · · · · · · · · · · · · · · ·	Bowled	Thoney	58	1224-4162
7. S. Sharma 246 >>		LBW	Lillywhite	33	13 1 C/- Y/ 63 14 2 Y - W/ 64
8. S. Bharia 1157		caughi	honer	12	16 2 U-U 3 66 CI-U 2 66
8. S. Bhatia 117>>		LBW	Lillywhite	3	17 S U-(17 67 18 7 C 1 - 1/4 68
10. D. Cibaldi	NOT	057	, , , ,	4	17 5 4 - 47 67 18 - 49 68 19 5 4 - 49 69
11 MTCH BRITTON	NOT	007	1	7	20 3 4-51 70
HALTY PICKERING 1 2 3 4 45 46 47 49 40 50 11 12 13 14 15 46 17 18 19 20 27 20 20 20 20 20 20 20 20 20 20 20 20 20			£*	-	21 5 4-5 5 71 22 3 4 - 5 5 72
45 46 47 48 49 49 50 51 52 53 54 56 56 57 58 67 60 61 52 58 58 59 50 61 56 56 70 71 72 73 74 75 76 77 78 67 74 128 120 130 131 132 133 134 136 137 138 139 130 131 132 133 134 136 137 138 139 130 131 132 133 134 136 137 138 139 140 141 141 141 141 141 141 141 141 141	79 80 81 82 124 125 127 42	83 84 Byes	1		²³ 5 459 ⁷³ ²⁴ 3 4-62 ⁷⁴
169 170 171 172 173 174 175 176 177 178 179 180 181 182 183 184 185 186 187 188 189 190 191 192 193 194 195 196 197 198 199 200 201 202 203 204 215 216 217 218 219 220 221 222 223 224 225 226 227 228 229 230 231 232 233 234 235 236 237 238 239 231 232 234 235 236 237 238 239 231 232 233 234 235 236 237 238 239 231 232 233 234 235 236 237 238 239 231 232 233 234 235 236 237 238 239 231 232 233 234 235 236 237 238 239 231 232 233 234 235 236 237 238 239 231 232 233 234 235 236 237 238 239 231 232 233 234 235 236 237 238 239 231 232 233 234 235 236 237 238 239 231 232 233 234 235 236 237 238 239 231 232 235 236 237 238 239 231 232 238 238 238 238 238 238 238 238 238		167 168 209 210 Leg Byes			²⁵ 5 11-62 ⁷⁵
253 254 255 256 257 258 259 260 261 262 263 264 265 266 267 268 269 270 271 272 273 274 275 276 277 278 279 280 281 282 283 284 285 286 287 288 289 280 301 301 302 303 304 305 306 307 308 309 310 311 312 313 314 315 316 317 318 319 300 301 301 302 303 304 305 306 307 308 309 310 311 312 313 314 315 316 317 318 319 300 301 301 302 303 304 305 306 307 308 309 310 311 312 313 314 315 316 317 318 319 300 301 301 302 303 304 305 306 307 308 309 310 311 312 313 314 315 316 317 318 319 300 301 301 302 303 304 305 306 307 308 309 310 311 312 313 314 315 316 317 318 319 300 301 301 302 303 304 305 306 307 308 309 310 311 312 313 314 315 316 317 318 319 300 301 301 301 301 301 301 301 301 301	247 248 249 250 289 290 291 292	251 252 293 294 Wides 3	2		26 3 4-63 76 27 5 4-64 77
379 380 381 382 383 384 385 386 387 388 389 390 391 392 393 394 395 396 397 398 399 400 401 402 403 404 405 406 407 408 409 401 411 412 413 414 415	331 332 333 334 373 374 375 376	335 336 377 378 No Balls	3	TOTAL	28 3 4-64 78
463 464 465 466 467 468 469 470 471 472 473 474 475 476 477 478 479 480 481 482 483 484 485 486 487 488 489 490 491 492 493 494 495 496 497 498 498 498 498 498 498 498 498 498 498	15 416 417 418 57 458 459 460 99 500 501 502	419 420 461 462 503 504 Penalties	-	EXTRAS	29 5 M - GU 79 30 3 V - G7 80
5 for 103 6 for 173 7 for 131 6	for 147	9 for 10 for			31 5 U_ \$2 81
Bhandy (5) rehman binhic Nicholas Nicholas Nicholas	Wicholas Vettina		TOTAL SCORE	151	33 4 4-83 82 33 4 4-85 83
		22 23 24 25 0	No No	دد	34 6 4 - 92 84 15 4 4 - 102 85 16 6 4 - 102 86
M-Lilly White 1004 1/2 1/2 1/2 1/2 1/2 1/2 1/2 1/2 1/2 1/2	20 21	22 23 24 25 0	rers Maiden Wides Balls Wid	C Runs 3	36 6 U - 182 86
J-Robertson 200 100 100 100 100 100 100 100 100 100	+++		' ' ' ' ' ' ' ' ' ' ' ' ' ' ' ' ' ' ' '		7 4 4-53 87 8 6 5/105 88 9 4 5/116 89
1.3 1.0 2/16 3/3 3/4 3/16 3/3 3/4 3/16 3/3 3/4 3/16 3/3 3/4 3/4 3/4 3/4 3/4 3/4 3/4 3/4 3/4	1/1/1		1 0 3	33	9 4 5 1 6 89
M. Lilly White 12 3 4 5 6 7 8 9 10 11 12 13 14 15 16 17 18 19 1 A Della posta 20 10 11 12 13 14 15 16 17 18 19 B. Grant 12 10 10 11 12 13 14 15 16 17 18 19 When I Was a second a se			14000	4	6 5 /121 ⁹⁰ 14 6/121 ⁹¹
B. Grant 0/2 0/10 0/11 0/12 0/18				1 V 42	4 6/12) 92 (
100 000 000 000 000 000 000 000 000 000	+			25 4	2.7/139 93 2.7/147 94 1.7/15[95
Honey 421 000 100 100 100 100 100 100 100 100 1		9	3000	31 46	7/15[95 96
110/12 5/7 5/7 1/9 MIN	1//.		1 2	/4 47 48	97
			1 1 1	49	99
				50	100
				Ţ	otal 45
		45	7 8	150 In	nnings ime

~

٠,

MATCH MODERS YALLEY V ROYAL PARK REAS Played At ORMOND PARK Date 20/12/2020 **OVER TALLY** BowlerNo..Wickets&Runs Round 6 Grade C North Umpire(s) Scores at Breaks 10/3 2016 Toss Won By moonee VALLEY Ist/2nd Innings of ROYAL PARK ROOS 1019 20/11 BOWLER HOW OUT **ACTUAL RUNS SCORED** BATSMEN HME Age, Out if U.19 10/11 21114111282114434444 3) D. TOOMES DJUKIC 20/14 RAHMAN 10/14 2 A. DELLAPOSTA 2121124411) 4 BHATIA D. JUKIC 20115 10/16 OUT 3. O. JAPORE RUN -2029 12124416141444 621 >> LB W RETTING 4 S. HONEY DJUKIC 10/30 12 3 0 / 3 j 13 j 0 / 3 q 5. T. GERADI STUMPED & BHATIA 44121484111416 6. CH, HMER 14 30/42 15 5 1 / 45 NOT OUT W MEMAHON NOT OUT 16 3 1 /53 17 5 1 / 5 3 8. K. PRICE 31/67 5 2/68 B. GRANT 4 2/68 D. CAMPBELL 5 3/71 43/74 M. LILYWHITE 54/76 4 4/80 25 5 4 1 **9 0** 26 4 4 1 9 5 34/101 28 4 4/103 7 29 5 4/109 7 30 **9** 4/109 8 111/ 338 339 340 341 342 343 344 345 346 347 348 349 350 351 352 353 354 355 356 357 358 359 360 361 362 363 364 365 366 367 368 369 370 371 372 373 374 375 376 377 378 EXTRAS 379 380 381 382 383 384 385 386 387 388 389 390 391 392 393 394 395 396 397 398 399 400 401 402 403 404 15 4/118 12 8 41126 3 for 70 **TOTAL** \$ 4/13G Bat. Out M. DELLADOSTA D. TOOMES S. HONEY O. JAPOLE T. SECHOLI SCORE 2 41139 N.O.Bat/score O. TOOMES (Z4) O. JAPORE (O) O. JAPORE (6) T. GERADI (6) UMER (27) 65/146 85 **ACTUAL OVERS BOWLED BOWLERS** Overs 10 11 12 13 14 15 °25/151 S. SHARMA 5 0 22 M. BRITTON σ 25 D. GIBALDI 11x 013 017 0112 0114 013 017 0112 0114 011x 013 017 0115 0114 011x 014 014 011x 14 0 S. BHANDARÎ 37 D. Jukic 3 60 10 116 S. BHATIA 0 16 O 0.2 H. Pickering M 019 8/11 0/16 Total Overs 0 36.2 D. PHILLIPS 4 Innings Time

MATCH MOONES VALLEY V MOIGOS Played At ORMOND PARK. Date 10/61/202) Round _ 7 _ _ Grade O NonTil _ Umpire(s) DAV6 ROCKISSA ______ Scores at Breaks _____ 2 0/12 Toss Won By moonee VALLY [5]/2nd Innings of INDIGS 4 2 1/30 BATSMEN **ACTUAL RUNS SCORED** HOW OUT BOWLER TOTAL 1 1/35 *141141)) CAUGHT SAYAR V. Vartale 6 3 2139 SHARMA 4446)) 1 2/39 V. Bhutani CAUGHT BEHIND PETE BANNISTER 8 3 2/46 1244124424 >> P. REDDY 12/57 WARD C AUGINT BEHIND 103 2/57 4414 >> S.BILLA ~ MITCH 13 JUKIC 12/62 2 3 2/62 K. PATNAKAR. C&B' WARD OO 14 3 2/67 15 4 2/11 16 3 2 87 17 43 187 18 4 187 19 4 5 189 R. BHUTANI C WARD JUKIC 422>> C. MANI ((JUKIC) WARD 211>> A. AHMAD C MAKS ZAC 11111211>> L. VIRK C SHAMA BANNISTER K. GARAPALI CAUGHT BEHIND OD TUKIC 07 226 67101 T. SINGH 23471106 246 71108 4 25 4 M 26 6 71108 02 1113112 12 11 11 111 211 212 213 214 215 216 217 218 219 220 221 222 223 224 225 226 227 228 229 230 231 232 233 234 235 236 237 238 239 240 241 242 243 244 245 246 247 248 249 250 251 252 27 4 7 111 253 254 255 256 257 258 259 260 261 262 263 264 265 266 267 268 269 270 271 272 273 274 275 276 277 278 279 280 281 282 283 284 285 286 287 288 289 290 291 292 293 294 295 296 297 298 299 300 301 302 303 304 305 306 307 308 309 310 311 312 313 314 315 316 317 318 319 320 321 322 323 324 325 326 327 328 329 330 331 332 333 334 335 336 28 6 7 112 78 29 7 5 1112 80 30 6 9 1 112 80 31 7 9 115 81 TOTAL EXTRAS 379 380 381 382 383 384 385 386 387 388 389 390 391 392 393 394 395 396 397 398 399 400 401 402 403 404 405 406 407 408 409 410 411 412 413 414 415 416 417 418 419 420 421 422 423 424 425 426 427 428 429 430 431 432 433 434 435 436 437 438 439 440 441 442 443 444 445 446 447 448 449 450 451 452 453 454 455 456 457 458 459 460 461 462 463 464 465 466 467 468 469 470 471 472 473 474 475 476 477 478 479 480 481 482 483 484 485 486 487 488 489 490 491 492 493 494 495 496 497 498 499 500 501 502 503 504 2 for 35 3 for 87 4 for 87 5 for 89 6 for 101 7 for 103 8 for 112 9 for 112 10 for 134 VARTAK P. REDDY S. BILLA PATNAKAR R. BHUTANI C. MANI IA. AHMAD KARTHIK L. VIRK 32 6 6 82 33 7 9 1 1 5 83 34 6 9 1 1 1 8 84 TOTAL Bat. Out BHUTANI LUIRK SCORE NO.Bat/score VALTAK (1) REDDY (1) S. BILLA PATNAKAR R. SMUTANI C. MANI L. VIRK L. VIRK L. VIRK 1 2 3 4 5 6 7 8 9 10 11 12 13 14 15 16 17 18 19 20 21 22 23 24 25 791120 **BOWLERS** Maiden Wides Balls Wick. Overs P. BANNISTER 6.4 385 9112€ 88 39 **7** 9 1 30 89 40 **5** 7 1 131 90 S. BHATIA S. SHARMA IA IN M M 1/13 MASSON S. WARD IN SILE TO THE STATE OF THE ST 15 11 10/13 Y 29 8 20 10 M. BRITTON Total 40.4 Innings Time 40.4 10 127

Round 7 Grad		* . *	. ~ 0	20000	$\sim \sim$	- Play		^	2 mg #						BowlerNo., Wick
AA. / /								_ Scores	at Breaks _		:				2 2 52
Toss Won By MV			Ist/2nd I	nnings of _	MUCE	shake state water water some suren		and when			· Wat toki when them .				3 i 1 2 53
TIME Age, E	BATSMEN				L RUNS SC	ORED	BACIE dischael inn den Offenseler van der en de ride iste.	The second secon	HOW	OUT		BOWLE	R	TOTAL	4 2 114 54 5 1 WM 55
1. < R	MANDART	//		1.0		A -	3.4	A. A. TORON (CONTROL CONTROL C	CAUG	HT		VIMK		0	6 2 2116 56
	RAHMAN	112224	44441	11411/11	(12)11/11	F112862	441	N ₁	7 007		·:	<u> </u>		78 *	1 M 5
3. <	RATIMIAN	11		* * * * * * * * * * * * * * * * * * * *					C4B			VIRIK			8 2 32 58 9 1 M 59
	BHATIA	411214						***						0	10 8 2 38 60
	MICHOLAS							maner of the set all their transport and the set of the	LBW			KU MAR	۷	13	11 2 4 61
3 5.	WARD	211211	4114	<u> </u>				T6 N	OUT	:				187	12 8 2 46 62 13 1 2 49 63
6. Den.	1 Jukie			*											14 3 M 64
7 1994	BANNISTER	-		, .										,	15 4 2 5 65 66 5 2 5 3 66
l Q	a hording										-				1 4 2 54 6
		ļ,,											, ,	×	18 5 2/57 68 19 42/60 69
	DY SHARMA						· · · · · · · · · · · · · · · · · · ·				T S	++++			20 5 2 61 70
	MILSSON											·			42/65
1 mil	CH BRITTON	4 15 16 17	9-10-00	7) 7: oc	20 27 20 20	30 21 22	La lad to	- R		- 12 :			.	-M	23 6 2 7 7 73
13 44 45 46 47 W M 50	10 11 12 16 14 10 10 10 12 16 16 10 10 10 10 10 10 10 10 10 10 10 10 10 1	26 AST ASS 350 300 300 300 300 300 300 300 300 300	61 62 63	84 , 85 - 66 - 67	265 286 770 24	13 14 4	76 77 78	78 -80 -81 -82 -121 -122 128 124	Byes ہو جھے	2.4	I		3		24 5 2) 74 74
132 133 134 134 134 134 134 134 134 134 134	135 137 138 139 140	10 141 142 143 14	4 145 146 147	148 149 150 151	152 153 154 155	156 157 158 15	160 161 162	163 164 165 166	167 168 Leg B	yes 2			੨		25 6 2/83 75
211 212 213 214 215 216 217 218	219 220 221 222 223 22	32 183 184 185 18 24 225 226 227 22	8 229 230 231	190 191 192 193 232 233 234 235	236 237 238 239	198 199 200 20 240 241 242 24	202 203 204 244 245 246	205 206 207 208 247 248 249 250	209 210 251 252 203 204 Wide	2/11	2115	11/121	22		26 5 3 87 76 27 6 3 88 77
263 254 255 256 257 258 259 260 255 296 297 298 299 300 301 302	261 262 263 264 265 266 303 304 305 306 307 30	66 267 268 269 27 08 309 310 311 31	0 271 272 273 : 2 313 314 315	274 275 276 277 316 317 318 319	278 279 280 281 320 321 322 323	282 288 284 289 324 325 326 32	286 287 288 328 329 330	289 290 291 292 331 332 333 334	335 336				a k	TOTAL	28 5 3/93 78
379 380 381 382 383 384 385 386 379 380 381 382 383 384 385 386	345 346 347 348 349 350 387 388 389 390 391 39	50 351 352 353 35 92 393 394 395 39	4 355 356 357 3 6 397 398 399	358 359 360 361 400 401 402 403	362 363 364 365 404 405 406 407	366 367 368 369 408 409 410 41	370 371 372 412 413 414	373 374 375 376 415 416 417 418	377 378 No Ba	alls				EXTRAS	²⁹ 6 3 99 ⁷⁹
421 422 423 424 425 426 427 428 463 464 465 466 467 468 469 470	429 430 431 432 433 434 471 472 473 474 475 47	34 435 436 437 43 76 477 478 479 48	8 439 440 441 · 0 481 482 483 ·	142 443 444 445 184 485 486 487	446 447 448 449 488 489 490 491	450 451 452 453 492 493 494 495	454 455 456 496 497 498	457 458 459 460 499 500 501 502	461 462 503 504 Penal	ties	•			27	30 9 3 124 80 31 3 3/132 81
			for	5 for	6 for	7 for		8 for	9 for	10) for	то	TAL	3/,	32 7 82
Bat. Out BHANDART		ICHOLAS					-	1				sc	TAL ORE	3/136	33 83
N.O.Bat/score REHMAN(2) BOWLERS	KEHMAN (4) XI	ehman (3 7)	· .	ACTUA	L OVERS BO	OWLED	····				T		No	1	35 85
45-14-78-4	1 2 3 4		7 8 9 • W	10 11	L OVERS BO	· · · · · · · · · · · · · · · · · · ·	17 18	19 20 21	22 23	24 25	Overs	Maiden Wides	Balls Wick	Runs	36 86
1 L. VIRIK	m it was			1///		3,00		////	1/1/1.		7	5	2	5	37 87 38 88
*. *	M 11 WM M					No.					1		a	+	39 89
a landon formula de la la landon de la la landon de la la	t a * 2/ 5 5 5/ 4 9 94K	21 21 A.C.	4 4	1 1 1		ار یمال			1 1 1	- 1		()			
2. V. BHUTANI	WW/M 3 15	1/1/1/	4//	144	442	\\\\\\\\\\\\\\\\\\\\\\\\\\\\\\\\\\\\\\				44	3	0		12	40 90
2 V. BHUTAN,	30.00					\\\\\\\\\\\\\\\\\\\\\\\\\\\\\\\\\\\\\\	PLC)) 	0	6	1 4	40 90 41 91 42 92
2. V. BHUTAN, 3. K. GAREPALLY	8					Se .	27					0	0	8	40 90 41 91 42 92 43 93
2. V. BHUTAN, 3. K. GAREPALLY 4. C. MANI	2					o _e					1 1			8	40 90 41 91 42 92 43 93 44 94
2. V. BHUTAN, 3. K. GAREPALLY 4. C. MANI	2					Se l						0	0	0	40 90 41 91 42 92 43 93 44 94 45 95 46 96
2. V. BHUTANI 3. K. GAREPALLY 4. C. MANI 5. A. KUMAR	11.8 12.10 12.10 13.10 14.10 14.10 14.10 15.10 16.	0 11 21 2				Se /					4	0 0	0 0	8 10	40 90 41 91 42 92 43 93 44 94 45 95 46 96 47 97
2. V. BHUTANI 3. K. GAREPALLY 4. C. MANI 5. A. KUMAR 6. R. BHUTANI	11.8 1.0 2.0 2.0 2.0 2.0 2.0 2.0 2.0 2.0 2.0 2	0 11 21 2									4	0	0	10	40 90 41 91 42 92 43 93 44 94 45 95 46 96 47 97 48 98
2. V. BHUTANI 3. K. GAREPALLY 4. C. MANI 5. A. KUMAR	11.8 12.10 12.10 13.10 14.10 14.10 14.10 15.10 16.	0 11 21 2									7	0 0	0 0	8 10 21 18	40 90 41 91 42 92 43 93 44 94 95 46 96 47 97 48 98 49 99 50 100
2. V. BHUTANI 3. K. GAREPALLY 4. C. MANI 5. A. KUMAR 6. R. BHUTANI	11.8 1.0 2.0 2.0 2.0 2.0 2.0 2.0 2.0 2.0 2.0 2	0 0 111216 2112 8									4	0 0 0	0 0	10 21 18 4	40 90 41 91 42 92 43 93 44 94 95 46 96 47 97 48 98 49 99 50 100 Total Overs

			HOUSE PI			17/1/2021		OVER TALLY BowlerNo.,Wickets&Rur
Round S Grad	de C. North	Umpire(s) Peter	-WB 3000167	_Vikns Scores a	it Breaks	·	· [T	1) 0/1 51
Toss Won By _ Moone	ee ABTEN	(s)/2nd I	nnings of MOONEE VALLE	<u>ex</u>		·	\ 3	² ² ³ ³ ³ ⁵³ ⁵³
TIME Age, E	BATSMEN		ACTUAL RUNS SCORED		HOW OUT	BOWLER	TOTAL 5	4 2 0 4 4 54 55 55 55
	· ESMORE				BOULED	JUTHAR SINGH	4 6	6 2 0/5 56
2. N	NGUYEN	2 >>		<u> </u>	al Boules - 20	- O-SINCH	2 /8	7 1 1 1 7 57 58 58 58
1 1 10	RAHMANN	111 2>			LBW	K. KUMAR	3 10	0 1 2//6 59
4. M.	NICHOLAS	21212122112	.(1) >		CAUGHT	KANG	24	1 3 M 61
1 5	WARD	>>			RUN OUT !!!	3 1 1 1 P	12	2 4 4/13 62 3 3 3 1 / 7 63
		12 >>				K. KUMAR	3 14	94/18 64
7.	I. DENNY	<u>}</u>				K-KUMAR	O 16	34/20 65 54-24 66
8. 7.	. SMITH	(2))				K. KUMAR	0 17	36-24 67
	17/11/11/11/11/11	121				K Kang	اب ا	3 6 27 ⁶⁹
) JUNIU ZE	141111141112				K K JMAR	20 21	4 6. 29 70 3 7-2 9 71 4 7-30 72
OP-COLDING S	SILARMA				NO-T	037	1 LL	111 30
85 86 87 88 89 90 91 92	7 50 10 10 10 10 10 10 10 10 10 10 10 10 10	14 <u>15 16 17 18 18 20 20 30 50 50 50 50 60 61 82 63 69 68 99 100 101 102 103 104 105 1</u>	26 27 28 28 27 37 32 38 40 40 40 40 40 40 40 40 40 40 40 40 40	75 76 77 78 79 80 81 82	83 84 Byes ©		24	37-34 ⁷³ 47-35 ⁷⁴ .
127 128 129 130 131 132 133 134 169 170 171 172 173 174 175 176	135 136 137 138 139 140 177 178 179 180 181 182	J 141 142 143 144 145 146 147 1 32 183 184 185 186 187 188 189	48 149 150 151 152 153 154 155 156 157 158 190 191 192 193 194 195 196 197 198 199 200	117 118 119 120 121 122 122 123 125 125 125 125 125 125 125 125 125 125	125 126 167 168 209 210 Leg Byes 1		25	1 7-40 75 4-7-43 76
211 212 213 214 215 216 217 218 253 254 255 256 257 258 259 260	219 220 221 222 223 224 261 262 263 264 265 266	+ 225 226 227 228 229 230 231 2 6 267 268 269 270 271 272 273 7	32 233 234 235 236 237 238 239 240 241 242 274 275 276 277 278 279 280 281 282 283 284	243 244 245 246 247 248 249 250 285 286 287 288 289 290 291 292	251 252 293 294 Wides 2111	5	27	17-46 77
295 296 297 297 298 299 300 301 302 337 338 339 340 341 342 343 344 379 380 381 382 383 384 385 386	303 304 305 306 307 303 345 346 347 348 349 350 387 388 389 390 391 392	309 310 311 312 313 314 315 3 31 351 352 353 354 355 356 357 3 32 393 394 395 396 397 398 399	16 317 318 319 320 321 322 323 324 325 326 3 358 359 360 361 362 363 364 365 366 367 368 400 401 402 403 404 405 406 407 408 409 410	327 328 329 330 331 332 333 334 369 370 371 372 373 374 375 376	335 336 377 378 No Balls 111	3	IVIAL PER	57.46 78 17.49 79
	3 429 430 431 432 433 434 3 471 472 473 474 475 476	12 393 394 395 396 397 398 399 44 14 435 436 437 438 439 440 441 44 16 477 478 479 480 481 482 483 48	42 443 444 445 446 447 448 449 450 451 452 484 485 486 487 488 489 490 491 492 493 494	411 412 413 414 415 416 417 418 453 454 455 456 457 458 459 460 495 496 497 498 499 500 501 502	419 420 461 462 503 504 Penalties			57-51 80
		17 4 for 17		or 20 8 for 57	9 for 6 8 10 for 7	TOTAL I	32	5 56 82
N.O.Bat/score NAM		MAKS WARD VICHOLAS NICHOLAS	BHANDARI WARTAN S NICHOLAS NICHOLAS, M		1 BURTIA BUK	SCORE	72^{33}	2 57 ⁸³ 5 & 57 ⁸⁴
			ACTUAL OVERS BOWLED 10 11 12 13 14 15 16			No	35 Runs 36	2 57 85
1 JUTHAR SINGH	22 2 212	5 6 7 8 9 1 4-1 0 0 0 0 0 0 0 0 0 0 0 0 0 0 0 0 0 0 0			22 25 24 25 OVG	O Wildiger Wildes Balls Wilch.		5 5& 86 1 65 87
2. ANICAR CIALIN		100 100 10W			9	3114	7	1 6c 87 5 64 88 2 67 89 5 9 68 90
3. L L	INW T. XX	\$1.02. k 12216				4 1	[41]	2 9 · 68 90
N. KUMRK	M 14 . 8 3 6	े डि यह या के	144444	144444	8	3 5	16 42	92
GURPREET SINGH	3 4 6	783			7 7	0 0	143	94
BALJINDER KANY	4 6 8	13 2 14			8	. 2 2	45 46	95 96
6.				1///////			47	97
7.							49	98 99 100
8.								
9.						9 9		otal 4 vers 4 inings
	<u> </u>				41	9 9	Ti	ime

TOSS ANOT	1 By	Moor	~ 6 6			オ ^{ーー} み ^{ーー}		-								<u>ا</u>	100;	5€_				1								Manu device alabe some	to come was made	3	20-4	53
	Age,		BATSM		***************************************	T					-						RED			en e	***************************************	ation de la constantion de la cons tantion de la constantion de l		НС	OW O	JT		ВС	DWLE	R	TOTA	AL 4	21-10	54
	-	1. 	Khehr	Ca		2	31	212	्द्र ।	2112	7									and and other beating for an area				Da	ld		Ñ.	S. E	3 HAN	IXACV	20	, 6	51-14	56
		2. V 1	Kum	95		1	_	フ` ラ	>				_												vyh	4		SH	AR	mA	1.8 1.	8	31-15	58
		3. S -	Kum	à		i						^	.				-							Cou	ight	Γ '			uKic		3.	9	32-24	59 60
		4. Ont	iar S	ingh	<u>\.</u>			>:		-		<u>\'</u>	100	v_		25								Bo	ld			0.5	UKÍ	<u>.</u>	3	2 11	33-22	61
	-		numde			2			> >=	~				69	ν_2							h-10046		LB				DEN	/NY	1 -	4	13	5 J- 22 3	63
		- 1	pal S JINDE				21	}			:					۲ ا								LBI			.1 (*	ON THE	ર્કું,ફે	HADNE.	5 5	14	3	64
		7.TAL	399 P	RS:	ingl	N 4	11.										wo)	_						a13			Check -	DE	NNY	5	16	13-26	66
			PANC			1						1						~							Bn)		Gut		Bung	0	17	6 3-28	57 68
V . (シャム					21																le	,w			141	Kic		9	19	63-34	69
		10. G	Singh.			>	ر											``				VOT	1			1					0		65-40	71
		11. K.	cumar	• 		<u> </u>													<u>.t - : </u>					ru	out	_ (T. Smij	4/50	DED IV	<u> ،۲۷</u>	1.		45-40	72
48 47 .46 85 86 87	4 <u>6</u> 4 <u>7</u> 88 89	48 49 5 90 91 9	2 51 52 2 93 94	55 96 95 96	; .55-	-56 .57 98 99	7 10 7 100 9 100	59	-10 -13 60 61 102 103	62 104	63 64 105 106	65 107 1	66 67 108 109	68	69 70 111 112	71 113 1	72 73	74 7	75 76 17 118	77 78 19 120 1	79 80 121 122	81	82 83 124 125	84 E	3yes	Į.	· · · · · · · · · · · · · · · · · · ·			•		24	47-48	74
127 128 129 169 170 171	130 131 1 172 173 1	32 133 13 74 175 17	4 135 136 6 177 178	137 138 179 180	139	140 141 182 183	1 142 3 184	143 1 185 1	144 145 186 187	146 188	147 148 189 190	149 1 191 1	150 1 51 192 1 93	152 194	153 154 195 196	155 1 197 1	56 157 98 199	158 18 200 20	59 160 1 01 202 2	61 162 1 03 204 2	163 164 205 206	165 207	166 167 208 209	210	.eg Bye:	.1		1.1			J. '		47-54	76
211 212 213 253 254 255	214 215 2 256 257 2	16 217 21 58 259 26	3 219 220 0 261 262	221 222 263 264	223	224 225 266 267	5 226 7 268	269 2	228 229 270 271	230 2	231 232 273 274	233 2	234 235 276 277	236 278	237 238 279 280	239 2- 281 2	240 241 282 283	242 24	43 244 2 85 286 2	45 246 2 87 288 2	247 248 289 290	249	250 251 292 293	252 294	Vides	إإراا				5		27	68-57	77 78
337 338 339 379 380 381	340 341 3 382 383 3	30 301 30 42 343 34 34 385 38	2 303 304 4 345 346 6 387 388	347 348 389 390	307 349 391	350 351 392 393	3 352 3 394	353 3 395 3	354 355 396 397	356 3 398 3	357 358 399 400	359 3 401 4	360 361 402 403	362 404	363 364 405 406	365 31 407 41	166 367 108 409	368 36 410 4	27 328 3 69 370 3 11 412 4	29 330 3 71 372 3 13 414 4	331 332 373 374 415 416	375 ; 417 ;	334 335 376 377 418 419	378 N	lo Balls	3 1				1	TOTA EXTRA		82-01	79
421 422 423 463 464 465	424 425 4 466 467 4	26 427 42 68 469 47	3 429 430 0 471 472	431 432 473 474	433 475	434 435 476 477	5 436 7 478	437 4 479 4	438 439 480 481	440 4	441 442 483 484	443 4 485 4	144 445 186 487	446 488	447 448 489 490	449 4: 491 4:	50 451 192 493	452 45 494 49	53 454 4 95 496 4	55 456 4 97 498 4	457 458 499 500	459 501	460 461 502 503	462 504	Penaltie	s	ŧ				7	30 31		30 81
Wicket Fall Bat. Out		1	2 for 8- K	15	3	for 2	1	٠, ٩	4 for	3,	6	5 for	4	1.	6 for		IGA	7 for	KANC		3 for		1.	9 for	57 insh	10	for S		тс	DTAL	58	32		82 83
N.O.Bat/score	V . K	umel	3	umo	2 (<u>Unka</u>	かろ	1 /\sh	Ma	nun,	res	77 .1	nne 1	in 80	i '	7	, 0.1,	19	8	,		ડે જિલ્લું 6	۸,	7.3		• •	C. Kur h	Nd)	SC	CORE	30	34		84
ВО	WLERS	3		2 3		4	5	6	7	8	9	10	CTU/		VERS	8 BOV	WLE [16	17	18 1	9 2	:0 2	1 2	2 2	3 24	25	Overs	Maiden	Wides	No Balls Wi	/ick. Run	35 1S 36		85 86
1. Sua	EMA.	Ś	2 1	X	M																						3	11	13	4.	2	37		87
2.	i		11.0.3	32	Z																\top						2_		И	Œ		39		88 89
NAN	N N	40167	100 20 20 20 20 20 20 20 20 20 20 20 20 2	8/	,, 0.	20001	70		$\overline{}$		4	$\overline{}$	$\overline{}$							4	4	4	4	4				11			9	40		30 91
Š.	WARD	<u> </u>	1	3	47	4	9	0 1 - 1	4			4	_							42	4	42	4	4	42	1/	5	2	-	C		42		92
4. I.	DENN	1	24 1	X	40	1-10 × 3	3.	2-17																4,	//	//	6	l		1 3	1-	43		93
5. D.	Julei		1000 X	21 35	00 2 5	,,,	e e X	(10						. /													6	3	1	74		2 45		95
c _		<u>ر</u> ک		10 21	7 2	7 99	200 2	210 117						<u> </u>							+	1	+	+		-		, , ,		111		47		37
<u>"S-B</u> ;	7#NJ)	PT-1	2	37.	-81	-19 1	15	<u>a-18</u>	4			4	4	_					4	4	4	4	4	4	4	4	1 6	9		2	2 [8	48		98 99
· 7,	SMi	TH		4	4	4	4				/											1				1/						50	1 1 1	00
8. S. §	MAT	iA	///																					//								Tc O	otal 2	8
9.									11							,											28	8		Q	1 57		nings me	

MATCH RPREDS		WEST Date _ 23.1.21	·	ነንያ∟ OVER TALLY BowlerNo.,Wickets&Ru
Round 9 Grade CNTH		at Breaks		1 1 1 4 51
	Ist/2nd Innings of			² 2 1/12 ⁵² 3 1 1/16 ⁵³
TIME Age, if U.19 BATSMEN	ACTUAL RUNS SCORED	HOW OUT BOWLER	TOTAL	5 3 112 55
4700	41611/	CAUGHT AND PRICE	13	5 2 1 30 56 6 6 2 40 56
	\(\frac{1}{28}\)	BOWLED LILLYWHIT	£ 4	86214658
	14114142111141412411	BOULED PRICE	41	9 1 2 47 59
al, KHAIN AN	43	BOWLED UMER	100	10 6 2 48 60
3. MOM/H-	141464644444411446846	RETIRED 4 HUNGT	58	126315762
	441111	CAUGHT CONPOY LILLYWAITE .	12	13 3 3 5 63 14 1 3 58 64
7. S, BHATIA		CAUGHT PRICE	G	15 3 3 5 8 65 16 5 3 68 66
2377320G. Z.8		BOWLED ROBERTSON	0,	17337467
9. D-TVK1C		CAUGHT PRICE	0	18 5 3/84 66 19 3 3 85 69
		CAUGHT BROWNING	28	20 7 3/93 70
, GOLD!VC	2(11)	NOT OUT	6	21 3 3 99 71 22 7 3 100 72
83 AA AT THE WAY LEAD LESS EN THE TOTAL THE TO	20 20 30 30 30 30 30 30 30 30 30 30 30 30 30	85 84 Byes 1	172	²³ 2, 3 10 1 ⁷³ 24 7 3 111 1 ⁷⁴
27 188 129 130 131, 132 188 181 183 183 185 187 188 189 149 56 170 171 172 172 173 175 176 777 178 179 189 181 182	99 90 107 102 100 101 105 106 101 109 100 111 112 113 115 116 117 115 110 117 115 110 117 115 110 117 115 110 117 115 110 117 115 110 117 117 117 117 117 117 117 117 117	165 166 Leg Byes ! !		25 2 3 117 75
11 212 213 214 215 216 217 218 219 220 221 222 223 224 53 254 255 256 257 258 259 260 261 262 263 264 265 266	225 226 227 228 229 230 231 232 233 234 235 236 237 238 239 240 241 242 243 245 246 247 248 249 260 207 208 267 268 269 270 261 262 273 274 275 276 277 278 279 280 281 282 283 284 285 286 287 288 289 290 291 292	209 210 251 252 283 294 Wides ### U### 12-1(11) 23	_	26 4 3) 12 476 27 2 3) 12C 77
50 600 291 600 609 300 301 302 303 304 305 306 307 308 37 338 339 340 341 342 343 344 345 346 347 348 349 350 179 380 381 382 383 384 385 386 387 388 381 382 383 384 385	309 310 311 312 313 314 315 316 317 318 319 320 321 322 323 324 325 326 327 328 329 330 331 332 333 334 351 352 353 354 355 356 357 358 359 360 361 362 363 364 365 366 367 368 369 370 371 372 373 374 375 376	335 336 377 378 No Balls	TOTAL	28 4 3 135 78
121 422 423 424 425 426 427 428 429 430 431 432 433 434 163 464 465 466 467 468 469 470 471 472 473 474 475 476	393 394 395 396 397 398 399 400 401 402 403 404 405 406 407 408 409 410 411 412 413 414 415 416 417 418 435 436 437 438 439 440 441 442 443 444 445 446 447 448 445 450 451 452 453 454 455 456 457 458 459 460 477 478 479 480 481 482 483 484 485 486 487 488 489 480 481 482 483 484 485 486 487 488 489 480 481 482 483 484 485 486 487 488 489 480 481 482 483 484 485 486 487 488 489 480 481 482 483 484 485 486 487 488 489 480 481 482 483 484 485 486 487 488 489 480 481 482 483 484 485 486 487 488 489 480 481 482 483 484 485 486 487 488 489 480 481 482 483 484 485 486 487 488 489 480 481 482 483 484 485 486 487 488 489 480 481 482 483 484 485 486 487 488 489 480 481 482 483 484 487 488 489 480 481 482 483 484 487 488 489 480 481 482 483 484 487 488 489 480 481 482 483 484 487 488 489 480 481 482 483 484 487 488 489 480 481 482 483 484 487 488 489 480 481 482 483 484 487 488 489 480 481 482 483 484 487 488 489 480 481 482 483 482 483 482 483 482 483 484 487 488 489 480 481 482 483 482 483 482 483 482 483 482 483 484 487 488 489 480 481 482 483 482 483 482 483 482 483 482 483 483 483 483 483 483 483 483 483 483	419 420 1 1 1 1 1 1 1 1 1 1 1 1 1 1 1 1 1 1 1	EXTRAS	²⁹ Z 3 137 ⁷⁹ 30 H 3 143 ⁸⁰
Vicket Fall 1 for 4 2 for 3 3 for	4 for 157 5 for 157 6 for 159 7 for 160 8 for 162	9 for 19 % 10 for	26	31 2 31 147 81 32 4 3 1 5 7 82
at. Out LAWSON CAUCE REALOBATISCORE GAUCE (a) BHANDARY (7)	MAD BHANDARY BHATTA NORSETTER JULIC WARD	DENOV	198	
BOWLERS 1 2 3 4	ACTUAL OVERS BOWLED 5 6 7 8 9 10 11 12 13 14 15 16 17 18 10 20 21	((OLO)~C, 6		33 2 3 157 83 34 6 5 151 84 35 2 6 159 85
	0 10 17 10 17 10 19 20 21	22 23 24 25 Overs Maiden Wides Balls W	VICK. Runs	36 6 7 (160 86
14 18 16 11	111 214 214 218 215		2 32	37 1 8 162 87 38 6 8 164 88
J. ROBERTSON WIS 15 16 22	11.1 21.1 4 2.1 11.1 21.2 21.4 21.2 21.7 27 29 33 M 13.4 W. 1. 1. 1. 1. 1. 1. 1. 1. 1. 1. 1. 1. 1.	9 1 7 . ;	1 34	88 6 8 124 88 19 1 8 164 89
CH. WMER WYTH MIND	40 40 45 400	8 2 7	1. 27	0 6 8 178 90 4
K. HASS HASS 19129	an and the surficient of the s	(21)		2 3 8 191 92
13 19 159		47 5	0 29	3 1 8 195 93 43 8 196 944 57 9 1 198 95
M MANON 10 30	<i>*************************************</i>	2 0	5 20 4	57919995
C. PRICE THE TIRE		9.2111	1 33	7 97
V. BROWNING TO THE TOTAL	1/22 WM WM 4/24 4/53			98 99
4 19 14 14 14 14 14 14 14 14 14 14 14 14 14		8.5 0 1	21 5	0 100
			91 p	Total 44.5
		44.5 5	· + 🖵	nnings Time

MATCH /	RIACC					V	MI	/CC	<u></u>		TT #180 TANK			166 ·		Play	red A	at A	ol	Bes	<u> </u>	ve	ot_		_ L	Date 2	13/0	ን/ .) 1800 Auto 4	~	5 PH		OVERI		
Round	9 Grad	le CNO	90th	<u>.</u>	Um	pire	e(s)												\$	Scor	es al	t Bre	aks					·			YP:	110	orNo.,Wid	ckets&	Runs
Toss Won I	By MVCC	, ~					(ISI)	2nd	Innir	igs o	of \mathbb{Z}	RI	20	C_{-})-5 ⁵	3 *	<u>.</u>
		BATSMEN		T :	-									sco	RED			er ker e neren der, er tro	MONOSCO SERVINAS SONOS	AND THE REAL PROPERTY.			HOW	/ ดบา	po po	ERENCE OF THE PROPERTY OF THE	В) JWL	ER		TOTAL	120	-32 ⁵	5	
24		VOODCO	ck		+1 /	//			*.					televaturine televaturine		artina de Proposition de Paris de la constante	erie kielin kien besteht daren	****************	100 May 144 (17 May 144)		rational area on the	CF B	ALCT EHIA	D.	PS	é V	102	SET	TER	THE THE SPECIAL PROPERTY OF TH	6		- 984 5	6	
	2.CH	·UMEC	٦.		6411	66°	$\rangle\!\rangle$																BL			- 1	1012	SE	ПӨ	12	25	18 2 2	<u> </u> 45	8	
	LO.	ABOR	€.	41	[]	\rangle	1			5	1			6 8.	70	. 8	7							LEC	- 1	1).JC				4	9 1 2	2-45 ⁵ -48 ⁶	0	
11 11 11 11 11 11 11 11 11	+	WE							441	44	112	12	41	61	16.1	64	<i>>>></i>					49		Ht			Barr				87	14 2	2-48	1	
		DAMSC		1		.14	1121	6)	7			h	_		the Wanters and a major design									TH1	——————————————————————————————————————		3 H 1				26	123 Z	-51 °	3	
	 	1CMA		1		2 // 1						٥ ^٥ ر	V		/									71		\bar{\bar{\bar{\bar{\bar{\bar{\bar{	HA:		4			143 2 15 4 9	-61 6	5	
air an transporter de de de de des		AMPB		12	414	141	<i>'))</i>	•			-		\e.	-, -, -								GAL			\mathcal{Q}_{1}		UKI			-	17	16 3 5 17 6	6	3	
	1 1	S Town		· ·	1114	ιΔ								1	120x		<u> </u>					Bou			.,	E	BANI	DAR)		128	18 3	- 76 -87- 6	3	
	1	-ILLYWH	fite	۲,	<u>,,,,,,,,,,,,,,,,,,,,,,,,,,,,,,,,,,,,,</u>	'7									/	40,		7			1	00		17	D/		110			***	13 **	19 S S 20 Z 3	7-91 6	0	
		HAAS		7	/) . \					***************************************						\	<u>レ</u>							1T			NAR		TED		0	21 Š 2	-10 9 7	2	
7 1 13 1	14 15 16 1 18	CONRO	/2 /3 : /4 /65	/4 /) / 15 / 6	(17	18 / 9	2 0 2	9 94 1	23 24	28°,	2 6 27	P 28	/ 29 / 3	0 /31	<i>1</i> 2 3	8 3/	* 1	6 / 87 8 / /9 ,	<u>/88</u> /	-			7 5	71 3 72	<u> </u>	ORD	SE / 1		5	0	-23 5 4	-1187	3	
90 90 90 80 90 80 80 80 80 80 80 80 80 80 80 80 80 80	48	51 92 58 -00 01 05	94 65 96 97	56 5 98 0	7 58 20 100	101 1 142	10 11 22-128.	92 9 104 10 146 141	8 <i>9</i> 4 <i>)</i> 5 106 14 7 140 4	75 96 07 100	109	78 769 10 111	112	110 11	2 /13 4 115	#4 #1 #16 - 11	5 75 7 410	7/ / 110-12	8 //9 , 0 121 166	/80 /8 120 12	1 82	125 120	Leg						-	3	1:	246 A 2554	-139	5	
10 10 1/1 17/ 211 212 213 21	72 173 174 175 176 14 215 216 217 218	177 178 178 219 220 221	180 181 222 223	182 19 224 22	13- 194 25 226	185 1 227 2	36 187 28 229	188 18 230 23	9 190 19 1 232 23	91 192 33 234	193 1 235 2	94 195 36 237	196	197 19 239 24	8 199] 10 241	200 20 242 24	1 202 3 244	203 20 245 24	4 205 6 247	206 20 248 24	7 208 9 250	209 210 251 252	Wid		((1)						175	26 6 5 27 5 6	-134 7	7	
253 254 255 256 295 296 297 29	56 257 258 259 260 98 299 300 301 302	261 262 263 303 304 305	264 265 306 307	266 26 308 30	9 310 14 250	269 2° 311 3	70 271 . 12 313	272 27 314 31	3 274 27 5 316 3	75 276 17 318	277 2 319 3	78 279 20 321	322	281 28 323 32	2 283	284 28 326 32	5 286 7 328	287 28 329 33	8 289 0 331	290 29 332 33	1 292 3 334	293 294 335 336	6			*				5	TOTAL	2865	477	3	
379 380 381 38° 421 422 423 42	341 342 343 344 32 383 384 385 386 24 425 426 427 428	345 346 347 387 388 389 429 430 431	390 391 432 433	392 39 434 43	33 394 35 436	395 39 437 49	96 397 38 439	398 39 440 44	7 358 39 9 400 40 1 442 44	39 360 31 402 43 444	403 4 445 4	62 363 04 405 46 447	364 406 448	407 40 449 45	18 409 10 451	410 41	1 412 3 454	413 414	2 373 4 415 6 457	416 41 458 45	7 418 9 460	419 420 461 462	No I				<u>é</u>				EXTRAS		-157 ⁷⁵ -162 ⁸¹)	
463 464 465 466 Wicket Fall 1 f	for *2 2	471 472 473 2 for 3 4	474 475	476 47	77 478	479 4	80 481	482 48	3 484 48	85 486 for	487 4	88 489	490	491 49	2 493	494 49	169	497 49	8 499 8 for	500 50	1 502	503 504	r (7	alties	10	for 18	4	T				3156	-162 8 -167 8	2	
Bat. Out	C.H.WHER	woodie	ch J	ABO	ME		AQA	MSC	5 N /	ΫCA	MAH	QΝ	79	210	<u> </u>	BR	OUN	NOC	CA	MPDI	ELL	H	AAS		(ONR	οY	S	OTAI	L E	184	33 5 6	-1678	3	
	DOOD <i>cec</i> e(<u>b</u> VLERS) <u>TABG</u>	<u>tE(i) </u>	PRIC	E(l	7)_	YKI	Œ	(S4)					4MP BOV			AMPE	BELY!	M.	LILLY	WHIT	e(j) n	+LIL	yuhi	E(4) L	1LL7h		(6)	·		T	3436 3557	-168 8 -1708	5	
	· · · · · · · · · · · · · · · · · · ·	1 2	3 4	4 * . e .		-	7	8							15		17	18	19	20	21	22	23	24	25	Overs		n Wides	No Balls			363 8	?- (7Z 8	3	
J-NO2	SETTER2.	160 00 2 00 6001	1185	42	H	1-32	1-33	2-38	3-39	4	4	4	4	4	4	4	4		4	4		4	_	4	_	8 8	41	'		<u>"3</u>	39	3849	173	3	
2 T DE	NLY.	4 600	M	•2 18		4		1			4				/											4	1	0	0	0	18	39 9 40 4 9	-168 8 -170 8 -172 8 -173 8 -174 8 -174 8 -179 8 -183 9		
3. D JU	иς	110 000	書!	6 %	19 2	136	4 e	100	110	X• √																\$ q	0	111	0	1/2	40	41 1 10	- 184 9 92		
4.5.WAC	2D ·	# 1 1 1 1 1 1 1 1 1 1 1 1 1 1 1 1 1 1 1	4		14 X	[-7.0] [-7.0] [-7.1]	4 22	1-JU /	/ /	/ 																6	1	0			27	43	90	1 1	
	dari	(0. 20)	010	50 1	8 4	· 6	••••	0 4 59	XI																	q	11	0	0	12	36	45	9!		
6. S. Bha	1."	614 8 10 6 × 9 12	0/10	Alb é	124	V34	1/39	1/34	<u>1/34/</u>			$\overline{+}$	$\overline{}$	$\overline{}$	$\overline{}$				4			$\overline{}$					0	0	0	11/2		46	96		
3, bha	Utia	16/16	9=15	196	4	4	4	4	4	4	4	4	4	4	/	4		4	4			4			4	4				<u> </u>	20	48 49	98		
<u> </u>		//		4		4	4	4		4	4	4	4	4	4				4			4		_						-		50	10		,
8.	A.																				\propto 1											Total Over	s 40	. 4	
9.					,																					40.4	5			10	181	Innin Time	gs		

Towns 18

oumd 10	\ <mark>ooNEE</mark> Grade_																									<i>I</i> {			,	Bowle	erNo.,V	TALI Vickets	
oss Won By																						_									0/2	52 53	
TIME Age, In Out If U.19	BAT	SMEN						p	A	CTU	AL R	UNS	sco	RED							Н	OW (TUC)WLE			TOTAL	4 2 5 1	0/9	54 55	Matter of the con-
	1. A.Str	J Cz bł	,		112_				>	>					,,,,,,,,,,,,,,,,,,,,,,,,,,,,,,,,,,,,,,,							BW		·//	A	STATE OF THE STATE	AMA SHO	70	7	6 2	2/14	56 57	
	2. H. PEA	ALCE.		12					_>	>											CA	UCLH	G 162	1001	\$.w	PRI			3	8 2	420	58	and in producty margins
	nz. t. A	EWARD)	1	112		2.ζ			>>											CA	wa ₁	6A1	J ENA	D.O	<i>juki</i>	<u>ic</u>		7	10 2	2/22 2/27	60	***********
	S. CRI			1.	1124					>_	************			- 2		<u> </u>		. 4	:		CAU	gh	+ prev	ATT.	Bhar			·	26	11 3 :	2/29	61 62	PRODUCED OF STATE
	5. J. PRA	ARCE			1412 4121		-7													-				19146		Lat			23		2/37	63	
	6. M. Buc	hley		1	71.41 211/1				>	フ															SiBI	Lati	U		12	153	3/39	65	***************************************
	E.P.	33cy_		124				, Y	; ·	9											not				(^:				13	16 4	3/45	66 67	
	D.5.1	Vh.		12	· . t				<u>/ </u>													WIE		100	5. BL	ati	a		14	18 4	161	68	en errien - vervenen.
111	5. Na	ndur	<u> </u>	12					//	······································											Ca	ugh	J DEN	(LD)	154a2	, da	ri		3	20 4	4/70	70	material reserves
1	O. J.War 1. S.Pei	minata	3h					: v .		<u>'</u>										-				γ γ γ				_	<u>\</u>	215 (173		ACRES CONTRACTOR
	3114	y y y	13-14	4- 15	M. 24	181	9, 26	21 22	23	24 25	_26	21 28	78 3	31-	-32 3	334	35 -3	6 27	-28- 39	1	r R	BVes	11 11 A 1 A 1 A 1 A 1 A 1 A 1 A 1 A 1 A	ules l	54 an	auri	4			23 5 5	174	73	***************************************
3 4 36 47 46 5 86 8 85 89 9 7 128 129 130 131 133	0 91 92 93 2 133 134 135	94 98 96 136 137 138	 55 9 97 9 2 139 140	5 5 7 1 8 99 1 0 141 1	58 50 100 10 142 143	-60 6 1 5 /2 19 144 14	62 3 194 5 146	105 106 147 148	1—65 1—197 3—149	08 109 50 151	110 152	111 112 153 154	74 - 7 - 113 - 11 155 - 15	4 115 6 157	74 74 11/8 12/ 158 150	76 118 9 160	149 12 161 161	79 121 32 163	80 81 122 126 164 165	124 1	5 126	Leg By						<u>\$</u>	t		177		***************************************
9 170 171 172 173 17- 1 212 213 214 215 21	4, 175 176 177 6 217 218 219	178 179 180 220 221 222	181 182 223 224	2 183 1 4 225 2	184 185 226 227	186 18 228 22	37 188 29 230	189 190 231 232	191	92 193 234 235	194 236	195 196 237 238	197 19 239 24	199 10 /241	200 20 242 24	1 202 3 244	203 20 245 24	04 205 16 247	206 207 248 249	208 20	9 210		4 1111	2111	`			7			18)	76 77	
254 255 256 257 256 296 297 298 299 300 7 338 339 340 341 341	8 259 260 261 0 301 302 303 2 343 344 345	262 263 264 304 305 306 346 247 249	265 266 307 308	6 267 2 8 309 3	268 269 310 311	270 27 312 31	1 272 3 314	273 274 315 316	275 2 317 3	276 277 318 319	278 3 320 3	279 280 321 322	281 28 323 32	2 283	284 289 326 321	5 286 7 328	287 28 329 33	38 289 30 331	290 291 332 333	292 29 3 334 30	5 204		18 11 1					2	TOTAL.	28 6 5	187	78	
380 381 382 383 38 1 422 423 424 425 426	4 385 386 387 6 427 428 429	388 389 390 430 431 432	391 392 433 434	2 393 3 4 435 4	394 395 36 437	396 39 438 43	7 398 9 440	399 400 441 442	401 4 2 443 4	102 403 144 445	404 4	405 406 447 448	407 40 449 45	8 409 6 451	410 41 452 45	1 412 3 454	413 41 455 45	4 415 6 457	416 417 458 459	418 4° 460 46	9 420	vo ba Penalt							EXTRAS	30 6 S	187	80	
3 464 465 466 467 461 icket Fall 1 for 9	8 469 470 471 2 for	472 473 474 14	475 476 3 for	39	178 479	480 48 4 for	1 482 (/	483 484	485 4 5 for	7 2	488 4	489 490 6 for	491 49	2 493	494 49	5 496	497 49	8 499 8 for	500 501	502 50	3 504 9 for	7 (1	10) for 12,7	7	T		\perp	1 /	31 5 5 32 6 5	193	81	
t. Out # PEA	CCE A	SINGH.	AT	STE	WARE	\$.0	Crime	minst	(34) M	Buch	ley G	ŋ j.	Devo	et (23) D.	5760	a (11) <u>S</u> .	Nan	dury	(B) J.	Norm	12/60(2)	S. Pem	merju	f'ler	OTAL CORE		124	33 1 5	/10)		
D.Bat/score A .S/N BOWLERS			PSIC	RIMI		" 3 ⋅			`A	CTUA	L O	VERS	BOV	VLED									J	•	+		No			35 1 6	1164	85	
SWARP	2.*·	2 3 1 1 1 1 2 2 3 2 0/3 i 1 2 2 3 2 0/3 i 2 2 3 2 0/3 i 2 3 2 0/3	4	5	6 24 ©•///	7 €}• 13%6	8	9	10	11	12	13	14	15	16	17	18	19	20	21	22 2	23 2	24 25	Overs 7	Maiden	Wides	Balls	vvick.	Runs 25	1366	7/1/) }/119 }/122	86	
	w./	2 0/3 1 1		34	7/14	JH23						$\overline{}$	\Box	\Box				\Box	\exists					<u> </u>	+	111		•	1.00	39 5 1	4/122 123	89	
S. SHARMA	, 1W	5 0/6	11 114	4 1/1	9			/-	\Box	4	4	4	4	4	4	4	4	$\overline{}$	$\overline{}$					5		12		1	19	40		90	
D. GIBALDI	42	Will of	15 0/7	* · ·					4	4	4	4	4	4	4		4	4	4	4	42	4	42	4		5	J.		24	42		92	
DJUKIC			13 11	9 010											4		_		<u> </u>	_				5	1	* \$5		١	19	44		93	
Bhan dari	• X	10 12	15		1/3	19	1.216	IX.		\overline{A}						\overline{A}		\overline{A}			\overline{A}	7		q	4		3	4	Ù	45 46		95 96	
S. Bhatia	i No		13 10	1 12.2	1.1.0	*IXI	10+XI * X114	1002													1			9	2			3	22	47 48		97 98	
			/ · ·		7,3		701.	·/3/4																						49 50		99	
										\Box			\Box									\perp				j.				Total Over			
																			$\overline{}$					39	8			10	120	Innin Time	gs	<u> </u>	

Played At OKMOND PARK Date 31/1/as v /or YPCC MATCH MVCC Round 10 Grade C NORTH Umpire(s) Scores at Breaks 2 M Toss Won By YOULDEN PARKVILLE (ISD'2nd Innings of MODNES VALLEY BOWLER HOW OUT. TOTAL **ACTUAL RUNS SCORED** BATSMEN 42/4/4/1) BOWLED ANGLIN 18 M-GAUCI 1111411114212 7> WARMING TON 22 ZBM M- RAHMANN 3 24 414221111 SILVA CANGRI S. BHANDAR? 442141112216 30 NOTOUT T. DENNY 4 1/29 3 1/95 25 B. THOM SON PEMM ARAJU 264111414 LBW 31/43 TUO TON? S. SHARMA G. WARD 3 1/58 BEAN JUKIC 6 1/63 9 PETER GOLDING 10. SAGAK BHATIA 5 3/76 3 3/89 47 3A0 5 3/100 7 3/102 11111111 53/104 28 7 3/166 29 5 3/169 EXTRAS 973/14 153/118 16 8 4/122 **TOTAL** Bat. Out GAUCT (18) REMMAN BHANDARI THOMAS 4/128 SCORE 10. Bat/score REHMAN (4) RHANDARIAN DENNY (4) DENNY (24) ACTUAL OVERS BOWLED **BOWLERS** 0 3 0 12 6. Py 0 28 5 0 126 4 30 0 4 10 9 Total Overs 32.4 127 Innings Time

MATCH mooner VALLEY V FLEMINGTON Played At ORMONO	PAAK Date 7/2/2021	OVER TALLY BowlerNo., Wickets&Runs
Round 11 Grade C. NORTH _ Umpire(s) SULABH _ O&S xi Scores		110/5 51
Toss Won By FLEMINGTON (Sty2nd Innings of FLEMINGTON		3 3 0 8 53
TIME Age, BATSMEN ACTUAL RUNS SCORED	HOW OUT BOWLER	TOTAL 4 2 0/ 10 54 5 1 0/ 11 55
1. A. McMillan 11)22142341414444	Caught BJ G. Gibaldi	41 670/12 56
2 G. FAve S 2 (111172)	Canonit Can	9 3 0 1 8 59
3 N. Holden (41)	eaght DJ. S. Frank	5 930/18 59 104/1/20 60
4. 6. 6. 6. 6. 6. 6. 6. 6. 6. 6. 6. 6. 6.	howled M. Rahman	0 113 1 24 61
5. S. Dessmann (22/42) 6. J. FERGUSON (4) 22/4/44-13>	runoul BT-P6 States	13/1/36 63
6 J. FERGUSON 1/12214144-1>>	cought BT S-WARD	\$ 22 14 1 1 30 00 00 00 00 00 00 00 00 00 00 00 00
7. S. TUCKER 211131-12>>	Douled S. BHATIA	10 16 4 221 /3 (66
8. M. WELSH >>	Bomey S-WARD	0 18 7 7 7 68 19 C 3 /4 69
9 A AUS AGE 141912 >>	Bould S-WARD	13 1953 (4) 69
10. C. CROOK 212121211	NOT 017	215 \$145 71 22 4 3 15 172
11. W. EOBROOK	1 Y	23 S 3 / 5 2 73
1 2 0 1 10 10 10 10 10 10 10 10 10 10 10 10	Byes 2 2	132 25 31 58 75
127 128 129 130 131 122 133 134 165 166 157 158 159 160 161 162 163 164 165 16 169 170 171 172 173 174 175 176 177 178 179 180 181 182 183 184 185 186 187 188 189 190 191 192 193 194 195 196 197 198 199 200 201 202 203 204 205 206 207 20	66 167 168 Leg Byes 1	26 6 3163 76
211 212 213 214 215 216 217 218 219 220 221 222 223 224 225 226 227 228 229 230 231 232 233 234 235 236 237 238 239 240 241 242 243 244 245 246 247 248 249 25 253 254 255 256 257 258 259 260 261 262 263 264 265 266 267 268 269 270 271 272 273 274 275 276 277 278 279 280 281 282 283 284 285 286 287 288 289 290 291 292 291 292 293 293 294 295 295 295 295 295 295 295 295 295 295	50 251 252 92 293 294 94 335 336 Wides	TOTAL 28 6 3 70 78
337 338 389 381 382 383 384 385 386 387 388 389 390 391 392 393 394 395 396 397 398 399 400 401 402 403 404 405 406 407 408 409 410 411 412 413 414 415 416 417 41	76 377 378 No Balls 11 2	TOTAL 29 5 3 1/4 79 80
421 422 423 424 425 426 427 428 429 430 431 432 433 434 435 436 437 438 439 440 441 442 443 444 445 446 447 448 449 450 451 452 453 454 455 456 457 458 459 466 467 468 469 470 471 472 473 474 475 476 477 478 478 478 481 482 483 484 485 486 487 488 489 490 491 492 493 494 495 496 497 498 499 500 501 50	0 461 462 02 503 504 Penalties	11 31 9 5 7 9 81
Wicket Fall 1 for 2 for 3) 3 for 74 4 for 40 5 for 78 6 for 110 7 for 113 8 for 113 Bat. Out Geaves N. Holden & S. Dessman M. MALLA M. M. MILLAN J. FEREINSON STUCKER M-WELSH	9 for 142 10 for TOTAL SCORE	9/143 33 3 5/84 83
N.O.Ballscore A. McMillam A. McMillan A. McMillan A. McMillan J. FERGUSONLO S. TUCKER (9) M-WELSH A. AVSM	R C-CROOK (IL)	ce 34 6 5/86 84
POWLEDS // UK) ACTUAL OVERS BOWLED		
15. ward 0/45 M 0/5 3/1 3/1 3/1 3/1 3/1 3/1 3/1 3/1 3/1 3/1	813	29 38 6 5/40 88
1 2 3 4 5 6 7 8 9 10 11 12 13 14 15 16 17 18 19 20 21 S. WARD Olds M. OK SIN 11 12 13 14 15 16 17 18 19 20 21 2 D. Jukic Oli of oh oh oh oh oh Oli of oh oh oh M. Rahman M. Oh M. M. Off M. OH S. Sharma M. Oh M. M. Off M. OH S. Sharma M. Oh M. M. Off M. OH S. Sharma M. Oh M. M. Off M. OH S. Sharma M. Oh M. M. Oh M. Oh M. Rahman M. Oh M. Rahman M. Oh M.	5 0 0	13 39 1 6/11 89 40 6 7/13 90
3. D. Gibaldi 011 016 016 016 016 016 016 016 016 016	7 0 1	29 41 1 8/117 91 42 6 8/129 92 43 1 8/132 93 15 44 4 8/139 94 45 1 9/143 95
4.6 00 000 200,000 00 000 200 000 200 000 200 000 200 000 200 000 200 000 200 000 200 000 200 200 000 200	8 4 0	43 1 4/152 33
5. Sharma mion mi of of off off		15 44 4 8/139 94 45 1 9/14 3 95
M. Rahman mori 185 - 7 m 1/11 m 1/15	821	12.5 46 96
6. S. bhatia 90000 m 311 1100 1100 250 4124	91111	38 47 98 98
7.		13 9 50 100
8.		Total 4-5
9.	45 8 7	Innings
	/ / / 43 6 /	Time

MATCH	Mycc	· · FU	EMINETON	Played At	Demoi	№ PL Dat	e		OVER TALLY SowlerNo., Wickets&
Round	U_ Grade C. NORTH	Umpire(s)/	MM.V a	pin:	Scores a	t Breaks	العرب عالم المالية الم المالية المالية		1 0 /S 51 2 0 10 52
walle	y FLEMINGTON	let/2nd	Innings of MVC	<u></u>		<u> </u>			3 1 1 1 1 1 1 1 2 2 2
		130/2810	ACTUAL RUNS S	ORED	A CONTRACTOR OF THE PROPERTY O	. HOW OUT	BOWLER	TOTAL	4 2 1 1 S 54 55 55 55 55 55 55 55 55 55 55 55 55
TIME In Out it	a	hat //	The state of the s			CAUGHT	EDBROOK	5	6 2 1 2 8 56
	D. LANSON	442414411				CAUGHT	CROOK	25	7 1 1 37 57 8 3 1 4 2 58
	m. Gaves	141111112414/				CAB	MALLIA	23	9 4 1145 59
	" RAHMAD					CAUCHT	MALLIA	18	1142148 61
	IN NICHOLAS	1124114211/				CHOGHT	MEMILLAN	29	12 3 2 1 4 9 62 13 4 2 5 0 63
, t ₁ 1 2 A (1) (1) (1)	5 THOM AS	4244114114/	in in the second			F 2	007	25	13 4 2 50 63 14 5 2 57 64
	6 SHARMA	1411211262211				NOT	007		1543/61 00
	& JUKIC	· · · · · · · · · · · · · · · · · · ·		and the second s		704	1 30 1		1653/66 66 1743 67 67
	8. STEVEN WARD				Control of the Contro	and the second second			18 S 3 167 68
	9-SACAR BHATIA				the section of the se	See .			19 14 3 75 69 20 5 3 80 70
	10. Dom GIBALDI		3						21 3 84 71
	11 Pater GOLDING			20 20 20		(R 42') Labor E S fa	86		²² 5 3 92 ⁷² 23 3 93 ⁷³
1 1 40 M	8 N 8 B St 52 SQ 54 50	58 5 50 50 60 01 52 £	22 23 24 25 26 27 28' 3 <u>64 65 66</u> 67 60 69 70	74 72 73 74 75 76	77 78 79 8 82 119 100 101 107 12 12 12	B 44 Byes	11	100	24 L 3 9 L 74 25 1 3 100 75
98 120 120 120 120 120 120 120 120 120 120	3 - 05 - 00 - 01 - 22 - 92 - 04 - 05 - 97 - 04 - 05 - 97 - 05 - 07 - 132 - 133 - 135 - 136 - 127 - 138 - 128	98 99 100 101 103 104 10 100 144 142 103 103 103 103 103 103 103 103 103 103	17 148 149 150 151 152 153 154 1	55 156 157 158 159 160 97 198 199 200 201 202	161 162 163 164 165 166 203 204 205 206 207 208	167 168 Leg Byes 209 210		127	26 6 31 いス 76
*169 170 171 172 211 212 213 214	2 173 174 175 176 177 178 179 180 181 4 215 216 217 218 219 220 221 222 223	224 225 226 227 228 229 230 23	31 232 233 234 235 236 237, 238 2 73 274 275 276 277 278 279 280 2	39 240 241 242 243 244 81 282 283 284 285 286	245 246 247 248 249 250 287 288 289 290 291 292	251 252 2 293 294 Wides	3		28 6 4 114 78
253 254 255 256 205 296 297 298	3 257 258 259 260 261 262 263 264 265 8 299 300 301 302 303 304 305 306 307	308 309 310 311 312 313 314 31 350 351 352 353 354 355 356 36	15 316 317 318 319 320 321 322 3 57 358 359 360 361 362 363 364 3	23 324 325 326 327 328 65 366 367 368 369 370	329 330 331 332 333 334 371 372 373 374 375 376	335 336 3 377 378 No Balls	3	TOTAL EXTRAS	²⁹ 34J117 ⁷⁹
379 380 381 38°	J 341 342 343 344 345 346 347 348 349 2 383 384 385 386 387 388 389 390 391	392 393 394 395 396 397 398 39 434 435 436 437 438 439 440 47	99 400 401 402 403 404 405 406 4 41 442 443 444 445 446 447 448 4	07 408 409 410 411 412 49 450 451 452 453 454	413 414 415 416 417 418 455 456 457 458 459 460	3 419 420 0 461 462 Penalties	3.	18	30 2 4 122 80
424 422 423 424 463 464 465 46	4 425 426 427 428 429 430 431 432 433 6 467 468 469 470 471 472 473 474 475	476 477 478 479 480 481 482 48	33 484 485 486 487 488 489 490	91 492 493 494 495 496 7 for	497 498 499 500 501 502 8 for	9 for 10 for	r <u>•</u>	+	32 25/127 82
Wicket Fall 11 Bat. Out	195500 60000 6	FOR GI 4 for 114 REHANNS THOMS	5 for 123 6 for 125 NICHOLAS	7 101	2 0 0		TOTAL SCORE	19145	33 45 12 8 83 · · · · · · · · · · · · · · · · ·
N.O.Bat/score	LANSON CAUCA F GAUCI (4) REHMAN(1)	NICHOLASO NICHOL	AS(1) SWARMA(7)	DOM! ED	4.				1°4 6 2 11 28 1°4
	VLERS 1 2 3	4 5 6 7 8	ALTUAL UVERS	BOWLED 14 15 16 17	18 19 20 21	22 23 24 25	Overs Maiden Wides Balls V	1 1 2	35 45 139 85 36 6 5 43 86
1.	19.0 0 4.4 . 204 L	44.					7	1 2-7	37 5 3 143 87 88
	11004- 1110101010	M21 M1 122127		/ 1/3 1/ 1/ 1/ 1				100	39 89
N. EDBI	14. 12	60 10 100					s a 1 6	9 22	40
2 R G Y	A 5 6 3	70 1 21 5 18 2 30		1700 A				0 22	40 90,
2 R G Y	H- 1 24 6 3	18 - 20 14 - 11 N		Moen e			50113	1 16	41 91 92
2. R.G.Y. 3. C. CR.	A	18 20 14 1 1 1 1 1 1 1 1 1 1 1 1 1 1 1 1 1 1		1700 Ve (17)			50113		41 91
2. R.G.Y. 3. C. CR.	M 24 4 4 6 1 2 1 1 1 1 1 1 1 1 1 1 1 1 1 1 1 1 1	18-30 18-30 113-116 113-116 117-118-114-2115-216	M	Mos ve	46,		5 0 1 1 13	1 16	41 91 42 92 43 93 44 94 45 95
2 R G Y 3 C. CR	10 1 1 1 1 1 1 1 1 1 1 1 1 1 1 1 1 1 1	18-30 18-30 110 110 110 110 110 110 110 1	M	moeve.	40,		5 0 1 1 3 9 2 0 0 6 0 1 0	1 16 2 16 0 29	41 91 42 92 43 93 44 94
2. R G Y 3. C. CR3 4. M. M.F. 5. J. FF	ALUA 613 M. 24 4 16 117 ALUA 61 3 M. 24 14 12 14 RC, V SON 17 12 144 MILLIAN 18 18 18 18 18 18 18 18 18 18 18 18 18	18 - 10 1 1 2 1 1 1 2 1 1 1 2 1 1 1 2 1 1 1 2 1 1 1 2 1 1 1 2 1	M	Moen e to	502		5 0 1 1 13	1 16	41 91 42 92 43 93 44 94 45 95 46 96 47 97 48 98
2. R G Y 3. C. CR3 4. M. M.F. 5. J. FF	MILLAN 2:3 1/92	1/2 M 1/2 1/27 1/2 M 1/2 1/27 1/3 1/3	M	1906 V 6 6 1 9 1	40		S 0 1 1 3 9 2 0 0 6 0 1 0 0 5 0 1 0	1 16 2 16 0 29	41 91 42 92 43 93 44 94 45 95 46 96 47 97
2. R G Y 3. C. CR3 4. M. M.F. 5. J. FF	ALUA 00 013 M 24 14 22 14 12 14 14 14 14 14 14 14 14 14 14 14 14 14	18 - 30 18 - 30 11 - 31 11 - 31 11 - 31 11 - 31 11 - 31 12 - 31 13 - 31 14 - 13 14 - 13 14 - 13 14 - 13 14 - 13 14 - 13 14 - 13 15 - 31 16 - 31 16 - 31 17 - 31 18	M	Moe Ve	45		5 0 1 1 3 9 2 0 0 6 0 1 0 5 0 1 0	1 16 2 16 0 29	41 91 42 92 43 93 44 94 45 95 46 96 47 97 48 98 49 99 50 100
2. R G Y 3. C. CR3 4. M. M.F. 5. J. FF	MILLAN 213 114	13 - 30 14 - 110 17 - 110 17 - 110 17 - 120 18 - 110 19 - 120 19 - 120 10 - 120 10 - 120 10 - 120 11 - 120 12 - 120 13 - 120 14 - 120 15 - 120 16 - 120 17 - 120 17 - 120 18 - 12	M	Moe Ve	500		S 0 1 1 3 9 2 0 0 6 0 1 0 0 5 0 1 0	1 16 2 16 0 29	41 91 91 42 92 43 93 44 94 45 95 46 96 47 97 48 98 49 99

Moonee Valley Thirds

Round 12

February 13, 2021.

Away.

Moonee Valley drew with Parkville District – all cricket called off Friday for five-day Level 4 coronavirus lockdown.

MATCH_FL																													Doude	OVER	Liekote	LY s&Runs
Round _ 1																				t Bro		•						MELAND &	12	v /3	32	
Toss Won By				<u> </u>		_	lst/ 2 %	Ma In	•						UTS .	<u>ce</u>								TER 30_					4	0/4	53	
In Out if U.1	9	BATSME			2222	2211	11/2/1	24 111 111			AL RU	JNS	SCOF	RED	and a second recovery of the Politic Con-	e epikanoo da kalendari ahan ahan ahan ahan ahan ahan ahan aha	·····	2000 Australia (1900-1900)			HOW		-		BOWL			TOTAL	5	0/8		
		SIRKÓ			111221					//										R	OWL	ED		2.	BHA	T14	-	36	7 1	o/11 o/14	57	
	1 H.	HOLLA	10 (c	4	11			11	:											_ <u>L</u>	<u>· · b ·</u>	W	કૃષા	D. AMAA	418	ALD1		34		0/18 0/23	58 59	
	γ,	DOILE		-6	<i>}}</i> 24114}															<u> </u>	Aya	HT	1-10 M	. 0 .	GIBA	LD1	- 1	0	1020	5/29	60	
	5.	Scort	* 1)		111112								***************************************							<u> </u>	<u>14 41</u>	<u> </u>	<u> </u>	J.	אדוויט	וחות		12	113	0/32	62	
	<u>" 3.</u>	FERNA	MDO	1.				-								· · · · · · · · · · · · · · · · · · ·		· · · · · · · · ·		~~		<i>l</i> . ~	1 .		Bhot			15	13 3	0/34	63	
	1 -	BAMP			2113	<u> </u>							· · · · · · · ·							CF	own NGH			· \S.	BHAN	DARI		14	15 3	o /44 o /45	65	
		House			14216	112			s:**													of			sut		_		165	0 /48 0 /49	66 67	
	° S	Robin	noon		440	113																100	+		out			20	186	0/50	68	
	9.			_																_								·		o 159 o 160		
	10.			_																								· ·	21 4 5	2/68		*****************
A 2-2 A 5	11.	<u> </u>	- 18' .13		150 190	1740-	10 20	212	<u>مود مو</u>	24 26	- 20	7 -00 -	-99- 30	.219	32/	36/ 35/	38 37	38	20 40	_41_ 4	<u></u>	- 14	12			<u> </u>	_			2 /71 2 /77	73	
13 44 40 10 17 85 26 67 88 69	-18 49 54 -90 -91 91	9 9 94 91	9 9	28	26 196 196 196 196 196 196 196 196 196 19	50 ,58° 21 192	64 62 103 104	63 6 105 40	485 9107	66 67 106 109	110		-21- 720 -24- 134	73 7 115 11	4-75-4	70 JA 16 JJ0	20 70 20 121	182 12	31 - 82 - 22 - 124 -	-89 g 125 12	Bye	s /			*.		4		24 6	2/79	74	
127 129 129 160 131 160 170 171 172 173	102 123 13 174 175 176	4 135 128 129 6 177 178 179	180 139 9 180 181	182	141 142 14 183 184 18	43 144 85 186	145 146 187 188	147 148 189 198	8 149 0 191	150 151 192 193	152 15 194 19	3 154 5 196	155 156 197 198	157 15 199 20	8 159 1 0 201 2	60 161 02 203 2	162 163 204 205	164 16 206 20	55 166 07 208	167 16 209 21	8 Legi	Byes					2	128	26 6 3	2 /83	76	
211 212 213 214 215 253 254 255 256 257 205 206 207 208 209	216 217 218 258 259 268 200 201 202	8 219 220 22 ⁻ 0 261 262 263	1 222 223 3 264 265	224 2 266 2	225 226 22 267 268 26	27 228 : 69 270 :	229 230 271 272	231 23	2 233 ; 4 275 ;	234 235 276 277	236 23 278 27	7 238 9 280	239 240 281 282	241 24	2 243 2 4 285 2 6 227 2	44 2 45 2 86 287 2	246 247 288 289	248 24	19 250 91 292	251 25 293 29	Wide		11211		.,	. 1	6			2 /86		
337 338 339 340 341 379 380 381 382 383	342 343 344 384 385 386	2 303 304 303 4 345 346 347 5 387 388 389	7 348 349 9 390 391	350	351 352 35 393 394 39	53 354 3 95 396 3	355 · 356 397 398	357 356 399 400	3 359 3 0 401 4	360 361 402 403	362 36 404 40	3 364 5 406	365 366 407 408	367 36 409 41	8 369 3 0 411 4	26 329 3 70 371 3 12 413 4	172 373 114 415	374 37 416 41	75 376 17 418	377 37 419 42	No E	Bails	III				3	TOTAL EXTRAS		2/91		
421 422 423 424 425 463 464 465 466 467	426 427 428 468 469 470	3 429 430 43° 0 471 472 473	1 432 433 3 474 475	434 4	435 436 43 477 478 47	37 438 · 79 480 ·	439 440 481 482	441 442 483 484	2 443 4 4 485 4	444 445 486 487	446 44 488 48	7 448	449 450 491 492	451 45 493 49	2 453 4 4 495 4	54 455 4 96 497 4	56 457 98 499	458 45 500 50	59 460 01 502	461 46 503 50	Pena	alties	-					12	30 6 2	2 /93 3 /93	80	
Wicket Fall 1 for 66	>	2 for 68	3	for 9	3	4 fo	r 93		5 for			6 for		•	7 for		8 fc	or		9 fc	or		10	for	-	TOTAL	. 5/	/	326 4	1/97	82	
N.O.Bat/score N. SIR	LAND KO (23)	P. DOYLI	E A	1.50	1RBO COTT (w) <u>5.</u>	S COT FERNA	T NDa(c) FE	MPTO	100/s	Te Ue	man 11 (al	yo					:						- \$	SCORE		143	34 6 5	1/98	84	
BOWLER		1 2	3 4	4	5 6	3 7	8	9	A 10	CTU/	AL OV	ERS	BOM	LED	6 17	18	19	20	2 1	22	23	24	25	Overs Ma	aiden Wide	No Balls	Wick.	Runs	3575	103	85 86	
1. Taxa 11:	0 865500	1:00	26	2 ?	22.10	5 31	2							\overline{A}		T_{z}								7	<u> </u>		0	71	37 757	100	87	
Josn No		2	126	0; :	2: 23	2 20	6				+	$\overline{}$	+	+	+						_			/ 1	0	6	6	166	38 5 5 39 7 6	/m :/113	88	
2 SWAR	D	2 M	52	4	2: 03 15 1	3/	1/		4		4	4	4	4	4	1/				4	4		4	Ь	1			18	40 5 6	6111	90	
3. S. SHA	RMA	1.3	** * •	5	174	1													/.				2	5 0)		0	14	42 1 B	/121	92	
11	ALDI		4								4													3	0 1	"2	7	18	4376	/129 5/140 5/143	93	
5. D- Jul	KI C	·1. · W		16	NO M	6 🔀		1							1									6	1 5		Ø	20	45 2 6	2/143	95 96	
6. S. BHANI)ARI	2	11.2	7	M	2	3 11/16	XI											/					9 !	1		2	20	48		98	
S. BHAT	IA	213 4	X···	5	بمدهأ بوه	v.18	13.2	42.2	4						4									٦ '	1	•	2	21	50		100	
8.			\ <u>\</u>												4/	//													Total Over	1 4 s	5	
9.						//	//									//								45	4		Ь	137	Innin Time	igs		

Round	13 Gra				2000 2000 2000 April 4400 Was Ober Ares			Scores	RESCEVEI	•	1		BowlerNo.,Wickets8
			_	_	nnings of _ mc	DNL1 VOI				NAME AND ADDRESS OF THE PARTY O			2 21116 52
projectopioni proping processor	· · · · · · · · · · · · · · · · · · ·	BATSMEN	~ ~ · · · · · · · · · · · · · · · · · ·	- WAIIU II	S				E SALA ALEG	The state of the s	B & Ban kar	Wife Art Size &	3 1 11 16 53 -4 2 1/17 54
	out if U.19			enne na varanta es anagone esta (vivagan), tobo esta vivab est. Anagolika esta de alemen	AUIUALK	UNS SCORED	PN VSHI PROBLEM CONTRACTOR CONTRA	et for the title of the control of t	HOW OUT		NLER	TOTAL	5 2 1 1 8 55
	1 10	GAUCI	44// 112144						CAUGHE	CHI		8	7 1 2 34 57
	2.0.1	LAUSON						WWW.	BOWLED	CH	1487	B	8 2 2/36 58
-	3. S . 1	MARCINHE	11411217						BowLED	CH	A W	15	9 1 2 40 59
	4. 0.3	TUKIC	21111	·					CAUGHT	Do	14	6	10 2 2 42 60 11 1 WM
	5. B	THOM AS	4112//	act.					CAUGHT		SER	8	12 4 M 62 13 3 M 63
	6. S .	BUATIA	44//						LBW	SA	GER	8	144 3/48 64
	7	BARD	1111242	· }}					LBW	Do.	1LE	12	15 3 3150 65
	8. 5	SHERMA	1//						CAUGHT	Dor		1	17 3 WM 67
	9. 3.	NORSETT	CR 2411411	11/1 >>		The state of the s			CAUCH T		ANDO	15	18 45 62 68 19 3 M 69
	1 1+0	GIBALDI	1	\mathcal{Y}					CAVGHT	CHIR			20 4 6 6 6 4 70
		GO LDING	unti					NOT				8	21 3 7/65 71 22 4 7/66 72
	4 5 6 7 1	161	3 14 AS AS A	W 10 21	22 20 21 25 20 CM	97 28 2 9 30 31	02 00 24 86 Th	N 37 60 39 40	Byes 12		3	- 0	23 7/67 73
127 128 129	88 80 90 91 N	94 95 5	9 140 141 142 143	102 103 104 105	106 107 108 109 110	111 112 113 114 115	116 117 118 119 1	10 121 122 123 124	125 126		3	_	24 5 7 68 74 75 75
169 170 171	172 173 174 175 176	5 177 178 179 180 18	1 182 183 184 185	186 187 188 189	190 191 192 193 194	195 196 197 198 199	200 201 202 203 20	4 205 206 207 208	167 168 Leg Byes				26 5 7/78 76
253 254 255	214 215 216 217 218 256 257 258 259 260	3 219 220 221, 222 22 0 261 262 263 264 26	3 224 225 226 227 5 266 267 268 269	228 229 230 231 2 270 271 272 273 2	232 233 234 235 236 274 275 276 277 278 .	237 238 239 240 241 279 280 281 282 283	242 243 244 245 24 284 285 286 287 24	6 247 248 249 250 8 289 290 291 292	251 252 293 294 Wides		3		2738/79 77
295 296 297 337 338 339	298 299 300 301 302 340 341 342 343 34/	2 303 304 305 306 30 1 345 346 347 348 34	7 308 309 310 311 9 350 351 352 353	312 313 314 315 3 354 355 356 357	316 317 318 319 320 :	321 322 323 324 325 363 364 365 366 367	326 327 328 329 33	0 331 332 333 334	335 336 377 378 No Balls 1151			TOTAL	28 5 8/80 78
379 380 381	382 383 384 385 386	387 388 389 390 39	1 392 393 394 395	396 397 398 399	100 401 402 403 404	105 406 407 408 409	410 411 412 413 4	4 415 416 417 418	419 420 NO Balls		8	EXTRAS	
401 422 423 463 464 465	424 425 426 427 428 466 467 468 469 471	3 429 430 431 432 43 3 471 472 473 474 47	3 434 435 436 437 5 476 477 478 479	438 439 440 441 4 480 481 482 483 4	142 443 444 445 446 4 184 485 486 487 488	147 448 449 450 451 189 490 491 492 493	452 453 454 455 49	6 457 458 459 460 8 499 500 501 502	461 462 503 504 Penalties			15	30 5 8/86 80
Wicket Fall	1 for 8	2 for 37	3 for 2 2	4 for 6 4	5 for S 14	6 for 6.3	7 for 6 4	8 for 79		for 108			9/86 81
Bat. Out	GAUCI			THOMAS			SHARMA	WARD		OSH M	TOTAL	1	32 5 9 8 2 83
	(a) LOSSAN 9		JUKIL	J3816. (6	BHATIALO	WAR (a)	WARNS	NISO CETTER	3) NURSETTER (4) F	ede 6	SCORE	108	33 9 92 83 34 5 9 94 84
	WLERS			7 0 00 00	ACTUAL O	/ERS BOWLED			_		No	1	35 3 9 1 9 4 85
		4400 LE 10 10 10	4 5 6 144-12/3 - ° ° ° ° ° ° ° ° ° ° ° ° ° ° ° ° ° °	/ 8 9 	10 11 12			19 20 21	22 23 24 25		Vides Balls W	rick. Runs	35 3 9 9 9 85 36 5 9 9 5 86
" B. CH	14PW	19 110 116	2136 2136 VM	2133 200 41		Fi				9 2	16 4	1 40	3/4/4/47 8/
2		112		1 1 1	19/		<u> ካ</u>						38 5 4/101 88
5.FE	CHARD		10/11/13				, ve			6-2 -		1 14	39 2 9/103 89 40 5 9/107 90
$\alpha \mathcal{Q} \cdot \mathcal{J}^{-\varepsilon}$	MIE			Hw. 2 X			192			9 5	, 11	2	41 2 10/108 91
1.20	100	W 3 WW	M 123 214	MII WIN M			$\triangle \Box$	1		9 5	1 "- 3) / /	42 92
4 S.SX	YEER .	M 2 WM			1111			Y		7 2		21	43 93
5.		00100001000	3 3 3 3 3 3	11. 23 11.01 +1.				No.		1.			45 95
	38KO	01 04 015	06 07 04	<u>विविवाम वि</u>						0 0		9 18	46 96
2.4	ACTIMAS									2 3 7 1 1 1 1 1 1 1 1 1 1 1 1 1 1 1 1 1 1			47 97
6.	~· · · · · · · · · · · · · · · · · · ·				+				<u> </u>				49 99
6. Z. (7.				1 1 1 .	1 / / / /	////		///	1/1////				50 100
6. Z. (7.	Timz				 / 				 				
6. Z. (7.													Total 40.2

MATCH	INDIOGS	V	MOONEYVALLO	Y Played At CKA	U ORD 6	evolDat	29/2/21	OVER TALLY
Kound - L	Grade C.NERTH	Umpire(s)_ 0 <u>-</u> <u>@</u>	MHUD MUT MIC	HAEL NIMOGN S	ores at Bre	aks		BowlerNo., Wickets&
Toss Won By _ J			Innings of _ INDIS		ores at bre	.411.5		220/6 52
TIME Age, In Out if U.19	BATSMEN		ACTUAL RUNS SC		· .	HOW OUT		3 1 0/8 53 4 2 0/4 54
1.	L. VIRK	2222111	11211311121211				BOWLER TOTAL	° 0/16 °
2.	V. BHUTANIT					Congret + B	5. 8horn 1 46	
3.	P. JANAPALEDDY		3 5			montrokic	5. Bhanda1 25	82 0/26 58
- 4.	C.MANI	1 7 >				ng st	5. Bhondae 8	916/31 59
5.	R. shidani	2114111112142	2			inght ocum	5. Shonday 1	114 0/35 61
6.	U VARTAK	4121			Ca	whit	5-8horma, 22	13 4 0/4, 63
7.	Azhar AHMOD		77	77	50	rout	05	2 145 1/4/ 64
8.				······································		augut.	S. Sharra 02	15 4 1/44 65 16 5 1/44 66
9.	PHINNICAR						05	174 1/48 67
10.	ander SINGH	21 \		77		BW	Sward 00	19 4 1/51 69
11.	Asecta Kuma		**	1)	Bou	on hotot	S. Ward 03	20 5 1/51 70 21 3 1/54 71
+ 2 8 5 6	5. Stac SHETTY		28 28 26 28 26 27 and	<i>7</i> × × × × × × × × × × × × × × × × × × ×	NOT 33-	,	03	22 5 2/55 72
85 00 07 86 96 96 12/ 12/ 120 120 120	40 50 50 50 50 50 50 50 94 50 00 00 00 00 00	07 98 59 66 81 62 68 -09 165 164 102 103 104 105	65 66 M 68 60 70 71	70 74 75 76 77 78 8	9 P 8 P	Byes & ICLL	6 723	- ²³ 3 2 55 ⁷³ - ²⁴ 5 3/59 ⁷⁴
169 170 171 172 173 174 1 211 212 213 214 215 216 1	33 13 136 137 138 139 140 75 176 177 178 179 180 181 182	141 142 143 144 145 146 147 183 184 185 186 187 188 189	148 149 150 151 152 153 154 155 18 190 191 192 193 194 195 196 197 19	66 157 158 159 160 161 162 163 164 18 199 200 201 202 203 204 206 206	124 125 126 165 166 167 168	Leg Byes		25 3 3/59 75
253 254 255 256 257 258 2 295 296 297 298 299 300 3	59 260 261 262 263 264 265 266 01 302 303 304 305 306 207 200	225 226 227 228 229 230 231 2 267 268 269 270 271 272 273 2	232 233 234 235 236 237 238 239 24 274 275 276 277 278 279 280 281 28	10 241 242 243 244 245 246 247 248 12 283 284 285 286 287 288 289 290	249 250 251 252 249 292 293 294	Wides IIII	4	26 5 3/59 76 27 3 3/59 77
337 338 339 340 341 342 3 379 380 381 382 383 384 3	3 344 345 346 347 348 349 350 35 386 387 388 389 390 391 302	351 352 353 354 355 356 357 3 393 394 395 396 397 399 393	316 317 318 319 320 321 322 323 32 358 359 360 361 362 363 364 365 36	4 325 326 327 328 329 330 331 332 6 367 368 369 370 371 372 373 374	222 224 205 204	No Bails	1 TOTAL	28 5 3/6 78
421 422 423 424 425 426 43 463 464 465 466 467 468 4	27 428 429 430 431 432 433 434 49 470 471 472 473 474 475 476	435 436 437 438 439 440 441 4 477 478 479 480 481 482 483 4	00 401 402 403 404 405 406 407 40 42 443 444 445 446 447 448 449 45 84 485 486 487 488 489 490 491 491	8 409 410 411 412 413 414 415 416 0 451 452 453 454 455 456 457 458	117 418 419 420	Penalties	S EXTRAS	3063/6680
Nicket Fall 1 for 4/ Bat. Out V. Khaf	2 for 55 3 for	55 4 for 108	5 for 182 6 for 119	2 493 494 495 496 497 498 499 500 7 for US 8 for	01 302 303 304		14	31 3 3/68 81
N.O.Bat/score (. V/18/	L. V. B. L.	Mani Riamotona Vikk Livish	L. Vish Azlo	· WV	به بي	Soh.	TOTAL 9 137	32 6 3/68 82 33 3 3/2 83
BOWLERS	306		ACTUAL OVERS BOW	uth Kedar le	Ear 1	relat	OCONL CC	34 6 3/22 84
C	2: 2: 12-21:	5 6 7 8 9	10 11 12 13 14	15 16 17 18 19 20	21 22 2	23 24 25 Overs	Maiden Wides Balls Wick. Runs	34 6 3/33 84 35 3 3/8 1 85 36 6 3/89 86 37 5 5/93 87 38 6 3/101 88
S. WARD	0/2 0/4 0/9 0/13	2018 0126 129 3351				8	0 2 3	37 5/92 87
S. SHARM	9 214 017 010 0112	0/16 0/18 470 470 470				a	41.	392510889
D. Jukic	0/0	वि । । । । । । । । । । । । । । । । । । ।				a	A	40 1 5 [16 90
~	000 110 200 · 2 ·	5 6 7 8 9 1 411		44444		1/19	3 - 23	39 2 5 10 8 89 40 1 5 1 1 6 90 41 2 6 1 6 91 42 1 2 12 6 92 43 2 5 1 2 8 93
I. DIENN	1 0/2 0/5 0/9	0/10				1 5	1 - 10	43 2 8 /12 8 93
S- 15 HANDA	Ri 3/4 1/4 M 1/6	M 2/3 111 40 2/10				9		44 1 7 /130 94 45 2 9 1 3 4 95
S. BHATIO	٩ ١٠٠ ١٠٠ ١١٠	43					4 3 13	46 96 47 07
O DITITIO	1 91 19 0/3 0/11	910/		44444		5	1 - 19	48 98
						1111		99 50 100
· ·							131	Total 4-5
						43	9 8	
						45	9 8	Innings *** Time

MATCH MEDINEC VALLEY V INDIGOS Played At CRAWFORD OVAL Date 27/2/2021 **OVER TALLY** BowlerNo..Wickets&Runs Scores at Breaks 10-1 Round 14 Grade C. NORTH Umpire(s) 20-1 Toss Won By _____ Ist/2nd Innings of _ Mocree VALLEY 10-7 20-7 BOWLER ACTUAL RUNS SCORED BATSMEN 10-11 | thinnin KUMAR 20-13 CAUGHT D. LAWSON 22212111421441 10-16 CAJGHT VIRX 20-22 M. GAUCI 6 1 10-23 Varkak LBW M. Rehman 20-24 LBN 0 / 21)> VIRK 10-26 M. Nichols 20-36 Cayont Ruman B. Thomas 10-39 3 0-39 1. SINGH CAUCHT 6 | Denny 13-39 out Run 7. S. Bhandari 33-42 17 13-44 18 3 3-48 5 Bruled 8 S. Sharma 1. SWGH 19 44-48 6 2035-447 9 D. SURE JUKIC 2) CAUGHT 23 5 - 49
21 4 5 - 49
22 3 6 - 50
23 4 50
24 3 56
25 4 56
26 3 60
27 4 6 3
28 5 6 4
29 4 6 7
30 6 7 6
51 5 7 1
32 6 7 8
33 5 (- 70 RO 105 WARD NOT 007 BHATIA. 6 for 49 7 for 78 9 for 8 4 for **49** TOTAL Bat. Out LAVSON GAUCI (Chol's Rehman Thomas Bhandar S Slavma DVKIC N.O.Bat/score GAUCI (30) Rehman (0) Rehman (1) Thomas (3) Denny (0) Denny (1) Denny DEWNY BOWLERS

1 2 3 4 5 6 7 8 9 10 11 12 13 14 15 16 17 18 19 20 21 56-78 83 DUKK Wardy DENNY **SCORE** BHATIA Overs 2 22 L. VIRK 120/505 \mathcal{O} 2 C. MANI 7 0 A. KUMAR 6 U. Vartak 2 BHUTINI 3.3 10 1. SINGH Total 34.3 Overs 82 34.3

MATCH MODNEE			PREVILLE								_ Dat	e /	13/	21	-j	Bowle	OVER TA	ALLY kets&R
Round S Grad		Umpire(s)			10			Scores	at Brea	ıks			· -			¹ 1	51 52	
Toss Won By Musice	BATSMEN	(Ist)				<u>х</u>		_ ``								3 1	53	
in Out it 0.19	GAUCI	114 >>	ACTO	AL RUNS S	CORED	and the state of t			CAN	OW OUT			OWLER		TOTAL	5 1 1		
l 1 10.	•	12222121212	211122	37					angl	SHT BEHI	00		RAJ		<u>b</u>	6 2 i	21 57	
	AWSON	14457		-					caugi		* . •	Deu			29	8 2	25 ⁵⁸	
4. 1	SHARMA DENNY	22212122	421124	22177	10				+		8 X X					1, 4	33 60	
5. M	ANTHAN WA	3-221221	77	//	and the second s	and the second s			caus	N. T.			2ama buka		34 12	124	40 62	
6. 9.	WIL BHAJOHR	12-12911122	1, 3							WLED		····	ARAT		10	13 3	1 4 763 2/4 N64	
7, P). Jukic	124141114				,				UGHT			RAJ		16	15 3	37 S\ 65	
	ARDI		-80							BW			RMA		0	1733	158	
9.	AGAR BHATH	1 >>								Lfw			ARA		1.	18 43	762 68 C U 69	
10.	ONY GLEGON	22									No	7,0	WT		4	2063	76 70	
130 - GIBALOI 11. M.	ind vo							107.	C+	B		BAL	ADA	3	0	22 7 3	1,7872	
42 44 45 46 47 (8) 49 30 VSJ 86 87 88 80 30 31 92	W 52 53 B 55 55 55 55 55 55 55 55 55 55 55 55 5	5 57 58 59 60 61 10 0 99 100 MJ 102 103	2 63 64 (85 66 67 105 105 105 105 105 105 105 105 105 105	68 69 70 71 10 141 112 113	30 - 31 - 30 72 73 - 74 144 - 115 - 116	- W	× 60 +	30 30 4 50 00 10		Byes \	(1'			3 -		24 & 3	182/4	
169 170 171 172 173 174 175 176	125 126 137 188 169 177 178 179 180 181 18	0 147 142 148 145 14 2 183 184 185 186 187 18	8 189 190 191 192 193	152 453 154 155 194 195 196 197	156 157 158 198 199 200	3 159 160 1 0 201 202 2	61 162 163 03 204 205	164 165 16 206 207 20	8 209 210	Leg Byes						25 5 3 26 Z 3	19575	
253 254 255 256 257 258 259 260 295 296 297 298 299 300 301 302	219 220 221 222 223 22 261 262 263 264 265 26 303 304 305 306 307 30	4 225 226 227 228 229 23 6 267 268 269 270 271 27 8 309 310 311 312 313 31	0 231 232 233 234 235 2 273 274 275 276 277 4 315 316 317 318 319	236 237 238 239 278 279 280 281	240 241 242 282 283 284	2 243 244 2 4 285 286 2	245 246 247 287 288 289	248 249 25 290 291 29	200 201	Wides #		1		9		27 7 3	10177	
337 338 339 340 341 342 343 344 379 380 381 382 383 384 385 386	345 346 347 348 349 350 387 388 389 390 391 390	0 351 352 353 354 355 35 2 393 394 395 396 397 39	6 357 358 359 360 361 B 399 400 401 402 403	362 363 364 365 404 405 406 407	366 367 368 408 409 410	369 370 3 411 412 4	71 372 373 13 414 415	374 375 376 416 417 418	6 377 378 3 419 420	No Balls	Hil			7 .	TOTAL EXTRAS	29 7	10779	
421 422 423 424 425 426 427 428 463 464 465 466 467 468 469 470	429 430 431 432 433 434 471 472 473 474 475 476	4 435 436 437 438 439 44 6 477 478 479 480 481 48	0 441 442 443 444 445 2 483 484 485 486 487	446 447 448 449 488 489 490 491	450 451 452 492 493 494	453 454 41 495 496 41	55 456 457 97 498 499	458 459 466 500 501 502	2 503 504	Penalties			-		19	31 4 3	1 00 80 81	
Bat. Out Lawson	Sharma (4)	50 4 for 10 (24) I De				for 149 WAKDY		or 149)+ Julic		154 BMATIA	10 for /		TOTA	\L	سوسا	3263/	82	
V.O.Bat/score Lawson (ie)	Chuson (1)	Denny Man	thin solvi	nan Su		ข. ว		5. BHAZ	ia 7	-quelson	7-9	LERSON	SCOF		155	3465	// 25 ⁸⁴	
BOWLERS	1 2 3 4	5 6 7 8	9 10 11	L OVERS BO 12 13 14		6 17	18 19	20 21	22 2	23 24	25 Ove	rs Maiden	Wides Balls	s Wick.	Runs	36 6 S	25 85 125 85 B2 86	
BALARAJ	1 2 3 4	1 113 16 18 X	M								8.5	5 3	78	. 5	18	37 7 S	B2 86 133 87 135 68	
SHARMA	4 7 a	4 10 A 12 4	X						17.		9	1	£ .		36	³⁹ 1 5	/138 ⁸⁹	
PEVT !	21 223 12 23	0									5	0	k ,			1 2 6	147 90 [49 91	
ASOKAN :	24 2 2 2 2 2 2 2 2 2 2 2 2 2 2 2 2 2 2	AT (IV													22	" 2 7	149 32	
QUALAC	3 6			444		14	4		1/1/	44.	3	0	<i>i</i> .		Z	43 1 7 (44 2 7	154 94	
S. Hodges	1, 43,, 2, 24 7 u, 2, 24 1, 1, 2, 2	1 / 1 / 2 / 2 / 2 / 2 / 2 / 2 / 2 / 2 /		444	1///	1//	4/			44	4	0	, ,	0	ιζ	46	96	
RAMA.T	100	9 96 2	34			1/1/	//			44.	9	0			34	48	97 98	
2. Sambultar	1 12	1 1 2 1 1 1 1 1 1 1 1 1 1 1 1 1 1 1 1 1									1	1				49	99	
	7 7 7 0					 					-	· •	•		12	-		<u></u>
				444						44	$\left\{ \right\} -$				Į.	Total Overs		•
					1//	1/1/					44	53		10	152	Inning Time	s	

MATCH PARKVILLE DISTRICT , MOONEE VALLEY Played At MG SMITH OVAL Date 06/03/21 **OVER TALLY** BowlerNo..Wickets&Runs 1 0/3 2 0/6 1 0/8 Round 15 Grade - Nonth Umpire(s) LYNN MUFARLANE-SMITH Scores at Breaks Toss Won By MOBILE VALLEY (ISTY 2nd Innings of PARKVILLE DISTRICT 4 2 0/9
5 1 0/10
6 2-0/13
7 1 0/13
8 2 0/15 HOW OUT BOWLER ACTUAL RUNS SCORED BATSMEN TIME Age, ()uf if U.19 T. DINNY ROWLUD 3212212 SCKARTHIK _W002 2321 >> LBW 7 DISMNY S. HODGES 10/17 12111 77 Bowled I. Denny T. DEV TR D. GI BALDI 1 1 9/20 12 8 1/21 13 1 1/24 ROWLED R. THIRDWOO C. DENNY BOWLED. S. ASOKAN 221134118/2224126 >> 8 1/25 4 1/30 Cought & DENDY S. Bhatia S. SHARMA LBW I. Denny 272231421222 82/31 A. AMBASH? Caught & Bow = D. Jukic 42/33 N. BALARAJ 82/40 2-12-1 A KUMBAR 83/43 S. Bhandar Bowled 1111 10. R. Jambulkan 4 4/52 Bould

| 11. G. Whiles
| 12. | 13. | 14. | 15. | 16. | 17. | 18. | 19. | 18. | 18. | 18. | 18. | 18. | 18. | 18. | 18. | 18. | 18. | 18. | 18. | 18. | 18. | 18. | 18. | 18. | 18. | 18. | 18. | 18. | 18. | 18. | 18. | 18. | 18. | 18. | 18. | 18. | 18. | 18. | 18. | 18. | 18. | 18. | 18. | 18. | 18. | 18. | 18. | 18. | 18. | 18. | 18. | 18. | 18. | 18. | 18. | 18. | 18. | 18. | 18. | 18. | 18. | 18. | 18. | 18. | 18. | 18. | 18. | 18. | 18. | 18. | 18. | 18. | 18. | 18. | 18. | 18. | 18. | 18. | 18. | 18. | 18. | 18. | 18. | 18. | 18. | 18. | 18. | 18. | 18. | 18. | 18. | 18. | 18. | 18. | 18. | 18. | 18. | 18. | 18. | 18. | 18. | 18. | 18. | 18. | 18. | 18. | 18. | 18. | 18. | 18. | 18. | 18. | 18. | 18. | 18. | 18. | 18. | 18. | 18. | 18. | 18. | 18. | 18. | 18. | 18. | 18. | 18. | 18. | 18. | 18. | 18. | 18. | 18. | 18. | 18. | 18. | 18. | 18. | 18. | 18. | 18. | 18. | 18. | 18. | 18. | 18. | 18. | 18. | 18. | 18. | 18. | 18. | 18. | 18. | 18. | 18. | 18. | 18. | 18. | 18. | 18. | 18. | 18. | 18. | 18. | 18. | 18. | 18. | 18. | 18. | 18. | 18. | 18. | 18. | 18. | 18. | 18. | 18. | 18. | 18. | 18. | 18. | 18. | 18. | 18. | 18. | 18. | 18. | 18. | 18. | 18. | 18. | 18. | 18. | 18. | 18. | 18. | 18. | 18. | 18. | 18. | 18. | 18. | 18. | 18. | 18. | 18. | 18. | 18. | 18. | 18. | 18. | 18. | 18. | 18. | 18. | 18. | 18. | 18. | 18. | 18. | 18. | 18. | 18. | 18. | 18. | 18. | 18. | 18. | 18. | 18. | 18. | 18. | 18. | 18. | 18. | 18. | 18. | 18. | 18. | 18. | 18. | 18. | 18. | 18. | 18. | 18. | 18. | 18. | 18. | 18. | 18. | 18. | 18. | 18. | 18. | 18. | 18. | 18. | 18. | 18. | 18. | 18. | 18. | 18. | 18. | 18. | 18. | 18. | 18. | 18. | 18. | 18. | 18. | 18. | 18. | 18. | 18. | 18. | 18. | 18. | 18. | 18. | 18. | 18. | 18. | 18. | 18. | 18. | 18. | 18. | 18. | 18. | 18. | 18. | 18. | 18. | 18. | 18. | 18. | 18. | 18. | 18. | 18. | 18. | 18. | 18. | 18. | 18. | 18. | 18. | 18. | 18. | 18. | 18. | 18. | 18. | 18. | 18. | 18. | 18. | 18. | 18. | 18. | 18. | 18. | 18. | 18. | 18. | 18. | 18. | 18. | 18. | 18. | 18. | 18. | S. Rhandari 8 6/52 36/58 25 3 6 6 4 26 8 6 6 4 27 3 6 6 6 28 5 6 7 1 29 3 6 7 80 30 5 6 8 6 31 3 6 7 8 6 32 7 7 8 9 33 9 7 7 9 9 34 5 7 7 10 10 298 299 300 301 302 303 304 305 306 307 308 309 310 311 312 313 314 315 316 317 318 319 320 321 322 323 324 325 326 327 328 329 330 331 332 **EXTRAS** 6 for 52 7 for 8 6 8 for 101 5 for 52 4 for 43 3 for 40 TOTAL Bat. Out S. HODGES S.KARTHEK Q. THIRU S. ASOKAN T. Der TR A. Ambeshy NoBalangi (21) R. Jambhallan (7) S. Sharma (4) S. Sharma (4 110 **SCORE** 5 7 8/10/ 6 6 9/103 Overs Maiden Wides Balls Wick. ACTUAL OVERS BOWLED
0 11 12 13 14 15 **BOWLERS** 79/104 S. WARD 38 69/107 39 7 10/100 S. SHARMA 1 M. VOH 18 2 D. GIBALDI D. Jukic S. BHATIA Total Overs 38.5 0 I. DENNY 5 10 110

ROUND BY Grade C NONTH Umpire(s) & MILL ANNAKIS V WEEKARARAT NE Scores Toss Won By MVC Ist/2nd Innings of MVC In TIME Age, BATSMEN ACTUAL RUNS SCORED	at Breaks 9/131 2:36	000		Mondortho Mickels China
		1.,		BowlerNo., Wickets & Runs
TIME Age, BATSMEN ACTUAL RUNS SCORED			′	² 2 0 4 ⁵² ³ 4 0 10 ⁵³
in Out [if U.19]	HOW OUT	BOWLER	TOTAL	- 4 2 0 1S 54 - 5 1 0 20 55
1. R. SHARMA 154211//	STUMPED	MOLSTOCK	17	6 2 0 2 56
2 M. REUMAN	BONLED	GYA	1	7 1 0(28 57 8 2 N M 58
3. B. THOMAS	BOLLED	HOLSTOCK	O	93 1 129 59 -102 1 133 60
4.1.DENN7 444C11211122444/	CAUGHT	SHELDON	43	1113 147 61
5. D.JOKIC 141142	CAUGHT	EDBROOK	13	126 25 x 62 13 3 2 5 x 63 14 6 2 6 2 6 4
6. M. NICHOLAS LYLY2	BouLED	EDMONDS	12_	146 2 62 64 153 2 63 65
7. S. WARD 464/	CAUGHT	20 NOM CE	14	16 6 3 64 66
8. S. BHATIA	BOWLED	MALLIA	1	1 3 3 (S) 1
9. M. BRATTON 2	MOT	700	2	19 (69
10. D. GIBALDI	LBW.	2 Anom Ca	0	20 2 3 6 3 70 21 5 4 1 72 71 22 2 772
11. M. VO	NOT 944121	0·VT	ව	22 M /2 73 73
10 11 15 16 17 18 19 19 19 19 19 19 19 19 19 19 19 19 19	+ 128 428	R		24 2 M 74
169 170 171 172 173 174 175 176 177 178 179 180 181 182 183 184 185 186 187 188 189 190 191 192 193 194 195 196 197 198 199 200 201 202 203 204 205 206 207 208 211 212 213 214 215 216 217 218 219 220 221 222 223 224 225 226 227 228 229 230 231 332 233 234 235 236 237 238 239 240 241 242 243 243 244 245 246 247 248 240 245	5 167 168 Leg Byes Leg Byes		103	26 2 M 76 76
253 254 255 256 257 258 259 260 261 262 263 264 265 266 267 268 269 270 271 272 273 274 275 276 277 278 279 280 281 282 283 284 285 286 287 288 289 280 281 282 283 288 280 281 282 283 284 285 286 287 288 289 280 281 282 283 284 285 286 287 288 289 280 281 282 283 280 281 282 283 283 283 283 283 283 283 283 283	0 251 252 2 293 294 4 335 336 Wides \(\textstyle \text	15		275 4 102 77 28 3 4 104 78
379 380 381 382 383 340 341 342 343 344 345 346 347 348 349 350 351 352 353 354 355 356 357 358 359 360 361 362 363 364 365 366 367 368 369 370 371 372 373 374 375 376 379 380 381 382 383 384 385 386 387 388 389 390 391 392 393 394 395 396 397 398 399 400 401 402 403 404 405 406 407 408 409 410 411 412 413 414 415 416 417 418 421 422 423 424 425 426 427 428 429 429 429 429 429 429 429 429 429 429	5 377 378 No Balls	4 2	TOTAL EXTRAS	29 1
	9 461 462 2 503 504 Penalties	0	28	31 4 81
	9 for 127 10 for GIRALD 1	TOTAL	0/121	32 7 5 112 82 33 44 5 122 83
N.O.Bat/score STARMA(3) SHARMA(3) DEANT (22) ACCOUNTS NICHOLAS(2) WARD (10) WARD (14) BRITTON (0)	(c) 8 R1770 N(s)	SCORE	4/15/	33 4 5 122 83 34 7 6 12 9 84 35 3 WM 85
BOWLERS 1 2 3 4 5 6 7 8 9 10 11 12 13 14 15 16 17 18 19 20 21 1	22 23 24 25 Ove	ers Maiden Wides Balls Wick	k. Runs	1367 WM 86
N. COBROOK -3 9 M 14 WM	5		15	37 3 9 3 87
1 K. GYA 1 1 1 6 1 9 m miles M m m		75101	15	39 89 40 90
R. CYA 3 M. NALLIA MIG 7 8 10 M WM 110		93301		41 91
M. NALLIA I MI 6 7 8 10 M WM IID		7 3 3 0 1	12	42 92 43 93
J.78 6000 M 10	1 2		10	94
5. T.SHELDON 4 1/13 M M2/122	4	6 0 2	22	45 95 46 96 96 PF
6. B. HOLSTOCK CLUB 154 abs 134		- D 1 2	30	47 97 48 98
T.SHELDON 4 1113 M M212) 6. B. HOLSTOCK 4119 1124 2125 2130 7. L. EDMONDS 4118 NM				
8 118 WM	3	1 3	15.	50 100
				19 99 100 Total 37
	3-	7 9 9	118	Innings Time

MATCH MOONEE VALLEY V INDIGOS Played At ORMOND PARK Date 20/3/2021 **OVER TALLY** 3owlerNo.,Wickets&Runs Round S Final Grade C-NTH Umpire(s) LYNN MC FARLAME-SMITH & EMILI ANNAKIS Scores at Breaks
Toss Won By IND (405 (18t)2nd Innings of IND 1405 EMILIAMINAS 10-6 20-4 10-14 20-15 TIME Age, Out if U.19 BATSMEN ACTUAL RUNS SCORED BOWLER 11-24 44424 11111142 77 42-28 722-830 842-35 922-35 L. Vinz D. Justic 31 Canyot GAUCE 1411 77 V. Bhutani BHATIA S. ward carght P. Janapareddy bouled I. Denny 4. Marcin comput , BHANDARI I . Denny 11 2 2-91 12 4 3-92 13 2 3-44 14 4 4-44 R. Blincari I Venny LDW 2124 77 V. Youtak imuest I. Denny 9 (. Manie WARD D. givalde caught K. Phatanker S. Brandon LEW A. Ahmed DUT 0 101 K. Graverally Pared D. Jusic I. Singh 22 4 6-71 Cought NICHOLAS D. JUDIC 68-749 265 10-74 76 TOTAL EXTRAS 2 for **2.6** 3 for **412** 4 for **4 4** 5 for **5** V. Bhirani P. Janaffelly Marri TOTAL A. Brutoni V. vertak C. marie K: Patomer: K. Governly I. SINGH h. Yire N.O.Bat/score L. Vire (4) L. Vire (12) L. Vire (20) L. Vire (21) L. Veire (24) E. Vire (25) K. Patentel A. Annel A. Annel A. Annel A. Annel **ACTUAL OVERS BOWLED BOWLERS** STEPHEN WARD OF ON 120 SUNNY SHARMA 10-3 0-4 0-6 M 0-8 0-10 0-14

Dom GIBALDI 0-4 1-6 3-12 1-16 3-12 4-22 4-22

DEAN JUKIC SUNIL BHANDARI M 1-1 2 17 2 4 22 21.5 SAGAR BHATIA MAKS RAHMAN 26.5 255 A 72 10 Innings

NATCH	DONEE	VAL	LLE	. y		NG.	∨ _	In	Die	0.5		about after some			y	Pla	ıyed	At _C)RM	לאס	PAK	K'_	,			Date -	20	<u> 3 </u>	2021	!				ER TA	
ound _ SF1~a	∟ Grade	C:	<u>N</u>	TH	{	Ump	oire(s	s)_ 4	ʹλνγ	1_Mc	EAK	LANE	- Sm;	ITH _	\$ E	MIL I	ANNA	4kis		Scor	res a	t Br	eaks					' 			· 	11	wlerNo 1 0 - 2 1 - 3	3 51	ets&F
oss Won By							_	(st)2	nd I								<u> </u>			-					-			·				3 1	M	53	
TIME Age, In Out if U.19	-	rsme			177	,		,				UAL			ORE	D			*****					v ou	Ţ			DWLE	·	1	TOTAL	_ ՝	l	55	
	MARK 2. O			<u>i </u>	12:	2III	424	42 ⁽²⁶⁾	1.11 4	· A uz	14	241	77									bowl					(. Ga		wy		1	6 3) M 1-11	56 57	
	DEAN				22	1114	417	77	· · · · · · · · · · · · · · · · · · ·				//										mud				horn			+2)		8 2	. [7]	58	
	MAKS			7/4	1 la ta			/	3									····				LBw				* L	L. Bh	uton	ni.	,.	16		M -2	Ø 60	
	4. IAN (14					s .			· · · · · · · · · · · · · · · · · · ·						-		101	0,						 			5		1-2		
	^{5.} BEN ^{6.} MANTH	-									- A										NOT	<u> </u>	<u> ۲</u>			7					5	13	1-4	O 63	
	MANIA Junia				1																					-						15 7	2-4	65	
ξ	B. DEAN																															17 🧟	入- 2-9	67	
9	BUNN																															18 4	2-6	68	
11	O. STAP	-			T																									77.00		20 7	2-6	70 70	-
11	1. SAGA			iΑ				bala																						+		22		72	
44 16 16 M M 86 87 88 80 0	0 91 92 02	50 50 94 00	\$ 10. 6 54	55 d	3 34 3 36	40 40 100 40	- 00	36 26 04 62	03	22 22	-04 2	26	-27 26 -28 /	29	00 51 Ny 70	32		77 7	8 79	30 30 80 81	1 82	83 8	Bye	es					, е			23		73 74	
128 129 130 131 132 170 171 172 173 174	2 133 134 135 4 175 176 177	136 137 178 179	7 138 9 180	139 146 181 182	99 9- 141 2- 183	142 143 184 185	1 102 3 144 5 186	145 146 187 188	105 1 147 1 189 1	48 149 90 191	108 10 150 15 192 19	19 110 51 152 13 194	111 112 153 154 195 196	2 113 1 155 3 197	114 115 156 157 198 199	116 11 158 15 200 20	17 118 59 160 01 202	161 162 203 204	0 121 2 163 4 205	122 123 164 165 206 207	3 124 5 166 7 208	125 126 167 166 209 216	8 Leg	Byes							19	25 26		75 76	-
212 213 214 215 216 254 255 256 257 258 296 297 208 200 200	6 217 218 219 8 259 260 261	220 221 262 263	1 222	223 224 265 266	4 225 2 6 267 2	226 227 268 269	7 228 4 9 270 1	229 230 271 272	231 2 273 2	32 233 74 275	234 23 276 27	7 278	237 238 279 280	3 23 9 :	240 241 282 283	242 24	13 244 35 286	245 246 287 288	6 247 8 289	248 249 290 291	250 250 292	251 25 293 29	wid	ies	311				5	5	D F	27		77	
338 339 340 341 342 380 381 382 383 384	2 343 344 345 4 385 386 387	346 347 388 389	7 348 9 390	349 350 391 392	5 309 3 0 :351 3 2 393 3	310 311 352 353 394 395	312 3 354 5 396	313 314 355 356 397 398	315 3 357 3 399 4	16 317 58 359 00 401	318 31 360 36 402 40	9 320 1 362 3 404	321 322 363 364 405 406	323 3 365 3 407 4	324 325 366 367 108 409	326 32 368 36 410 41	27 328 59 370 11 412	329 330 371 372 413 414	331 2 373 4 415	332 333 374 375 416 417	334 376	335 336 377 378	8 No I	Balls					1	-	TOTAL EXTRAS	28 29		78 79	
422 423 424 *425 426 464 465 466 467 468	6 427 428 429 8 469 470 471	430 431 472 473	432 3 474	433 434 475 476	6 477 4	436 437 478 479	7 438 9 480	439 440 481 482	441 4 483 4	42 443 84 485	444 44 486 48	5 446 7 488	447 448 489 490	449	150 451 192 493	452 45 494 49	3 454 95 496	455 456 497 498	457 3 499	458 459 500 501	460	419 420 461 462 503 504	Pena	alties					*		EXTRAS	30 31		80 81	
et Fall 1 for 3	2 for	17 Can	ساهم	3 for	69	far	4 fo	r		5 for		•	6 for	•		7 for			8 fo	r		9 fc	or		10	for		тс	DTAL	31	hi	32	Manager and I	82	
Bat/score V. Lang	on (1) 1).	Laws	~[2	41.	Des	my[4	F)		3	1		•						9										SC	ORE	1	16	34		84	
BOWLERS		2	3	4	5	6	7	8	9	10	CTU	AL O 12	VERS	5 BO	WLEI) 16	17	-18	19	20	21	22	23	24	25	Overs	Maiden	Wides	No Balls V	Wick.	Runs	35 36		85 86	
- Virk	Ø:-	3 M	300	700	;;; 7 M	6.0	1 · W	·					mo	9N		\searrow				1						7	2			O	18	37 38		87	
< Garepal	lly 📆	2 1	SÃO M	· (/			1						\setminus		- E	10	\setminus									4	2	,		1	9	39		89	
0.	131	2 1 12 12									/					A.	رر لا ^ح	\mathbf{X}		\Box	\exists		\mathcal{L}		\exists					-	12	41		90	
1. Bluto	MAT 19														\times	\mathcal{A}		va	$\langle $	\bigcirc	4	$\overline{}$	\leftarrow	$\overline{}$		2_	0	1		0		42 43		92	
C. Mau	1 1	91:	•14	-			1/	1							4	\searrow	4	<u> </u>		\searrow	4	4	4	<u> </u>	4	-	0			0	傳	44		94	
Bhuta	mi 100	1-3	10	1/	1/	1/		1/	/								\searrow	4							1	3	0			1	9	46		95	
A. Kuno	N 41	7 6.17	· /	12														\searrow				\int			\int	2	0			0	14	47 48		97 98	
Namutic	14.	9																	X							1	0			1	7	49	PP 101. 1 1107 MANUAL L	99	
				1												\mathcal{A}					\exists									Var		Tota	 al		
															$\overline{}$	$\overline{}$	+		$\overline{}$		\mathcal{A}	$\frac{1}{1}$	$\overline{}$	$\overline{+}$	+		Α	1	Ęx		- '	Ove	ers		
WWW.																	4		1	4		4	4	4	\triangle	<u> 20</u>	4			3	16	Inni Tim	ngs e		

MATCH	MOONEE	VALLE)		VAR	Po	WEK	Hou	BE_	and proves probable species		o la company	yed A	t 0	RMO	ND (PAR	RK.	- is -	_ Da	te _ 2	7/3	3/200	21_		owlerNoV	TALLY Vickets&R
Round GF	Grade	CNTI	Н	Ump	ire(s)_	MIL !	MANA	<u> Sis</u>	£_ [V	1ABK	LYHU	LIP	SON	Sc	ores a	at Br	eaks	Dir	Ñζ					1	2 3	51 52
Toss Won By	POWER	HOUSE	_		(Ist)	2nd In	nings (of	Po	WER	House	٤						3/4	ال'	- 4	<u>,</u>	and the same and the	ر ایم د چی		2 3	53
		TSMEN		NO COMMISSION OF THE CASE OF SECURITY S		- (TAXON - TAXON - TAX	AC.	TUAL F	RUNS	SCOR	ED	aco s meio alemen e en rel distrit	artininininin elekki (; 33° 94800) e	AND THE PARTY OF T	COLVERGES OF SOUND SEC.	T	HOV	N OUT	7		BOW	/LER		OTAL	2 2/6	55
TIME A	U.19	NOH		21142	2442	14411	14112	14/1/1/	1412	114/2	165	>	angegengen von prince d. 72.700	en man et la salar de la s	C Marie a parameter di 1910	ca.	. 1	Den	27	D	JUK	C		75		56
		SAMU.		11		17														1	SHI	gama		B	2 15 3 20	58
	3.5, k			>>		ng ann a marana at tha maran an ann an an an Art					a yeli maga samanda di kasa saya di dadapang mengan mengan men			ALTO ANTHONOR STATE	and the second s	Į.	D,					MD		0	9 / 21 10 3 31	60
	4. H. K			41>>		# 1/2 m/promotes # 1 1 P					nerver's shirt-mean page paint of the edition in the second					G.	、び	vki c		S.	WA	45D		5	23/3(61
	5.B. K			1))							Annual Production of State Conference on the State Con				and the second second second	i	ام		·		DE	NH 4		(12 3 32 13 2 40	63
		INGH		164))			***************************************			ALL AND THE PERSON NAMED IN COLUMN TWO					l	LBI	<i>ا</i> ل		\mathcal{D}	ゴ	JKIC		11	143 41 156 Al	65
	70,5			1												CT	Br	IATI	A			<1		1	1639/44	66
	8.5TAiS			111211	12											er	B,	THO	MRS	5.		ATIA		夕	176 45 183 46	68
	TAT. S			21 >>	<i></i>						-					G	<u>D <</u>	JUN	C	5.	BW	ATIA		3	19 6 So 20 3 SO	
		SINCH		1													No				M				21 6 51	71
		KUMAR		1)>											0.00	4.1	M (RAH	MAN	<u> </u>	JUK	i			22 3 5B 23 6 62	73
N Z S	N N N T 8	9 10 H 54 52 53	12 10 14 54 53 90	- F 18 - 57 - 58	17 - 18 - 19 59 - 60 - 61	20 N 82 60	04 - 65 - 0	6 27 66	27 20 50 70		78 -24t	35 34 23 76 117 118	119 120	79 0 1 121 12	9 30 / 0 81 (2 123 12	24 125	100		141				4	100	²⁴ 5 5/Hz ²⁵ 6 67	74 75
127 128 129 130	131 132 133 134 1	98 95 (135 136 137 13	96 97 99 38 139 140	141 142 1 141 142 1	43 144 145	146 147	148 149 15	6 109 110 60 151 152 62 193 194	153 154 195 196	155 156 197 198	157 158 199 200	159 160 201 202	161 162 203 204	163 16 205 20	4 165 16 6 207 20	36 167 08 209	168 Le	eg Byes	_				2	105	²⁶ S 72	76
169 170 171 172 211 212 213 214	173 174 175 176 1 215 216 217 218 2	177 178 179 16 219 220 221 23 261 262 263 26	80 181 182 22 223 224 64 265 266	225 226 2 267 268 2	27 228 229 69 270 271	230 231 2 272 273	232 233 23 274 275 27	34 235 236 76 277 278	237 238 279 280	3 239 240 3 281 282	241 242 283 284	243 244 285 286	245 246 287 288	247 24 289 29	8 249 25 0 291 25	50 251 92 293	252 294 W	/ides					-		²⁷ 6 75 ²⁸ 5 78	
295 296 297 298 337 338 339 340	299 300 301 302 3 341 342 343 344 3	303 304 305 3 345 346 347 3	06 307 308 48 349 350	309 310 3 351 352 3	111 312 313 153 354 355	314 315 3 356 357	316 317 31 358 359 36	8 319 320 60 361 362	321 322 363 364	2 323 324 4 365 366	325 326 367 368	327 328 369 370	329 330 371 372	331 33 373 37	2 333 3 4 375 3 6 417 4	34 335 76 377 18 419	336 378 N	o Balls	1111	<u>i</u>			5	TOTAL XTRAS	²⁹ 6,78	79
379 380 381 382 421 422 423 424	383 384 385 386 3 425 426 427 428	387 388 389 3 429 430 431 4	90 391 392 32 433 434	393 394 3	95 396 397 37 438 439	398 399 440 441	400 401 40 442 443 44)2 403 404 14 445 446 26 487 488	405 400 447 440 489 490	3 407 408 3 449 450 3 491 492	409 410 3 451 452 493 494	411 412 453 454 495 496	455 456 497 498	457 45 499 50	8 459 4 0 501 5	60 461 02 503	462 504	enalties			ŧ	,		11	30 5 9 79 31 6 79	
463 464 465 466 Wicket Fall 1 fc	467 468 469 470 A	471 472 473 4 2 for 3	3 for	3\	4 for	42 403	5 for	66	6 fo	76	7 f	or 10	55	8 for	114	9	9 for	114	10 f	or 16k	3	TOTA	L	116	³² 5 79 ³³ 7 <i>84</i>	82
Bat. Out	7. SINGH	S. Kom	MR H.	KHAH	02 B1	KANG	6) T 4	Sina	12 3	SING Sing	1 (ME)	<u>S</u> 11	5-4(13 1@W).2 Dm	Sug	M(3)	JAT. 2,44	40ai	CH KI	5 W	Ord Ord		1	110	34 5 BB	84
BOW	FRS	J. DING	<u>n 10 '</u>	- Dresid	6 7.		A(CTUAL			LED 16		18	19	20 2		2 2:	3 24	25	Overs	Maiden V	Wides Balls	Wick.	Runs	35 7 9 1 36 5 99	86
1. 6	1	1 2	3 4 4 5		,	, s			10						$\overline{\Box}$			101		3	2		11	5	3777/105 3859/11 3979/11	87 88
SUNNY		M3	5 M	: X00-4	L:* >:-N	// .		4		+		+		+		\top	+			7	2	. 5 m	2	19	3979/11	89
2 STEPHE	N WARD	3 C C C C C C C C C C C C C C C C C C C	16	24	18 219	2016	14	4	1/	14	4	1/	4	4	4	4	4				4-		-		40 5	90
3. IAN J) FAIALY	5 15	13: 7: 1 16 1	7 1/20 1	X	1/28	4/1		1						4	4	4	44		8	1			28	42	92
4												1/				//	1,	//							44	94
Dom G	IBALDI	·4·X ··· 4 1	7:1 X·•	2	11-12:1	:21· · X			+			/				1				8.2	ı		4	33	45	95 96
DEAN	Juxic	14 19	1/12 21	3 M 2	19 3/24	2/33	<u>. / </u>	4	4		4	4		\leftarrow	4	+	+	+		9	1			9	47	97
6. Schil	BHANDARI	4.X41 114 119 M. M.	T	7	8 4	m	M		1/	1/1		1/	14	4	4	4	4	4	1/1	7	4		7	, , , , , , , , , , , , , , , , , , ,	49	98
7. CALAB	BHATIA	M M 41 11 8	× 2 × 1						//											4	0		2	16	50	100
ia -		/5/0	114 41									1			1.	$\sqrt{}$							180	b	Total Overs	39.2
PAKS	RAHMAN		-+	++					+			/				\mathcal{T}				39.7	10		10	116		
				1/1				///												<u> </u>	,		10		Time	

Marin .

and the same and the same

To swon By Delication of the company of the state of the company o	MATCH MOONEE VAULEY Power House Played At ORMOND	PARK Da	ta 2.7/3/2021	OVER TALLY										
MARK GAUCS 17	ROUND GF Grade CNTH Umpire(s) EMIL ANNAKIS & MARK PHILIPSON Scores	of Brooks 15	2n	BowlerNo.,Wickets&Runs										
MARK GAUCS 17	Toss Won By JOLER HOUSE Ist/2nd Innings of MOONEE VALLEY	at breaks 2/35 6	160											
Mark Gauci 11	TIME Age, BATSMEN ACTUAL RUNS SCOPED			3 1 3 53										
Dean Landon 12472 10 17 16 17 17 18 18 17 18 18 17 18 18				<u></u>										
MASS RAMMAN			J. SINGH 2	/										
TRING 17 16 12 12 13 15 15 15 15 15 15 15		BLD	G. SNGH 14	- 8 2 10 ⁵⁸										
Ben	4 TALL D	G	M. SINGH 17	46										
MANTAM NICHOLAR	5. Des Trans C Line 11/4	G	G SINGH 0	11 8 24 61										
DEAN STORE BIRNDEN 121 12 12 12 12 12 12	6. MANTION ALCOHOLING	CT	M. SINGH 20	30 0° 0° 0° 0° 0° 0° 0° 0° 0° 0° 0° 0° 0°										
SUNIC BHANDAN 2	7. To and To see 11's		· B. KANG 1	14 4 32 64										
SUNNY SHARMA	SUNIL BHANDAR 1/21)													
STEPHEN MARD	9. C.	CA	G. SINGH 5	17 3 3/39 67										
STEPHEN BIRD	10. C - 0 - 1 11.00		B.KANG . 1	193 42 69										
## 10 17 12 17 11 11 19 18 17 17 19 19 18 18 18 18 18 18 18 18 18 18 18 18 18	TETHEN WAKD	Run		20 9 4/45 70										
## 10 17 12 17 11 11 19 18 17 17 19 19 18 18 18 18 18 18 18 18 18 18 18 18 18	DR & X HAT 1 A. OOM CIBNLO 1	NOT		, 229 46 72										
## 10 17 12 17 11 11 19 18 17 17 19 19 18 18 18 18 18 18 18 18 18 18 18 18 18	85 86 87 88 89 90 91 92 93 94 95 96 97 98 99 100 101 102 103 104 105 106 107 108 109 110 111 112 113 114 115 116 117 118 119 120 121 122 123 124	125 126	- 4	² 5 3 74										
10 30 30 30 30 30 30 30 30 30 30 30 30 30	169 170 171 172 173 174 175 176 177 178 179 180 181 182 183 184 185 186 187 188 189 190 191 192 193 194 195 196 197 198 199 200 201 202 203 204 205 206 207 208 211 212 213 214 215 216 217 218 219 220 221 222 223 224 225 226 227 228 229 230 231 232 233 234 235 238 237 239 230 240 247 248 249 240 247 248 249 249 240 247 248 249 249 249 249 249 249 249 249 249 249	167 168 Leg Byes 1/21	5 13	25 54 75										
3 4 6 6 6 6 10 10 10 10 11 12 13 14 15 6 7 8 9 10 10 10 10 10 10 10 10 10 10 10 10 10	253 254 255 256 257 258 259 260 261 262 263 264 265 266 267 268 269 270 271, 272 273 274 275 276 277 278 279 280 281 282 283 284 285 286 287 288 289 290 291 292 293 200 301 302 303 304 305 306 307 308 309 310 311 312 313 314 315 316 317 318 319 320 321 322 323 324 325 326 327 328 329 320 321 322 323 324 325 326 327 328 329 320 321 322 323 324 325 326 327 328 329 320 321 322 323 324 325 326 327 328 329 320 321 322 323 324 325 326 327 328 329 320 321 322 323 324 325 326 327 328 329 320 321 322 323 324 325 326 327 328 329 320 321 322 323 324 325 326 327 328 329 320 321 322 323 324 325 326 327 328 329 320 321 322 323 324 325 326 327 328 329 320 321 322 323 324 325 326 327 328 329 320 321 322 323 324 325 326 327 328 329 320 321 322 323 324 325 326 327 328 329 320 321 322 323 324 325 326 327 328 329 320 321 322 323 324 325 326 327 328 329 320 321 322 323 324 325 326 327 328 329 320 321 322 323 324 325 326 327 328 329 320 321 322 323 324 325 328 329 320 321 322 323 324 325 328 329 320 321 322 323 324 325 328 329 320 321 322 323 324 325 328 329 320 321 322 323 324 325 328 329 320 321 322 323 324 325 328 329 320 321 322 323 324 325 328 329 320 321 322 323 324 325 328 329 320 321 322 323 324 325 328 329 320 321 322 323 324 325 328 329 320 321 322 323 324 325 328 329 320 321 322 323 324 325 328 329 320 321 322 323 324 325 328 329 320 321 322 323 324 325 328 329 320 321 322 323 324 325 328 329 320 321 322 323 324 325 328 329 320 321 322 323 324 325 328 329 320 321 322 323 324 325 328 329 320 321 322 323 324 325 328 328 328 328 328 328 328 328 328 328	251 252 293 294 Wides	V	²⁷ 5 55 ⁷⁷										
3 4 6 6 6 6 10 10 10 10 11 12 13 14 15 6 7 8 9 10 10 10 10 10 10 10 10 10 10 10 10 10	337 338 339 340 341 342 343 344 345 346 347 348 349 350 351 352 353 354 355, 356 357 358 359 360 361 362 363 364 365 366 367 368 369 370 371 372 373 374 375 376 379 380 381 382 383 384 385 386 387 388 389 390 391 392 393 394 395 396 397 398 399 400 401 402 403 404 405 406 407 408 409 410 411 412 413 414 415 416 417 418	335 336 377 378 No Balls	TOTAL	28 q S/3 q 78										
101 MCSBLC) 102 10 10 10 10 10 10 1	463 464 465 466 467 468 469 470 471 472 473 474 475 476 477 478 479 480 481 482 483 484 485 486 487 488 489 490 491 492 493 494 495 496 497 498 499 500 501 502	461 462 503 504 Penalties		30 4 60 80										
T. SIN GH 1 2 3 4 5 6 7 8 9 10 11 12 13 14 15 46 17 18 19 20 21 22 23 24 25 Overs Maiden Wides Balls Wick. Runs 16 16 16 17 18 19 20 21 22 23 24 25 Overs Maiden Wides Balls Wick. Runs 16 16 16 17 18 19 20 21 22 23 24 25 Overs Maiden Wides Balls Wick. Runs 16 16 16 17 18 19 20 21 22 23 24 25 Overs Maiden Wides Balls Wick. Runs 16 16 16 17 18 19 20 21 22 23 24 25 Overs Maiden Wides Balls Wick. Runs 18 16 16 16 18 18 18 18 18 18 18 18 18 18 18 18 18	Wicket Fall 1 for 4 2 for 3 3 for 3 4 for 45 5 for 59 6 for 59 7 for 6 8 for 6 Bat. Out M. COALCI LANDAN 1 CASSIN M. COALCI LANDAN 1 CASSIN M. COALCI CANDON M.	9 for 65 10 for (69											
T. SIN GH 1 2 3 4 5 6 7 8 9 10 11 12 13 14 15 46 17 18 19 20 21 22 23 24 25 Overs Maiden Wides Balls Wick. Runs 16 16 16 17 18 19 20 21 22 23 24 25 Overs Maiden Wides Balls Wick. Runs 16 16 16 17 18 19 20 21 22 23 24 25 Overs Maiden Wides Balls Wick. Runs 16 16 16 17 18 19 20 21 22 23 24 25 Overs Maiden Wides Balls Wick. Runs 16 16 16 17 18 19 20 21 22 23 24 25 Overs Maiden Wides Balls Wick. Runs 18 16 16 16 18 18 18 18 18 18 18 18 18 18 18 18 18	N.O.Bat/score Lanson / RAHMAN(10) RAHMAN(4) B. HOMB (7) M. NICHOLAS SHARMA (6) JUKIC (6) BLANDAGE	BRIANDED W	SCORE 69											
T. SIN GH O. SIN GH		t f		35 5 8 57 85										
S. KANG 1 2 112 23 216 217 1 TATINDER SINGH 1 1 2 112 23 216 217 1 1 2 112 23 216 217 1 1 2 112 23 216 217 1 1 2 112 23 216 217 1 1 2 112 23 216 217 1 1 2 112 23 216 217 1 1 2 112 23 216 217 1 1 2 112 23 216 217 1 1 2 112 23 216 217 1 1 2 112 23 216 217 1 1 2 112 23 216 217 1 2 1 2 1 2 2 2 2 2 2 2 2 2 2 2 2 2 2	1 J. SIN GH 17 12 12 12 12 12 12 12 12 12 12 12 12 12	22 23 24 23 046		36 1 66 86 37 2 0 1 0 87										
S. KANG 1 2 112 23 216 217 1 TATINDER SINGH 1 1 2 112 23 216 217 1 1 2 112 23 216 217 1 1 2 112 23 216 217 1 1 2 112 23 216 217 1 1 2 112 23 216 217 1 1 2 112 23 216 217 1 1 2 112 23 216 217 1 1 2 112 23 216 217 1 1 2 112 23 216 217 1 1 2 112 23 216 217 1 1 2 112 23 216 217 1 2 1 2 1 2 2 2 2 2 2 2 2 2 2 2 2 2 2	2 0. SINGH :: 13 18 m 17 18		-	38 2 88										
S. KANG 1 2 112 23 216 217 1 TATINDER SINGH 1 1 2 112 23 216 217 1 1 2 112 23 216 217 1 1 2 112 23 216 217 1 1 2 112 23 216 217 1 1 2 112 23 216 217 1 1 2 112 23 216 217 1 1 2 112 23 216 217 1 1 2 112 23 216 217 1 1 2 112 23 216 217 1 1 2 112 23 216 217 1 1 2 112 23 216 217 1 2 1 2 1 2 2 2 2 2 2 2 2 2 2 2 2 2 2	3. /_ / / / / / / / / / / / / / / / / / /	5.	51101	39 89 90 90 90 P										
S. KANG 1 2 112 23 216 217 1 TATINDER SINGH 1 1 2 112 23 216 217 1 1 2 112 23 216 217 1 1 2 112 23 216 217 1 1 2 112 23 216 217 1 1 2 112 23 216 217 1 1 2 112 23 216 217 1 1 2 112 23 216 217 1 1 2 112 23 216 217 1 1 2 112 23 216 217 1 1 2 112 23 216 217 1 1 2 112 23 216 217 1 2 1 2 1 2 2 2 2 2 2 2 2 2 2 2 2 2 2	4-CINGH 3 27 28 M 25 29		3 3 9	41 91										
S. KANG 1 2 112 23 216 217 1 TATINDER SINGH 1 1 2 112 23 216 217 1 1 2 112 23 216 217 1 1 2 112 23 216 217 1 1 2 112 23 216 217 1 1 2 112 23 216 217 1 1 2 112 23 216 217 1 1 2 112 23 216 217 1 1 2 112 23 216 217 1 1 2 112 23 216 217 1 1 2 112 23 216 217 1 1 2 112 23 216 217 1 2 1 2 1 2 2 2 2 2 2 2 2 2 2 2 2 2 2	* K. KUMAR 1967 m 10	1		43 93 93										
M. KHEHRA	5 B. KANG			44 94										
M. SINGH M. SIN	6. TATIMATO A 12 112 243 246 217	2 6	1 2 7											
M. KHEHRA : 1. 1. 1. 1. 1. 1. 1. 1. 1. 1. 1. 1. 1.				47 97 48 98										
M. SINGH SINGH TOTAL 37.5				<u> </u>										
M. SINGH 11: 1:2: 1:3 1:3 1:3 1:3 1:3 1:3 1:3 1:3 1:3 1:	H. KHEHRA													
INC. SINGH THE ASSOCIATION AND AND AND AND AND AND AND AND AND AN	9 M S. (C) S. (L) 1::- 1:-2 2:-12 - 12 - 12 - 12 - 12 - 12 - 12 - 1	1 1 2		Total 37.5										
The state of the s	111. SINGH 172 113 TIP M 2113 214	6		Innings Time										
37.5 q 8 58		37.5	9 8 58	Time										



Moonee Valley Cricket Club



Club website > Change my default club >

ABOUT

RESULTS

FIXTURES

LADDERS

STATISTICS

Batting Averages and Aggregates

Share: 📵 🚮 💂 🔒 Lik



OPTIONS

● All matches ○ Non-finals only ○ Finals only □ Include players from other participating organisations

	PLAYER	MAT	INN	NO	100S	50S	08	48	6 S	MINS	HS	RUNS	AVE.	STR.
1	Rahman, Maksudur	14	14	1	0	3	0	33	6	74	78*	355	27.31	412.8
2	Lawson, Dean	9	9	0	1	0	0	28	4	124	148	286	31.78	297.9
3	Denny, Ian	10	10	2	0	2	2	8	5	25	62	278	34.75	1263.6
4	Bhandari, Sunil	15	14	1	0	1	1	15	3	19	52	234	18.00	1300.0
5	Gauci, Mark K	11	11	0	0	1	0	8	3	26	76	205	18.64	931.8
6	Jukic, Dean	17	13	2	0	1	1	3	0	26	58	175	15.91	833.3
7	Thomas, Ben	8	8	2	0	1	1	14	2	43	58*	148	24.67	379.5
8	Nicholas, Manthan	11	9	1	0	0	1	3	0	31	33	136	17.00	544.0
9	Sharma, Sunny R	16	13	4	0	0	1	2	0	13	25*	107	11.89	1337.5
10	Ward, Stephen	12	9	1	0	0	3	2	0	5	18*	58	7.25	580.0
11	Esmore, Matthew	2	2	0	0	1	0				51	55	27.50	

12 Bh	natia, Sagar	17	14	3	0	0	3	4	0	3	18*	53	4.82	1325.0
13 Re	ettino, Dominic	2	2	1	0	0	0	1			33	37	37.00	
14 Ho	older, Bevan J	1	1	0	0	0	0				33	33	33.00	
15 No	orsetter, Joshua	3	3	1	0	0	1				15	16	8.00	
16 Blo	oom, Alistair	2	2	1	0	0	0				12*	15	15.00	
17 Go	olding, Peter	9	2	2	0	0	0				8*	14	NA	
18 Sir	ngh, Jatinder	1	1	0	0	0	0				12	12	12.00	
19 Bri	itton, Mitchell	5	2	1	0	0	0				10	12	12.00	
20 Ng	guyen, Nam	2	2	0	0	0	0		1		8	10	5.00	
21 Ph	nillips, Daniel	2	2	0	0	0	1				6	6	3.00	
22 Cr	am, Jonathan C	2	2	2	0	0	0				3*	4	NA	
23 Gl	eeson, Tony	1	1	1	0	0	0				4*	4	NA	
24 Gil	baldi, Domenic	10	3	1	0	0	1				2*	3	1.50	
25 Sk	ciotis, Andreas	1	1	0	0	0	0				2	2	2.00	
26 Sn	mith, Troy	1	1	0	0	0	0				2	2	2.00	
27 As	hraf, Muhammad T	1	1	0	0	0	0				2	2	2.00	
28 Vo	, Minh	2	1	0	0	0	1				0	0	0.00	

Click a row to view that player's statistics.

Bowling Averages and Aggregates

Share: 📘 🚮 🚘

NA

Click a row to vious that playor's statistics

_	son Grade 20/2021 ✔ Thirds	- Mercantile C	C (MCA	:C N	lorth)						~		
	de Type Mat	ch Forma			GO								
ОРТ	IONS												
A	ll matches ○ Non-fina	ls only () F	inals	only		Incl	lude p	layers	from otl	her pa	rticipat	ing orga	anisation
	PLAYER	MAT	0	M	R	W	2WI	5WI	10WM	BBI	AVE.	STR.	ECN.
1	Jukic, Dean	17	106	17	327	29	9	0	0	4/33	11.28	21.93	3.08
2	Bhandari, Sunil	15	96.5	26	216	24	8	0	0	4/11	9.00	24.21	2.23
3	Bhatia, Sagar	17	68.5	6	243	20	7	0	0	3/4	12.15	20.65	3.53
4	Denny, lan	10	50	8	140	15	3	1	0	5/14	9.33	20.00	2.80
5	Sharma, Sunny R	16	90	22	267	14	3	0	0	3/35	19.07	38.57	2.97
6	Ward, Stephen	12	65	11	205	13	4	0	0	3/20	15.77	30.00	3.15
7	Gibaldi, Domenic	10	38	0	184	9	2	0	0	4/31	20.44	25.33	4.84
8	Cram, Jonathan C	2	13	3	37	4	1	0	0	4/7	9.25	19.50	2.85
9	Norsetter, Joshua	3	21.5	1	79	4	1	0	0	3/39	19.75	32.75	3.62
10	Bannister, Paul	1	6.4	1	35	2	1	0	0	2/35	17.50	20.00	5.25
11	Pickering, Henry J	3	11.5	0	70	2	1	0	0	2/27	35.00	35.50	5.92
12	Nilsson, Zac	1	6	1	12	1	0	0	0	1/12	12.00	36.00	2.00
13	Rahman, Maksudur	14	8	2	15	1	0	0	0	1/15	15.00	48.00	1.88
14	Britton, Mitchell	5	14	0	78	1	0	0	0	1/36	78.00	84.00	5.57
15	Nguyen, Nam	2	2	0	8	0	0	0	0		NA	NA	4.00
16	Vo, Minh	2	6	1	22	0	0	0	0		NA	NA	3.67
17	Esmore, Stephen	1	4	0	23	0	0	0	0		NA	NA	5.75

1 26 0

18 Phillips, Daniel



Moonee Valley Cricket Club



Club website > Change my default club >

ABOUT

RESULTS

FIXTURES

LADDERS

STATISTICS

Fielding

Share: 📵 🚮 💂 👍 Like 577K

Season		Grade	
2020/2021	~	Thirds - Mercantile C (MCA:C North)	~
Grade Type		Match Format	
NA	~	ALL FORMATS ▼ GO	

OPTIONS

● All matches ○ Non-finals only ○ Finals only □ Include players from other participating organisations

	PLAYER	MAT	CATCHES NON WK	CATCHES WK	STUMPINGS	RUNOUTS ASSISTED	RUNOUTS UNASSISTED
1	Jukic, Dean	17	5	0	0	0	0
2	Bhandari, Sunil	15	5	0	0	0	0
3	Ward, Stephen	12	4	0	0	0	0
4	Rahman, Maksudur	14	4	0	0	0	0
5	Bhatia, Sagar	17	4	0	0	0	0
6	Denny, lan	10	3	0	0	0	0
7	Thomas, Ben	8	2	0	0	0	0
8	Norsetter, Joshua	3	2	0	0	1	0
9	Britton, Mitchell	5	2	0	0	0	0
10	Gauci, Mark K	11	2	0	0	0	0

11	Cram, Jonathan C	2	2	0	0	0	0
12	Esmore, Matthew	2	1	0	0	0	0
13	Pickering, Henry J	3	1	0	0	1	0
14	Phillips, Daniel	2	1	0	0	0	0
15	Smith, Troy	1	1	0	0	1	0
16	Nicholas, Manthan	11	1	0	0	0	0
17	Gibaldi, Domenic	10	1	0	0	0	0
18	Ashraf, Muhammad T	1	1	0	0	0	0
19	Rettino, Dominic	2	0	0	2	0	0
20	Esmore, Stephen	1	0	0	0	0	0
21	Smith, Lachlan P	1	0	0	0	0	0
22	Bannister, Paul	1	0	0	0	0	0
23	Vo, Minh	2	0	0	0	0	0
24	Holder, Bevan J	1	0	0	0	1	0
25	Bloom, Alistair	2	0	0	0	0	0
26	Skiotis, Andreas	1	0	0	0	0	0
27	Lawson, Dean	9	0	0	0	0	0
28	Golding, Peter	9	0	7	1	3	0
29	Sharma, Sunny R	16	0	0	0	1	0
30	Nilsson, Zac	1	0	0	0	0	0
31	Singh, Jatinder	1	0	0	0	0	0
32	Gleeson, Tony	1	0	0	0	0	0
33	Nguyen, Nam	2	0	0	0	0	0
					OP 1	A STATE OF THE STATE OF	

Click a row to view that player's statistics.