2018/19 Official Score Book

2nd II



The 2018/19 season is proudly sponsored by Kookaburra





2018/19 Official Score Book

Club MOONEE VALLEY

Division DIV4 2 - SECONDS

Scorer ____

Short Scores for each Saturday match must entered on My Cricket by 7:30pm

Short Scores for each Sunday match must entered on My Cricket by 6:30pm

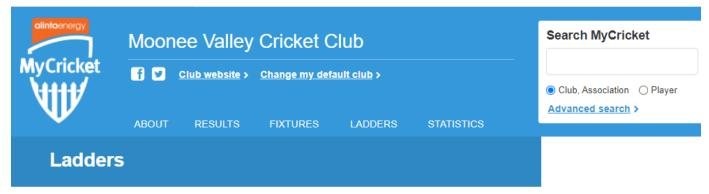
Full Scores must be entered on My Cricket by 6:00pm on the Tuesday night

Season Grade

2018/2019 ✔ VTCA:"Sport" King Shield Division 4 Seconds ✔ GO

RND	DATES	HOME TEAM		AWAY TEAM	VENUE
1	6 Oct 18	Moonee Valley	drew	Grand United	Ormond Park (Oval #1 West)
2	13 Oct 18	St Andrews 76 R Craig 38 J Polonidis 5/4 B Gannon 3/1 N Wolland 1/18	def by	Moonee Valley 176 N Wolland 72* M Ozbun 25 W Taulafo 2/12 R Craig 2/25 D Sethupathi 2/28 B Damianos 1/9 G Abbas 1/19 CG Woodward 1/36 DA James 1/39	Pennell Reserve
3	20 Oct 18 27 Oct 18	Moonee Valley 8/177(cc) S Ward 50 J Felle 28 M Ozbun 25 JA Davey 23* N Triplett 4/26 G Lawson 1/19 D Lumby 1/19 RM Cailes 1/21 Y Malik 1/26	def	Sunshine YCW 116 N Triplett 28 J Polonidis 4/23 NA Cowan 3/21 J Felle 2/7 B Gannon 1/15	Ormond Park (Oval #1 West)
4	3 Nov 18 10 Nov 18	East Coburg 146 M Bozikis 51 M Rechichi 23 W Hoare 23 L Brisci 21 J Polonidis 6/24 P Bannister 2/53 J Harrison 1/21	def by	Moonee Valley 149 J Felle 61 S Ward 26 J Gregory 3/41 P Brisci 2/4 L Brisci 2/29 K Athanasiadis 2/31 and 5/106 J Polonidis 52* P Golding 26* J Gregory 3/24 K Athanasiadis 1/15 L Brisci 1/33	Brearley Reserve
5	17 Nov 18 24 Nov 18	Moonee Valley 146 D Clarke 36 P Golding 31* SR Sharma 31 CW Campbell 5/24 J Rippon 2/27 C Plummer 2/35 BJ Funnell 1/37	drew	Wyndhamvale 1/37 D Dempsey 27* S Esmore 1/18	Ormond Park (Oval #1 West)
6	1 Dec 18 8 Dec 18	Maribyrnong Park St Marys 8/258(dec) J Jeffries-Hayes 89 P Brown 69 S Jayaweera 32 G McMonigle 21 P Smith 3/36 K Kanchan 2/25 J Norsetter 2/26	def	Moonee Valley 105 K Kanchan 37* D Govender 3/11 NA Shaw 2/18 J Newett 2/19 MJ Lancaster 1/17 and 4/138 S Ward 73 K Kanchan 21 MJ Lancaster 1/6 N Pussalle 1/9 S Jayaweera 1/9 J Newett 1/27	Maribyrnong Park (Oval #1 South)

7	15 Dec 18	Moonee Valley	drew	East Coburg	Ormond Park (Oval #1 West)
8	22 Dec 18	Moonee Valley 137 D Clarke 43 S Ward 33 B Mulheran 5/36 T Mehdi 2/16 D Hannett 1/18 D Parikh 1/18		Caroline Springs 5/138 S McAndrew 52 S Kinder 32 F Chowna 25 S Ward 2/23 D Jukic 1/8 J Norsetter 1/14 J Felle 1/16	Ormond Park (Oval #1 West)
9	12 Jan 19 19 Jan 19	Moonee Valley 288 B Gannon 65 P Golding 58 D Terzini 55 P Bannister 35* D Clarke 32 B Schadl 3/22 A Nikolovski 3/83 M Alexander 3/87	def	Williamstown Congs 171 R Tubbs 58 J Sist 30 M Alexander 21 B Mifsud 20 S Esmore 3/34 P Bannister 3/48 MK Gauci 2/17 B Gannon 1/8 K Kanchan 1/47	Ormond Park (Oval #1 West)
10	26 Jan 19	Grand United 136 J Parsons 28* M Frew 21 S Chowdhury 20 J Polonidis 5/27 B Gannon 3/16 MK Gauci 1/10 D Jukic 1/22	def by	Moonee Valley 1/137 MK Gauci 74* D Lawson 24 M Ozbun 22* A Hale 1/22	JR Parsons Reserve (Keith Miller Oval)
11	2 Feb 19	Moonee Valley 2/92 G McKeown 41* MK Gauci 35 J Warwick 1/15 B Hudson 1/34	def	St Andrews 91 J Warwick 49 D Phillips 4/10 MK Gauci 1/6 J Polonidis 1/8 B Gannon 1/9 S Ward 1/23 JD Shah 1/28	Ormond Park (Oval #1 West)
12	16 Feb 19 17 Feb 19	Caroline Springs 138 N Alexander 29 W Lawrence 29* S McAndrew 22 S Ward 3/17 MK Gauci 3/21 D Jukic 2/16 N Wolland 1/18 B Gannon 1/39	def by	Moonee Valley 8/295(cc) C DeSilva 61 N Wolland 47 S Ward 42 MK Gauci 24 G McKeown 24 J Gorry 23* D Lawson 21 T Mehdi 3/55 J Forbes-Anthony 1/27 F Chowna 1/30 D Hannett 1/75	Caroline Springs Town Centre Recreation Reserve (Oval 1)
13	23 Feb 19 2 Mar 19	Sydenham / Hillside 8/267(cc) B Luca 93 P Rigg Jnr 71 K Twentyman 30 A Scerri 23 D Phillips 2/29 J Polonidis 2/46 MK Gauci 2/56 D Jukic 1/50	def	Moonee Valley 119 J Polonidis 38 A Barlas 5/27 K Twentyman 3/29 A Lochhead 1/31	Hillside Recreation Reserve
SF	9 Mar 19 10 Mar 19	Caroline Springs 221 S McAndrew 69* D Martin 38 N Vulic 24 S James 20 B Gannon 3/18 S Ward 2/35 MK Gauci 2/40 J Polonidis 1/27	def	Moonee Valley 130 MK Gauci 53 D Lawson 27 T Mehdi 6/19 D Hannett 3/55 D Martin 1/31	Caroline Springs Town Centre Recreation Reserve (Oval 1)



Share: 🛂 👔

Season Grade View

2018/2019 ▼ VTCA:"Sport" King Shield Division 4 Seconds ▼ Standard View ▼ GO

Fixture Lownload as PDF

Victorian Turf Cricket Association - "Sport" King Shield Division 4 Seconds

RANK		TEAM	Р	W2	W1	D	L1	L2	WKTS LOST	RUNS FOR	WKTS TAKEN	RUNS AGST	POINTS	%	
1	A	Sydenham / Hillside	13	0	9	4	0	0	53	2107	92	1764	66	2.0734	
2		Caroline Springs	13	1	7	2	3	0	75	1960	111	1750	58	1.6576	
3		Moonee Valley	13	0	7	3	3	0	98	2065	92	1574	51	1.2316	
4	0	Wyndhamvale	13	2	3	4	4	0	81	1688	110	1683	50	1.3621	
5	0	Maribyrnong Park St Marys	13	0	5	4	4	0	77	1624	82	1553	42	1.1136	U
6		East Coburg	13	1	3	4	5	0	75	1688	93	1670	40	1.2534	
7	18 11	Williamstown Congs	13	0	4	3	6	0	94	1923	78	1679	33	0.9504	U
8	*	Sunshine YCW	13	1	2	3	7	0	91	1287	102	1932	31	0.7467	
9	8	Grand United	13	0	3	4	4	2	109	1554	78	1749	30	0.6358	
10	3	St Andrews	13	0	0	3	7	3	138	1226	53	1768	9	0.2663	

Moonee Valley Seconds

Round 1

October 6, 2018.

Home.


Moonee Valley drew with Grand United.

VTCA called off whole round due to weather/wicker preparation



ONE-DAY CAME

DIVISION SPONT KING DIV 4 SECONDS HOME CLUB ST ANDREWS FOOTS CRAY DATE 13:10 - 2018 PLAYED AT PENNELL RESERVE OPPOSITION MODNEL VALLEY ROUND No. 2 **OVER TALLY** (S) 2nd INNINGS OF MOONEE VALLEY BOWLER HOW OUT TOTAL RUNS SCORED TIME BALLS BATSMEN 244411342 > Seth Path 25 Bowled 2015 M.OZBUN 1015 R. Graig 10 25 DENESE LBW 20/24 Caught R. Craig M. THOMAS 2122221121 \ Bowled Abbas 45.WARD 11/36 Caught Behind 8 D. Sethpath 5: B. GANNON 31/40 1312/42311244441164111111411121411 72 120 OUT MOLLAND GARAGE 111321 \ D. James Caught J. POLANIDIS 3 2/46 C. Woodward S.J. FELLE 1441 \\ Caught 9: P. BANISTER W. Tanlah Bowled w. Toulats 0 YJ, DAVEY LBW 5 11: S.ESMORE B. Damianos SUNDRIES 6 3 3/64 BYES + 3 15 LEG BYES 3 4/66 WIDES !!! NO IIIL 176 4 SCORE AT FALL OF EACH WICKET [SUND] 1: 36 [] 2: 46 [] 3: 46 [] 4: (6 [] 5: 78 [] 6: 17 [] 7: 136 [] 8: 155 [] 9: 155 [] 10: 176 [] 5 5/88 45/90 **BATSMAN OUT** J. Denese M.Ozbun M. Thomas J. POLANIDIS P. Bankter J. Duvey ESMOKE B- Gamon J. Felle S. Ward M. Qzbun [19] M. Thomosy4] S. Ward [0] S. Wurd [12] wolland [8] Warran [38] Worland [63] Wolland [62] Wolland [64] Worland [7] NOT OUT BATSMAN [SCORE] 4 5/92 **OVERS BOWLED BOWLERS** 5 5/106 Mdns Wide Balls Wkts 10 11 12 13 14 15 16 45/109 1 R. CRAIG 2: C. WOODWOOD 2 28 3: SETHPATH ABBAS 56/131 43 5: D. James 2 12 6: W. Taulafo 7: B. Damianos · 6 9/163 SCORE OVERS ON / OFF 6 168 10





TWO-DAY GAME OF 20 & 27. DAY I WASHED DUT

DIVISION VTCA DIV 4 Seconds HOME CLUB MVCC

OPPOSITION SWASHINE TOW

PLAYED AT MVCC DAMOND PARK

ROUND NO. 3 OVER TALLY

PROVIDENCE VALLEY

TOSS WON BY MVCC

TIME BALLS BATSMEN

RUNS SCORED

HOW OUT BOWLER

TOTAL 1 0/4 41 81

гт			AF BALLS	BATSMEN	RUNS SCORED HOW GO!		1/10/4	82
10 2		IN "	OUT FACED		The state of the s	5	2 2 /5 42	82
E L		-		M.OZbun	241444411 \ Caught Tripplett	28	4 2 1/17 44	84
UMPIRE No				J. Felle	(aught Lawson	5	5 1 /18 45	85
5				S.Sharma		Ø.	6 2 / 22 46	86
				D. Phillips	1 ~On : 1 ** 1 ** 1 ** 1 ** 1 ** 1 ** 1 ** 1	450	7 1 /26 47	87
		₹	5:	S. Ward		4	· 2/34 ⁴	68
		3	6:	N. Holland	1 1	7	9 J M 49	89
		2	7;	J. Poconidis	tsw tsw	7	10 Z 144 50 11 3 147 51	90
			8:	J. DAVEY	7001	3	11 3 / 7/ 52	92
	,	<u> </u>		N. Cowan	411// LBW Troplett	9	12 3 151 52 13 6 156 53	93
No 1				A	NOT OUT	3	143/57 54	94
E N		-		- C			15 63/58 55	95
MPI			1984 1 0 1 1	1 2 2 / 5 6 7 8	9 1 2 3 4 5 6 7 8 9 1 2 3 4 5 6 7 8 9 1 2 3 4 5 6 7 8 9 50 MINS SUNDRIES	_	16 3 3/62 56	96
5		.10		110	210 310 410 100 400 BYES 4 -	+	17 6 M 57	97
		30- 40-		- 130 1//	230 330 440 150 450 BYES 240 340 440 450 BYES 45	OTAL SUND	18 3 MM 58	98
		50 Z 60	1////	150	260 360 460 NO NO H# 2	177	19 6 4/64 59 20 3 4/65 60	100
		Z 20		160 160 170 180 190	280 380 480 900 PENALTY EXTRAS	OTAL SCORE	21 6 4/70 61	101
					[4] 2:58 [4] 3: [8 [4] 4:6] [4] 5:10] [4] 6: \3 L [5] 7: 146 [7] 8: 165 [7] 9: , [1] 10:	[]	22 3 41 79 62	102
		፮		CH WICKET [SUND] 1: 57		,	23 6 4/85 63	103
		오	BATSMAI	NOUT J. Felle	MOUZEUM DOFFICIENTS O. SMAITHA HOUSING	[]	24 8 4/95 64	104
		1	NOT OUT BATSM	IAN [SCORE] M.OZW	DES S GRATIMA LI S. Sharmal I WORD TO I WAYD THE NAME AT STORE THE NO		25 45/01 65	105
ွင့			BOWLERS	1 2 3	OVERS BOWLED 5 6 7 8 9 10 11 12 13 14 15 16 17 18 19 20 21 22 23 24 25 Overs Mdns Wide Balls Wkts		26 \$ 10 7 66 27 4 5/11 7 67	107
STUME		1 1	1 / / 6	000070000000	11 M 14 13 - U	21	28 8 5/120 68	108
S		1: 6	/	Place 20 41 4-00	8 0	53	294/5 5/27 69	109
		2:ر	1. Pellolio	1 4 4 4 4 4 4 4 4 4 4 4 4 4 4 4 4 4 4 4	19 Kg (15) 43 753	19	30 8 5/129 70	110
		3:(1. Lawson	14 15 19		19	31 5 5/ 33 71	111
_		4: [). Lumby	A POLICE	24		32 8 (/136) 72	112
TEA			J. Henderso	n 0.5 0-9	115 0	9	33 1 1/39 73 34 8 1/42 74	114
		6 1	1. Triplett	10-4 X 10	8 4 83 17 31 P 12 31 L	26	35 1 7/146 75	115
<u> </u>				7536 M	18 3 18 3 19 19 19 19 19 19 19 19 19 19 19 19 19	26	36 2 7/150 76	116
		:1	R.Arif	0-112-11-12···		26	37 6 7/152 77	117
UPT		8: \$	Y. Malik	910 15 15	20 13 13 13 1		38 2 2/162 78	118
INTERRUPTED	mi α	년 9:			\\\\\\\\\\\\\\\\\\\\\\\\\\\\\\\\\\\\\\	172	37 6 7/152 77 38 2 7/162 78 39 6 6/157 79 40 7 8/177 80	119
N	SCORE	O N 10:			40 3 8	173	1140 28/17/1480	1120
<u> </u>	s C	이						



V		DIVISION O.	V 4 56 co~ b s		НОМ	ME CLUB	MODNER	VALLEY				27/10		, i , Ettettete	
	. (OPPOSITION	SUNSHINE Y	<u></u>	PLA	YED AT	ORMOND	PARK			ROU	ND No	3 CBowler N	OVER TALI	LY
	7	TOSS WON BY	MODNER VALLEY	<u> </u>	1st/	2nd INNING	GS OF	HINE YC	_ <u> </u>		014/1 5/2	TOT41		(te. & Runs	
10 2		TIME BALLS		♥2444218	RUNS	SCORED			HOW OU		OWLER	TOTAL	1 01	41	81
2			1: Rizwan ARIFF	41141141		\	· · · · · · · · · · · · · · · · · · ·		LBW	N. CO			2 R 0/5	43	-
MA			2: Yasir Malik	1 (117)	3				Gaught 02	zbun GAVI	ON	17	12018	44	84
5			3: Hauden Wilson						Bowled	N.CC	WAN	1	510/12	45	06
			4 Vicholas Triplet	- 44413444	\	6	\		Bowled	J. P	OLONDIS	28	- 20/26	48	85
	A		5: Kieran Langinionge			1 4			LBW	N.C	MAN	5	10130	47	87
	CAPTAIN		6: Daniel Zumby			13			LBW	J- F	ELEL	4	30/3	48	85
	1 1		7: JOE DELLOIL				<u></u>			OWAN Polandi		7	10/3	49	89
	VISITING		8: Brendon Lowsen	1421455			(4) \		_1 <u>_</u>				72/30	51	91
	VIS		9: JAMES HENDERS	1194			192)) , , , , ,	Bowled	Poloni		11	12 7 3/38	52	92
0 1					* *				NoT	00		1)	13 7 3142	53	93
Z W			10: REGCE CAILES						LBW	J. F		0	14 3 3/49	54	94
			11: CRAIG LOWSAN			5 6 7 8 8	141212141516	7 0 0 1	CAUGH + & BO	wed J. Polar	idis	1	15 7 3/51	55	95
5		20 1	140 - 1	210	310	5 6 7 6 9	410	7 8 9 50 WIII	NS 350 MINS BYES	SUNDRIES	1.	10.	16 3 4/52		96
		2011	130	220 230 230	320		430	100	400 BYES LEG BYES		<u> 6</u> 2_	TOTAL SUND	7 7 4157	57	97
		50	140	240 250 260	350		450 460	200	500 WIDES		5	TOTAL SUND	10 3 4/60 10 74/64	58	98
	A	78	170	270	370		470	250	550 NO BALLS		1	116	20 34/69	60	100
\rightarrow	AP.	80 272777	190	290	390		490	300	600 PENALTY EXTRAS	· · · · · · · · · · · · · · · · · · ·		TOTAL SCORE	21 4 4/22		101
	ME	SCORE AT FALL OF	EACH WICKET [SUND] 1:36	[3] 2: 38 [3]	3: 38 [3] 4:	52 [4]	5: 77 [9]	6: G1 [9] 7: 82 [9] 8:	14 [1] 9:	96 [13] 10:1	16 [5]	2 3 4/75	62	102
	현	BATSM	IAN OUT R. A	RIF Y, MAUK	HAYDEN K	ier an	DANIEL	TRIPLET	REECE	JOE G	rea B.L	<u></u>	23 4 4 175	63	103
		NOT OUT BAT	SMAN [SCORE] Y.MA	LIK[17] H. WILSON)]	TRIPLET[0] T	CIPLET[8]	TRIPLET [24]	Joe [0	1 JOE [1]	endo [2] Ha	Ma [3] Ha	nde [iv]	24 6 5/77 25 4 6/81	64	104
n		BOWLER:	s L. c c	4 5 0 7 0	OVERS	BOWLED					No		25 4 6/8/	66	105
			1 2 3	1.24::3:01:3:199	9 10 11 12	13 14	15 16 17 18	19 20	21 22 23 24		s Wide Balls Wki		27 4 7 187		107
ō		1. N. WOLLA	IND 1 2 6	1, 1, 1, 1, 1, 1, 1, 1, 1, 1, 1, 1, 1, 1						7 0	 		28 6 7/87	68	108
		2: S. ESMOR	2E 4 54419					144		$\sqrt{3}$ 0	C		28 6 7/87 29 4 7/87	69	109
		3. N. COWA	N	113 1 33 25 2						8 2	5 - 3	23	30 6 7/90	70	110
4		4: J. POLDI	VIOS :4 : 1							7.3 3	4	. 23	31 48/94 32 1 8/9 6	71 72	111
<u> </u>		5: D. PHIUIP	/ / / / 2										33 4 9/103	73	113
		6: J. FELL	= "12" 142 134							4 1	2	. 7	34 1 9/172		114
_		7: B. GANNO		.41 h •						775 1		15	35 4 116	75	115
<u> </u>		8:	THE PART OF THE PA					1///					37	77	117
RRU	FF	9:											38	78	118
INTERRUPTED SCORE	OVERS ON / OF	9:								34.3 7	10	108	39	79	119
<u> </u>	5 6	10.			VVVV	VV				104,2		100	40	80	120



TWO-DAY GAME

	D	DIVISION	0	11.4	.S.420~.	. 3 .5				Н	OME	CLUB,	,E	EAS	<u> </u>	CB	שני	.								No				
	0	PPOSITION [8]				<i></i>				Pl	LAYEI	D AT	$\boldsymbol{\rho}$	(CEH)	476)	!	020	CA S	 •					F	ROUN	D No.		-Bowler N		Υ.
Т	· 	OSS WON BY TIME BALLS FACED		TSMEN								ORED		F	-0.0	-	. V. 17.7	Τ.	НС	ow o	UT		BOV	VLER		TOTAL			ts. & Runs 41 8-148	81
	ŀ					1145	\sum		•			ONLD								W.		6	REG			7	_	.8	2 b8-149	
1	-		1: 0ZB			1144	244	मार्गि	2244 2244	74.4 74.4	4 >1															61	3	q	43	83
	ŀ		2: FEL			<u>~</u>			- 1		• //	· · · · · · · · · · · · · · · · · · ·						l l		MReck	•		thanas	-		- -	42		44	84
	.		3: GOLI		147	41								•						4+ 6)		R ISC	,		~	5		45	85
	z l		4: DE N				2001	155										\perp	Qug		<u> \</u>		regor	,		6	6 2	26	46	86
	CAPTAIN		5: WAR	<u> </u>			2441	<u> </u>											ماما				Brisc			26		30	48	88
	8		6: POLON	N1015	1	2141			• •						/			—	OWI	- 7		LF	34150	<u>-1</u>		11		30	49	89
-	NG.		7: HARR	1501	I	66 77	•											Be	<u>160</u>	ecl		At	hana	stadis		13		MM	50	90
1	VISITING		8: BANN	USTER	. 4	+41)	} —											C	ազ	nt		P	risci			9	11]	1-39	51	91
	_		9: ESMO				-										No	+ <	רטי	٠						0	12 2	1-40	52	92
	ŀ		10: NOR5		2													- (pur	ht		L.	Brisc	i		4	13	1-1+1	53	93
	-		11:							7	<i>7</i> 3							† <u>`</u> `	U								14	2-47	55	95
		12040	9 9 5 4 140	2 3+4/	5 0 7 0 0	1	2 3 4	5 6 7 8	3 9	1 2 3	4 5 6	7 8 9	140	2 3 4	5 6 7	8 9	50 MIN	NS ₃₅₀	MINS		* : *	SUNDR	IES				16 2	2-39	56	96
	ŀ	10 20	110						310 320				420				100	400		BYES	4				4-	12	17 3	2-60	57	97
			190	1 /7/	****	230 240			330 340				430 440 450				150	450	-	LEG BYES	1				+	TOTAL SUND	18 2,	3-60	58	98
	z	00 10	150			250 260			350 360				460 470				200	500		NO BALLS	L				'	1 149	193	3-65	59	99
	AT	30 P	170			280			370 380 390				480				250 300	550 600		BALLS PENALTY EXTRAS	151					OTAL SCORE		3-74	60	100
	CA	SCORE AT FALL OF EA		ISUNDI 1	20	290 [r] 2:	. 45	[4] 3:			4: G	ר וֹ׳		19	[32] 6	16:	7 i	1 7:			8: 1 L	C [1 9:1 4	q. []		[]	21 3	3-79	61	101
	HOME					 -	_				AS															- 1		3-83 3-91	63	103
ļ	Ĭ	BATSMA	AN OUT		OSBUN		G-04D				Fell				- 1						1			SETTER				3-95	64	104
		NOT OUT BATSI	MAN [SCO	DRE]	PEUF	[17] f	FELLE	[29] F	clle					>	[8]	.Pola	ndis18	Pc	<u> Janie</u>	dis[9]	251	norck	me3 (100e[0]		[]		4-96	65	105
		BOWLERS		1 2	3 4	5	6 7	8	9 10	OVEF 11	RS BC 12 1	WLED 13 14) 15	16 1	17 18	19	20	21	22	23 24	4 25	Overs	Mdns	Wide Balls	Wkts	Runs	26 4	4-100	66	106
	Ì	1LBRISCI		90100	100 1040	0000	1041100					//	1/	\overline{A}		1/	17	\overline{A}			7/	10.3		/111	2	29		4102		107
	:1		19	001040	+ 1/		71 (7)		1-42-1-		\mathcal{A}											10			3	41	28 4	4-105	68	108
_		2: J. GREGO	27	3/7	B 19	Min	118 2	9337	5-31-3-4	*		4	+			+		$\overline{}$	4	//					+		29 5	101	69	109
		3: 7. Bryan	† ¹	1	1 19			14	4			4			4	/		4		4		4			8	19	30 4	M 4-114 4-119	71	111
		4:5.Cooya	4	4/9		4120		1/1		1/1						1/	1/1				1/	5			0	50	326	5.120	72	112
		5: V NIW	/ ×	(0) 100 2	2 1 1 1 1 1 1 1 1 1 1 1 1 1 1 1 1 1 1 1	6.4.	4 X No.	2	7/	17	\overline{A}	//	1/				1/		$\sqrt{}$			7		1	2	31	33 5	5-132	73	113
		5: K. Athanoslac 6: P. Brisci	415		100 X		003		1	11		1	1/			1			\mathcal{I}	1.	//	(>		2	4-	34 6	5-132	74	114
-				1-1/M	1-2 23	5 M	72-4	**		+			+	$\overline{}$	+					\mathcal{L}		 			177	,	355	5-132 6-136	75	115
		7:				+	_//	1/1	4	1	4		\vee		4	+	H	4	4	4	4						36	10-137	76	116
		8:				1/1	_/_	1/1		1/1	4		1/			1/		4	4	4	4	1					375	8-145 8-145 8-145	77	117
S	빞	9:			1//	1/		1/1.	//	1/		//	1/			1/		/				1_					38 O	0-142	79	119
OVERS		10.				##		11		11			1				1 1	7	7		1	42.3	3 7		9	144	F	0770	 - 	120

			DIVISION OPPOSIT	TION	MV	CC	,			••••••••••			HON	ME CLI	UB.	Easc Since	Col	erurg s v	R 65	6KV	t			· · · · · · · · · · · · · · · · · · ·		DAT ROU	E 3 /	Vov 20	VER TAL	. 10/11/19
1.	l	T	TOSS W					EY.					(st)	2nd IN	INING	S OF	En.	ST	cog	UKG		· · · · · · ·	<u></u>				··•· ,	Bowler	No. Kts. & Runs	
No 2			IN TO	OUT FACE		BATSM		1110	22 32	20	36	F. 10	RUNS	SCOR	ED						F	HOW (OUT	asky Po	BÖWLER		TOTAL		43.10	7
RE						B0216					142 4	14141	U	' —							Ca	ugh	i c born	Po	Laned	cr	5/	220-3		and the second second second
MPI					2: M .	Rechic	<u>Li.</u>	124	14444	$\rightarrow \rightarrow$											Caval	r B.1	ial Gov	ding Harris	***************************************		23	310-4	13 4 4 . 10	7 66
5						Johns Co			>>												* LB	W					1	420-5	414-1	ð) 4
					4: V · I			42	41447	7		•	· · · · ·									ule	<i>~</i>	Polen			1 2 2	5 10-7	40 45-11	1 88
		PTAIN				Brya	· +·	13	\(\frac{1}{h}\)															dire o	neda	*	23	020-13		
		14				co o-c		- 4	12/												Laughe	5 Bel	Lid on	Banni		43	1 12	7 M	47 4 7- 1	b ⁸⁷
) 9			-			41	// 22.1111	17 L 4 8	77										LBU			Polan	dis		0	0 1 6-25	48 [7-12]	
		VISITING			1	Bris	PA .	17.		A	<i>}</i> /										Cayo	ghts	so, and	15 Bank	ister		21	1	50 1 7-13	
		VIS				Athan			12				· · · · ·								LB	لبا		Poli	צוֹמואי		4		51 48-13	
Ž					9: P. E	BRISCI	,	22	•								7				Cavar	K+B	owled	Por	อัลเพอ		4	12 3 0-39		
Ň						Fiml		112	4												not						1	13 1 0-42	53 48-12	93
PIR					11:3.C	(C300)	/	117	>>												Run O		1	COLCO	שר לאמוכר	nserte	1	14 3 1-47	54 1 Q-14	94
2			10 1 2	9 1/ 2 6	7 8 0 -	128	4881	_ 04	1 2 3	4 5 6 7	8 9	1 2	3 4	5 6 7 8	3 9	1 2	3 4 5	6 7 8	9 50		350 MINS			SUNDRIES			'	15 1 1-52	55	95
			20		100		1-1-7	22	0		3	20			410)			100		400		1111	COMPLIES		-	11	16 3 1 -57	56	96
			40/		7 746		FIT	24			3	40			440)			150		450	LEG BYES				1	TOTAL SUND	17 4 1 -61	57	97
		Z	60	<u> </u>	160			25	0			60			450				200		500	WIDES	i					18 3 1 - 62	59	98
		PT	80	<u>+</u> 7	180			270	0		3	70 80			470		$\pm \mathbb{H}$		250		550	NO BALLS PENALTY	1111			4	146	20 3 M	60	100
	₩	CA	SCORE AT	FALL OF F	EACH WICK	FT (SHND)	1 1		2	- Γ <i>ω</i> 1	3	90	72		490		14(1	S	300	 6	600	EXTRAS	7	Т.			TOTAL SCORE	21 4 M	61	101
	**	HOME		DATO	A L I C :-	[00140]				[5]	o. 10) <u>၁</u> ၂ (5J 4:	107	[8]	100		6	607	[8]	HI .	[8]	^{8.1} 116	, [] 98	131			22 5 1-67	62	102
		Ĭ			AN OUT		Rechi	<u>lli</u>	Johns	tone	Hoa	re	во	21/1	J 1	Berg.	websery	Co	oray		Bryan	t.	Athan	asiadis P.	BRUCI	Tite	Luca B	23 42-71	63	103
			NOT O	OUT BATS	SMAN [SO	CORE	Bozik.	S [20]	Bozil	હું કેટી	B6211	kus [so	9 81	yant	[/]	Jam	6.1[]	Br	bat	[1]	Brisei	[4]	L.Kan	; [5] ८.	KRISLI W	2 7 70	imba! [2.]	24 5 2-78	64	104
IPS			В	OWLERS		1 2	3	4 5	6	7 g		OV	EKS E	SOWLE	ΞD										- N			25 4 M	65	105
) E		ľ	1: RAN	Jane		0000 000	0130		20030	63 5 te3	****	10 0.00	1/2	10	14 15	16	1/	18 22	19 20) 21	22 7	23 24	25	Overs Md	1			26 5 2-81	66	106
S		- 1	1: BAN	4	IEK	04- 0-1	4 0002 5	M E	वर	5-9 6-12	25-17	6-16-7/M	0-25	M	M	1 m	·}-29	7-36	14/	18 2.5	1/		11	206		2	\$3	27 4 2-85	67	107
ļ			2: ESM		1 3 1	6-2	3 6.9	2.19		4/		1	1/					4		1			4/	4	И		19	28 S 2 - 36 29 4 M	69	108
			3: Harr	ison		99 93	. " "K	1-23	4 00			//				17				1/		//	11	6 1		1	21	30 S 2-95	70	110
A			4: Polar	idis		***	0 0000	00 X 000	9 9409	* 0 · ×	1:1:	XO	Y Only	• • • • • • • • • • • • • • • • • • •	22 00	0 0 0 0				/	r r		\mathcal{I}		1	1		31 62-94	71	111
TEA		- 11	5:J. Fe			0-2	0-41	0 0 40	14	M 2:13	2.15 3	-15 4-1	5.30	5.21	6-	23/6-7		4	+	+	KK	4		16°3 4		6	24	32 , j 2 - q5	72	112
					· · · · · · · · · · · · · · · · · · ·	10-5 0	12 25-15	g-16 2-:	20//		$\angle \angle$			4	4			4		\mathbb{Z}		4		5			20	33 6 M	73	113
-		4	6: J · N.	rsetur		6.2	1°*M						1//	4		1/				1/		//	1/1	3 2	.		2	34 I M	74	114
Ü	- 54		7: Pene	eise .		0-1			1/1	4/		1/						1		/		//	17	1				35 6 M	75	115
INTERRUPTED			8:				1/		1/	A		1				11		\mathcal{A}		1		\mathcal{L}		1			- 1	36 1 2-102	6	116
RRI	111 40		9:				XX		XX		\mathcal{L}				+			4	+	+	KK	4	+					37 72-103 38 1 2-103	7	1117
I	SCORE	ON / OFF	10.	i		KK	*	<u> </u>	XX						//		4					4	1/1					39 43 -104	9	118
	<u>8</u> 6	Ó	iv.	The first							//				1/	1/1	1		1	1/				55.3 13		9	140	40 1 3 . 105		120



DATE 10-11.2018

HOME CLUB ENST COBUNG DIVISION DIV 4 5 CCONDS PLAYED AT BREARIEY ROSENVE ROUND No. 4 **OVER TALLY** OPPOSITION MODNES VALLEY MONEY VALLEY 1st/Eng INNINGS OF MONEY VALLEY TOSS WON BY... 1 0-0 4 7 5-77 BOWLER RUNS SCORED BATSMEN 42 35-81 GREGORY 21-1 bowled OZBUN 43 75-81 11-3 0 BRISCI CAUGHT 4 3 5-8 2 M FELLE ATHANASIADY CAUGHT 3211447 5 75-8 3: DE NEISE .2 M GREGORY 4 4 **5**-83 BOWLED 4: BANNISTER P 14-3 47 1 5-87 GREGORY 0 CAUGHT 5: WARD 44117111124142214411 48 4 5-87 24-6 52 OUT NOT 49 15-87 POLONIDIS 148 1441221421111 DVT 50 45-90 2 M NOT GOLDING 14-9 85-91 HARRISON 12 24-18 52 2 5-93 ESMORE 8 5-97 54 2 5-106 13 M 5 4 M 1034-31 SUNDRIES 144-3 BYES 14 WIDES 94M +M [] 5: 35 SCORE AT FALL OF EACH WICKET [SUND] BANNISTER WARD OZBUN FELLE **BATSMAN OUT** GIBUN [0] DENEISEOI DENEISEOI DENEISEOI POLONIUNISI NOT OUT BATSMAN [SCORE] OVERS BOWLED
9 10 11 12 13 14 15 62m Overs | Mdns | Wide | Balls | Wkts | Runs 17 18 19 20 21 22 23 24 **BOWLERS** 1. J. GREGORY M 2 1 3 4 5 6 7 8 9 10 11 12

1. J. GREGORY M 2 1 3 5 1 1 M 3 20 3 2 4 M

2: L. BRISCI M 3 4 5 6 7 8 9 10 11 12

4: P. BRISCI M 3 6 6 6 8 9 10 11 M 10 13 M

4: P. BRISCI M 1 2 3 5 M 2 8 M 2 51 11 5 15 4 10 65-51 0 5 4 0 0 5. S. COORAY 1557 6 0 6T BRYANT 65-62 0 0 4 1 5-67 7: J. Trimboli 0 5 2 O 8: W. Hoare 35-77 75-77



TWO-DAY GAME. NOVEMBER 17 & 24- DAY 2 WASHED OUT.

HOMECLUB Moonee Valley DATE 17/11/2018 DIV 4 SECONOS ROUND No. 5 **OVER TALLY** TOTAL 1:M. 028UN 2 14 C. CAMPBELL L.B.W 414145 2: M. ESMORE 14 caught C. PLUMMER 3: M. GUACI Bowled (. Campbell IM 5 6/10/ 00 444141114411 4: S. SHARMA 31 20/5 B. Funnel 5: D. RETTINO J. R. ppoint Bowled IM 14111111 J. Rippon D. JUKIC 12 414111214114121141 36 D. CLARKE C. CAMPBELL CAUGHT 4414114114 P. GOLDING 31* IM 21/18 5 HARRISON 2 4128 92 C. CAMPBELL PowLED 1 1/20 10: S. ESMORE BOWLED CEAMPBELL 2 1/25 11: S. NORSETTER CAUGH C. PLUMMER MWI 1 6/29 16 2 WM SUNDRIES 28/19 BYES LEG BYES 4171 WIDES 146 SCORE AT FALL OF EACH WICKET [SUND] 1: 17 [5] 2: 25 [6] 3: 25 [] 4: 49 [] 5: 67 [] 6: 80 [] 7: 129 [] 8: 129 [] 9: 129 [] 10: 44 [] 22 2 M 1 2 3 4 5 6 7 8 9 10 11 12 13 14 15 16 17 18 19 20 21 22 23 24 25 MGuaci D. Rettino S. Sharma D. Jukic D. CLARKE J. HARRISON S. ESMORE J. NORSETTHA 02 BUN BATSMAN OUT ESMORE ESMORE [10] GAUGE [3] S. SHARMO] S. Sharma [49] D. Tukk [6] D. Clarkey P. GOLDING [15] P. GOLD [] P. GOLD [] NOT OUT BATSMAN [SCORE] Overs Mdns Wide Balls Wkts Runs **BOWLERS** 1: C PLUMMER 15 2: C. CAMPBELL 3. J. RIPPON 27 4: M. FRY 13 5: B FUNNELL 13 5567 4 3 5-72 5577 5 6-85 3 6-85 39 56-85



٠.		OPPO	ION D SITION WON B	S	120	HAM	14	AL	-L6	 								DI A	VED	ΛТ	00	a m	50° 50° 50°	\circ	PA	RK		AL	€									フ/リ No. 5		Bowler	OVER		LY	
			ME BA	LLS		RAT	SME	N		T									sco										Н	-	ОИТ			ВО	WLER		TO	OTAL	1 1	1-1	41		81	_
				1	\mathcal{O}	18)Ei	mp:	Sev	14	420	7 411	<u> </u>					$\overline{}$	/								NOT	-	TC								3	קב	2 2	17			82	-
				2	2: M	4	7-1										<i></i>) 9 <u>}</u>		/									<u>Dov</u>	NLE	D.		ES	mor	E			ව_	43	24 M	44		84	+
				3	3: N	. Cx	RIF	FIT	HS	Ш	L				$\overline{}$:	•	.		\geq					4	10_	F C	5						·		1	<u>3 </u>	5 1	25	45		85	
	_		e V	4	1:							·				$\frac{}{}$		420	χ. Δ	1 2	· · · · · · · · · · · · · · · · · · ·	$\frac{1}{2}$												- 1					<u></u> 3		46		86	_
	CAPTAIN				5:							<u>:</u>					$\overline{}$		Z		EV V		_										_						7 1	27 M	47		87	+
	SP S			. [3:															0	Ö.	<u> </u>	2	$\frac{}{}$				1										1 X	٦٩	35	49		89	+
					7 :																~		402			/		_											10 3	3 m	50		90	
	VISITING			8	3:									-										く				1_		-										m	51		91	_
	>	-		,	9:					-												\leq																in vi	12 3	36	52		92	+
				1	0:																		/																13 Y				94	+
				1	1:				, 4																														15		55		95	1
		10		82	88	10	2 3	4 5	6 7	3 9	210	1 2 3	3 4	5 6	7 8 9	9 310	1 2	3 4	5 6	7 8	9 41	0	2 3 4	4 5 6	7 8	9 50) MIN	√S ₃₅₀	MINS	—		S	UNDR	ES				-7	16		56		96	\rfloor
		30			11	20 30					220 230	$\pm \mathbb{I}$	\blacksquare		\blacksquare	320 330					42 43	30				10	0	400		LEC BYE						++	_		17	-	57	ļ	97	+
		40 50			·	40 50					240 250	\pm	\pm	\Rightarrow	\pm	340 350					44 45 46	50		#		20	0	500			S ES 2					2	1.7	TAL SUND	18		58		98	+
	APTAIN	70			1	70			+		260 270 280	#	$\perp \downarrow \downarrow$	\pm	\pm	360 370 380					46 47 48	70	+	\perp		25	0	550		BALI PENA		V.				4]'/	37	20	1.	60		100	+
	CAP	90		Ш		90		廾			290	世	世		井	390		#	Щ		49	90				30	0	600		EXTR	AS			.T.	•		-	AL SCORE	21		61		101	
	ШĚ	Sco	RE AT FALL	OF EA	CH WIC	KET [S	SUND]	1:	1	[[1]2	:		[]	3:		[] 4:		[] [5:		[]	6:		[7:		L] 8:		<u> </u>] 9:	L] 10:		[]	22		62		102	
	HOM		BAT	SMA	N OU	Т		n	1.1	FRY	Ц														<u> </u>												-		23	-	63		103	+
Щ		N	OT OUT E	BATSI	MAN	SCOF	RE]	D	em)Sey	<u>[e</u>]			[]	ıl,		[] .		l	:]			[]			[]		[]].]]		[]	25	-	65		105	+
			BOWL	ERS		T_1		2	3	4	. 5	6	7	8	9	10	<i>OV</i>	ERS	BO	WLE 3 1	D 4 1	15 1	16 1	17	18	19	20	21	22	23	24	25	Overs	Mdns	Wide	No Balls W	/kts	Runs	26		66		106	
37		1: (s. Es	ma	o z	×	, L	40	200	· · ·	بيائي		1	17	T	1	1	7	1	7	7	\overline{A}				\overline{A}	\overline{A}		\overline{A}	\overline{A}			5	1	•	P	1 -	18	27		67	ļ	107	\dashv
7		2.	5. H)	7	<i>D</i>	V			-	#	/	1	1	/	1	\mathcal{I}		\forall	/				7						.5	—	_	2	_	16	28	+	68		108	\dashv
		2.) + 1-70	JAK	isa	-0		•		٠,٠,		***	-		+	+	+	+	\mathcal{X}	orange T	\forall	+	\forall		\exists								b					7	30	1	70		110	\dashv
			<u>D.50</u>				., 1	M	m	1	3;;		1	*	+	+	+	\	X	+	+	+			$\overline{}$			$\overline{}$	$\overline{}$					<u>ر ا</u>	-		0		31	1	71		111	
		4: <	1.40	భ్రక	TTER		₹\ 	1	4			/	/	4	4	4	/	1	4	4	4	4		4	4	4	$\langle \cdot \rangle$	$\langle \cdot \rangle$	4		$\langle \cdot \rangle$	4	2	1		- '	-	<u> </u>	32		72		112	\prod
		5:	e d				1	4	4	4		\angle	1/	1/	1/	1/	1/	1	4	4	4	4	4		4	4	4	4	4	4	\triangle	4			-				33	-	73		113	\dashv
		6:		· 									1/	1/	1	1	1	1	1	1	4	4	4	4	4	4	4		4		\triangle	4							34	+	75		114	H
		7:	-				1	1					1			1				1														-					36	+	76	-	116	
		8:					1	\mathcal{I}	\nearrow				1	1	1	1	1	1	1	1	1	7	1	/	1												7		37		77		117	
111	, L	9:					\forall	$ \nearrow $	\forall			/	1	1	1	#	1	1	1		1	\not	/			1			\forall										38	-	78	-	118	
SCORE	ERS	10:				+	+	+					+	X	+	+	+	X	\mathcal{X}	\forall	\mathcal{A}	\forall	+	\forall									14-	17			1	36	39	-	79	-	119	H



TWOODY GAME. DECEMBEN 1 X 8

	Y		CIONIAN TORF CRICKET ASS		0				204										. /							,					
			DIVISION	VICI	t ee v	D.1	<i>'U</i>	.4				HOME	CLUE	3 MI	ANIB	YRI	NON	4 PK		57/1	MNY	<i>S</i>			DAT	E 1/12	118		/. F C C C E E		
			TOSS WON BY.							•••••		PLAY!	ED AT:	MA	14 157	MA	DIVY	PK	10	1 17	ANTS					NO DIND	6	Bowler		TALL	Υ ,
7		Τ	TIME BALL	S	BATSML	EN	T				RL	JNS S	CORE	D	<u>OF</u>	.10.00	OWE		VHC		Y······ IOW O		······································	BOWLE		TOTAL			Vkts. & F	tune	
2 2			2 (3)		COMI	RD.	1441	3 }}													AHT	<u> </u>	1 6	BUETT	K	TOTAL		10	41		84
I E					FELL		12.22	23(·									2	13	- 3	2 4 1 4	43		00
Σ							224	\leftarrow		30° - 10°										AUGI		•	-	VCASTER		7	1 2	2 1/8	44		84
					ESMOR		112	//	ty a contract to							-	-			CAUG		·····	1 5	HAW	7.4.	8	51	1 11	45		86
11-		Z		4: 5	WARL			77												BOW	LEO		NE	EWETT		4		2 16	46		58
.		CAPTAIN			TELZ		4 >>	1115												BOW	ILED		51	4AW		4	- II - -	1 21	47		87
					CLARI		4114		ifrecor												20~)	1	204		13	• 2	2 26	48		88
		NE		7: 16.	KAN	CHAN	4124	F1431111	441111	<u></u>											V0-	T		DUT		37		26 26	49		89
		VISITING		8: J.)	HALRIS	50N	4									-					عبان			NEND	20	4		1 26	51		91
-				5J.N	Jopest		/ >>												_		20N			OT DUT	<u> </u>	- 7	\neg	3 2/30	52		92
UMPIRE No 1			44	10.0	TAYLO	Q	141	}													BU					+ -	13 4	+ 3/30	53		93
IRE				11:P F	SMIT													7717					+3	0100	DER	+ (14 3	3 4/35	54		94
			10: 20: 40: 60	200			9 040	1 2 3 4	5 6 7	8 9	1 2	3 4 5	6 7 8	9	1 2 3	4 5	6 7 8	9 50	MINS 35	50 MINS	<u> 18u</u>		UNDRIES	SVENT	EK-		15 4	41	55		95
			20/	12/	0		220			310)			410 420				100		00	BYES		ONDINE		4	1 /	16 3	41	56		96
			50	140			240			340				430 440	44			150	4	50	LEG BYES	1			17	TOTAL SUND	17 4	\$/40 2 114	58		97
		Z	50 // 60 // 70 //	160	0		260		100	350 360				450 460	$\pm \pm 1$			200		00	WIDES		4				\mathbb{H}	H 53	59		99
11.		T T	90 //	181	0		280			370 380 390				470 480	$\perp \perp \perp$			250		50 	NO BALLS PENALTY EXTRAS	<u>/</u>				105	20	3 53	60		100
z \		C	SCORE AT FALL OF			1: 8		2: 30	[113			4: -	ا اسم <u>د</u>	1 5	110	<u> </u>	 6	/ / · · · · ·				o. ***	2 [1]	. >>		TOTAL SCORE	- 1 21 kg	56	61		101
		HOM	BATSM	MAN OUT	·							T	-					66 [105[6]	_ 22 3	3 64	62		102
				2		FELLE		M ESMO				TER		_	ARD		Ce	ARKE	14	ARUS	01	VORES	TER!	TALO	RIG	CONTENTA	23	66	63		103
			NOT OUT BATS	SMAN [S	CORE]	CUMBO	[/]	CUMBO	[13] u	VARD	[0]	WAR	0 [1	11 a.	ARKE	[6]	KM	CHAN [121 (ANCH	AN[23]	CANCU	IAN[23] K	ANCHA	36 2	经解约	24 5	77	64		104
STUMPS			BOWLERS	3	1 2	2 3 4	4 5	6 7	8	9 10	OVE 11	RS BC 12	<i>WLEI</i>)										ldns Wide I	No		26 5	79	66		106
STU			1: D UMBER	25	- M	M 2	4	······································		77.7	4.4		1	17			\overline{A}	77	$\bar{1}$		7		11 "		Dails WKI	19		80			107
		- 11	2 M LANCA	KIRA	1.12: 2	9 11 2 12 12 12 12 12 12 12 12 12 12 12 12 12 1	3				19													3		37	28 6		68		108
		7		JI FAL	4.11	8 12	7/14	14:	+							4	4	4		4	4		<u>5</u>			17	29	81	69		109
			3 N SHA	W	14/1	9 17 2	[3 M	2/15		4		4	4	1/			4	4/		4	4		6	2	2	- 18	30 6	8/87 90	70		110
TEA Z	34	(4. J NEWE	JT	Jan /	6 M	14 21 17	210 1		4	1/1			1/							//		7	2	2	. 19		90	71		111
1	37	\ [5: A. LIDDA	ع_	3	2	4/	//		//	1/							//							38		32 O 33 4	90	72		112
			6: D. GOVE	NICEO	17 X			*:: X	11		1/	1				\forall									3		34 6	96	74		114
		1		SAUE	TI A	12 M	10 111	411	XX					+	\mathcal{C}	+		/		4		//	-	2	<u> </u>		35 4		75		115
ET.		-	8:	nuz	12/	4//	+		// /	4	//	4	+	+	\angle	4	$\langle $			4	4/		<u> </u>	>		- 4	36 6	101	76		116
RUF		-	<u> </u>		$\angle \angle$		1			4			4		4	4		1/			1/			-			37 4	103	77		117
INTERRUPTED	RS.	빙	9:			1//	1/		1/1					1/		/	//				//	1/			2	Ro	38 6	103 9103 105	78		118
= 8	OVERS	ON / OFF	10:	• .			17			//	1/		//	1/		\overline{A}	才,	1/			//	1	9.2	2	10		39 4	105	79		19
						<u> </u>				<u> </u>					$\angle \angle V$		-V			/ /					10	1010	[40 (a	10)(0)			120



	1055 WOI	A BA III (A	NEC VAL	-6.Y.								OF. M	MIKI	97.5	90.70	 /.			· · · · · · ·	· · · · · · · ·		· .				/kts. & Ru		
	TIME IN OUT		BATSMEN	$-\downarrow$	414	311			RUNS							-		OW OU	<u> </u>	+-	BOWL			TOTAL	11 	41 3 3		81
		1: 1	PUSSALLE S. JEFFRIE-		14.12.1	\\\\\\\\\\\\\\\\\\\\\\\\\\\\\\\\\\\\\\	7 37	45	52 [11] 03	2101	67	12/2) 	1			LB				ANC		_	13	2 X M		となる	83
		2: -	JEFFRIE-	WEI	JAIS.		TATE	LACET	CITIV:	2171.	34(1)	TZ Z	iithn	4			LE	<u>M</u>		1 K	ANI	UAN		89	12 M	44 8		84
	· .	3: G	M'EMONIGI		444	+2x)											Bon	ILEP)	No	IRE	TER		21	1 8	45 33		85
1_		4: 7	AYAWEERA		11141	2411111	11122	7117	>					-	*	(w	nati	4 Par	3CFR.	serrer NO	DSET	TER:		33	. 2 m			86
CAPTAIN			J.SHMN	1	$\rightarrow \rightarrow$	ab	.91	. 55	6	9			7			Q.E	TIPE	D 01-	7	i.	. 4 1				7 1 M		1167	87
AP			· Brown	1	पादा	F47144	1443	44161	-146	`\`\\							-W	LED	<u> </u>	5	417	H		69	214		173	88
			GOVENDA.	20 1	31 >>)										X	7000	betti	Clarke	1 2				\$5	0117		113	89
VISITING					245				,								-				MIT			マン	10 1 22		174	90
SIX			·UMBELS		1424	.21												<u>red</u>			<u>111</u>	1			1 34		1179	92
			NEWELT														· · ·	07			7.			13_	13 2 E 4		191	93
N		10: 🖈	:LIDOLE													\perp	20	PC		C	UT			<u> </u>	4EC	54 2 2	193	94
		11:	er english									· · · · · · · · · · · · · · · · · · ·				<u> </u>									15 3 1/67	55 1 3	197	95
	10 13	7 2	-/ R 3+ 8 6	7 8 4	240	2 3 4 5	0 7 0 9	310	2 3 4 5	5 6 7	8 9 410	1 2 3	4 5 6	6 7 8	9 ₅₀ M	IINS ₃₅₀	MINS	- 1.	SU	JNDRIE	S	' w. z			164 168	55 2 3	201	96
	30		130		220	##	-//-	320 330			420 430				100	400		BYES LEG	* *	<u> </u>		-	4	7	3 /77	57 1 3	211	97
	50	才丰丰	140	7/	259		-/	340 350			440 450				150 200	450 500		LEG BYES WIDES					1 9	TOTAL SUND	18 4 1/88	58 2-3	217	98
A	60 70	1 = 1 1	120		260			360 370			460 470				250	550		NO BALLS	Ht				5	158	3/92	59 7 2	1221	99
APT	86	4 1 1 1	190		- 280 290			380 390			480 490				300	600)	PENALTY EXTRAS					7	258 OTAL SCORE	20 4 /9	81 5	23 4	100
E C	SCORE AT	FALL OF EACH V	ICKET [SUND] 1:	53	[3] 2:	100	5] 3: \	41 11	61 4: 7	31	[7] 5:	237	[1]	673	7 [7] 7: 5	248	[7] 8:		[]	9:	[]	10:	[]	22 4 3/10	62	b27	102
НОМ		BATSMAN C	UT P.	ALLE	- М	MONIE	15 577	SAIL IN	00 A					1											2 5 2/108	· 5	242	103
-																				r 1	······			r 1	24 4-2/117	64 6	1249	104
	NOTO	JT BATSMAN	ISCOREI 176	FRIE	1211 75	HUE7	PO > 71		/ERS			COUCH	1947	D. W	NYCKY	01 7 (WWE	(1141)	T:	1.1	· · · · · · ·	[] No	Т	L J	25 5 3/16		249	105
	ВС	WLERS	1 2 3	4	5	5 7	8 9	10 1	1 12	13	14 15	16	17 1	18 19	9 20	21	22	23 24	25	Overs	Mdns Wi		Wkts	Runs	26 4 2/12		1/258	106
, (1: 448	RISOH	77	2 1	3	24	ma		201,2			1/	A		//					14	4		0	55	27 5 2/12	67		107
"					1:1:14	1	27	3 6	/	17		イオ			1/		1	//		11	3		B	42	28 6 2/12	68		108
	2: FEL		M M (3) (3) (3) (4) (4) (4) (4) (4)	3:5		3	30/3	7304	1	ff					\mathcal{X}			//			7	61	2	25	29 5 M	70		109
	3: KANO		1/9//3/	ln sti	4/11/	1/0 M	102/1	5//	 	+	$\angle \angle$		<u> </u>	4	 		4	<u> </u>		9	1	71	9,000		30 6 2/12 31 5 M 32 6 2/13 33 1 2/13	71		111
	4: ESN	MORE	95 3	4 1	131	35 42			4/	14	4	1/1	4	4	4/			4/		7	0		0	42	32 (2/13	72		112
	1	LSETTER	To xho	2		יאלאלי	115					1/	/		1/					9	3		2	15	33 12/13/	73		113
	6: SM	т н			14.6. X	247		1/1	//	1/	1	11	1	1	1		1	//		8	1	141 A.	3	36	34 6 ² /132 35 / M	74		114
			3	M	THE STATE OF THE S	IN SHIT	2.A			/ /		$\mathcal{I}\mathcal{I}$					\mathcal{T}				$\frac{1}{2}$		0	3	35 / M	75		115
	7: CO1		0 100,000,00		1	(4)	//	XX		H	4			4		H	4			1	0		, S	C	38 2/14 37 32/47	76		116
	8: TA-/	108	13.16	7 4.1	12	96/			//	14		14			4		4	4/		6	0		0	18	37 S2/A2	77		117
1			1:5	1/	1/1/			1/1/		1/							//		1	٠2	0		0	5	38 8 3/14 39 5 3/15 40 8 3/15	78		118
. 9	10:			1	r	<u> </u>		11	7	1 1		1 1								6.2	12		7	257	33 - 01 13		1	120



		DIVISION	DIV 4	V	TCA	, 	·			H	ЮМЕ	CLUB	M	1211	342	NO	rs p	W/	STI	MA	27	<u>ک</u>					8/12	18		n A iA	111	
	. !	OPPOSITIO	N MOON	CE VAC	UEY					F	PLAYI	ED AT.	MA	RIB	YRN	9~	۹ .	nd K					:		F	OUN	ND No. 6		C Bowler N-		TALLY	
N		TIME OUT		BATSME								COREL		JF ! :		2.23.9				HOW	OUT	· · · · · · ·		BOWLE	ER	Т	TOTAL		4 ×	(te. & Ru	<u></u>	πT
2		IN OUT		Cumb		411 >>													CAU				NE	WETT	-		6	2 2		49	- •	.
<u> </u>			 	-Felle		111424	41 >>		100 4				7.2.1.1.1						CAU	GHT	4 * * *		TAYE	TWEELL	7		18	3/	8	43		0
E				KANCH	An1	211/214	412223												CAU					SAUE			21	4 2	9	44		4
						131324	4111441	222	232114	50 1 11114	41114	4421					,			UED				CASTER			73	5 /	19	45		6
	Z			WAR		<u> </u>			•				<u>, </u>						SVW		NOT	_								47		,
	CAPTAIN		5: 1	Clarke													, .	Ç. F			707		00	/			1/	\rightarrow	1/27	48		18
			6:														N.				······································					-		9 3	2/27	49	84	10
	VISITING		7:																					·····			1	10 4	30	50		10
	ISI		8:																									I		51	———————————————————————————————————————	11
-		1	9:			<u> </u>			·																	i			38	52		12
			10:									• .																13 5	51	54		3
!			11:																·									I	53	55		16
		4 2 3	BETER	110	45/1/	9 1	2 3 4 5	6 7	8 9	1 2 :	3 4 5	6 7 8	9 410	1 2 3	4 5	6 7 8	9 50	MINS	₃₅₀ MIN	s		SUN	DRIES					1 `	60	56		16
		20	7///	120/	4#	220			320				420 430	_			100		400	BYE	s 24	12		٠.		8	9	17 4	69	57	9	7.
		38		140		240			340 350				440 450				150		450	LEC BYE	-			<u> </u>			TOTAL SUND	18 6	73	58	8	8
	Z	68		160		260 270		盽	360 370				460 470				200	l	500 550	NO BALL				•			138	19 4	81	59	9	.9
į	PT	88		180		280			380				480	-			300		600	PENAL EXTR	LTY						TOTAL SCORE	20 /	88	60		00
	გ	SCORE AT F	ALL OF EACH W	ICKET ISUND	1 1: 2 7		27	1 13			4:	12 %] 5:	 	<u></u>	6:		[]	7:	-] 8:		[]9	l:	[]		[]	21 6	94	61		01
	HOME				1					-		J-				-			· · · · · · · · · · · · · · · · · · ·		1			· · · · · · · · · · · · · · · · · · ·				23 6	97	63		03
	Ī		ATSMAN O	J I	CUHBO	F	FUE		KANCHA	N.	WA	RD_	_							•	- =							 	100	64		04
		NOT OL	T BATSMAN	[SCORE]	FELLE	[18] K	ANCHAN	[0]	WAND	[57/	CLAR	(É [<u>[[]</u>	<i>^</i>	[]			[]		[]	- i -	[]		[]		[]	25 6	101	65		05
		во	WLERS	1	2 3 4	5	6 7	8	9 10	OVE) 11	RS B 12	OWLE 13 14	15	167		18	19 2	20 2	22	23	24	25 Ov	ers M	idns Wide	No e Balls	Wkts	Runs	26 /	105	66		06
		1: 12	MBERS	::4::	1	1.1	2711-11-13			1/			7>		1	X		A_{i}	/ /		\overline{A}	/ -)				25	27 6	107	67		07
1 d 1 1 1 1 1 1 1 1 1 1 1 1 1 1 1 1 1 1				11.17		2 19	74/15	\mathcal{A}		//			\mathcal{T}			VOV.	X	T			1			w			+ , -	28 7	3/108	68	——⊢	08
		1 1 1 1 1 1 1 1 1 1	ANCASTE	114.0.	2 3 1	6				+			/		X_{\downarrow}			\times			$\overline{}$	4				1		29 6		69		09
		3:5 JA	<i>MAWELLA</i>	6	Vm 9		2+22		//	1/		//			4	X_{\downarrow}	12			/	4	<u> </u>			ļ	1	9	30 7 31 6	116	71		11
		4:5 N	EWETT	Wh	3 8 1	0 19	27			1/							\times	>\\\\\\\\\\\\\\\\\\\\\\\\\\\\\\\\\\\\\\	\times			1			* * * * * * * * * * * * * * * * * * * *		27	11	125	72		12
		5: A L	DOLE .	244	3 8 1	17				/			1/					\times	3/2	\searrow		1			3 4 4 7		12	33 6	135	73		13
				1	1 1 2 1 1 8 2 12 1		10 22	11.4.	1-1-1-4-114				//				$ \nearrow $	\nearrow	1	1	\forall	17	5				41	34		74	1	14
		1 -	VENDER	11.X.	11: 11:1	8 14	20/12	7.8	31/4				\mathcal{L}				+	+	X	3		- -	_		+		9	35		75		15
		7: N P	ISSAUE	11-1	3 4			\bowtie	//		$\mid \leftarrow \mid$	//				4	4	_/		K	01	4	2			1	7	36		76	1	116
		8:	8			1/1		4		1/			1/	\square	4	4	4	4	1/			4					129	37		77	¹	17
ORE	SS	9:								1/			1						1/									38		78		118
SCORE	OVERS ON / OF	9:			11.	11				1/			1				1		1/		7	3	4-			4	129	40		80		120

Moonee Valley Seconds

Round 7

December 15, 2018.

Home.

Moonee Valley drew with East Coburg – washout



DIVISION DIV 4 V TCA
OPPOSITION Caroline Springs
TOSS WON BY CAROLINE SPRINGS

HOME CLUB MOONER Valley
PLAYED AT OYMOND RESERVE

191/2nd INNINGS OF MOONES VALLEY

DATE 22/12/19

ROUND No. 8

22		Τ	IN TI	M E OUT	BALLS FACED		BATSMI	EN						F	RUNS			00 0)F!!!					<u> </u>	HOV	V OU	T	<u> </u>	ВОИ	LER	1/2	TOTAL		Vkts. & R	<u>ans</u>	81
Ž					4 .	1: M .			\rightarrow	\rangle															-Bh	/		B. F	JULI	IER	All	0	22 1	42		82
MPIR	* *					2: M/	GAU	CHI	$\frac{1}{2}$	<u>} </u>														CA	VG+	1		D.H	ANL	TT		Ť	3 1 1/5	43		83
5						3: () . [LAWS	ON		r4)														CAL	1C-1	IT			JLH		7	/2	12/13	44		84
		z				4: M.	GREE	NVILLE		124	- Z													LB			:		(EHI)			19	· 22/2	46		86
		IAT			. 3.	5: 5-1	MARD			41111	// 47	41116	/												SUH	T		1. 2	1 2 7 2			30	112/27			87
		CA				6: 1 -	FELLE		12			/21												RU	IN	OUT						3	• 23/36	48		88
		VISITING CAPTAIN				7: D.	CLAR	KE	2-1	11111	2611	144	1122	1/22	(11										ow L			В.н	IULH	ERA	_r J	43	9 1 3/3/	1 49 50		89
		ISI				8: D.	JUKI	C	1/7	//	- 3															BEH	פתו					3	13/45	51		91
-		1				9: B.	GAN	NON	j. 2.;	17-11/	12111	' } }													Ow F			B. Hu	L MER	لهم		16	12 3 4/46	52		92
Š H						10: 5.	Esmo	ORE		<i>></i>															نسان ∈				ULHE			0	13 44/48	53		93
PIR						11: 5,																			Ned				5T			0	14 3 4/52 15 4 5/5 3	55		94
5			10	2 3	384	10 10	111	£ 52-6 7-	8 9 - 2	210	2 3 4	5 6 7	8 9	1 2	3 4	5 6 7	8 9	410 1	2 3	4 5 6	6 7 8	9 50	MINS	350 MI				INDRIES					16 35/54	56		96
			30				/-	7//>	2	230			3	30				420				100		400		ES 4				-	2	10	17 4 5/57	57	•	97
		z	50 A			150 160			2	250			3	40 50 60		1		440 450 460				200		500		ŒS DES					6	TOTAL SUND	18 3 5/5	58		98
		PTA	-70 / -96 /	7=		170 180			2	270			3	70 80				470 480		#		250		550		IO LLS 11					2	137	19 4 3/66	60	9	00
		S				ACH WICKE		1. /		290		r 1	<u> </u>	90				490				300		600	EXT	ALTY RAS					<u> </u>	TOTAL SCORE	21 4 5/71	61	1	01
		HOME			·	AN OUT	- IOONDI		- 1] 2: 5			3: 32] 4: /			5:5			1											37 []	22 3 5/77	62		02
H		I						M.Gai					D. HAI											D.J.								LARK	23 45/80	63	10	03
			NC NC	******	-	MAN [SC	CORE]	M.026	tin [c)][). <i>H</i>	MGC	m[]	M,G&	wille [i	1 5	VG/0	[9]	3.1	lavd	[11]	D.C	rece	[8]	D-CLAN	eré	21] D	-CLASS	LE [42]	(LAR	£ 42] J. NO	NEGR.[0]	25 4 (28)	65		05
STUMPS				BOW	/LERS		1 2	3	4 (5 6	7	8	9	10 11	ERS 12	13 10W	14 14	15	16. 1	17 1	18 1	9 20) 21	22	23	24	25 C	Overs M	idns W	No ide Bal	o lls Wkt	s Runs	25 3 6/82	66		06
STL			1: 0). HA	INLE	TT	M	10	110		311	w 1/n											1					&	2 6) (17	27 4 6 90	67	10	07.
,			2: [3. HU)L +1	ERAN			77 701			35 5 35											1	1/			77	-1	1 6	0	5	35	28 5 6/47 29 67/99	68		08
			3: -	T. M	IEHE	1(X	3	m		المرابع	3 1			1							1	1	1	1			8	1 6	0 0) 2	-		70		10
4				J. MI		w	9 17.16 1	2 11	114	1	12	26			1								/	//	1			8	1 0	0			30 5 7/106 31 6 7/12 32 5 7/115	71		11
TEA							11.00 20		DIM N	11.10		0(2)								\mathcal{A}	\mathcal{A}						\leftarrow				-		32 5 7/115	72		12
			6: D	. 04	ma Pi	ARIKH AH	1804	3 k 	11.7									$\overline{}$			\mathcal{A}	+	+					-					33 6 7/120	73		13
<u> </u>			7:	77	NA+	TH		18 113	1116		\mathcal{L}			+	+			$\langle \cdot \rangle$	4	4	4	+	+				/ [-	- 0	3 (<u>' </u>	16	34 5 7/122 35 6 7/125	75	11	15
TED						·	KK		4		+	$ \cdot $	4	4				4	4		4	4	1/							13	* 17 5.E		36 2 7/33 37 7/36 38 2 9/36 39 9 8	76		16
RUP			8:	:			KK		4		/		4	4				4	4	4	4	4	1/	1/		4	4			1			³⁷ 7/136	77	11	17
INTERRUPTED	SCORE.	/OFI	9: 10:					1/1	4	4	1/	1/1	4	4	1/	1		4	4	4	4	1	1/	1/	1/								39 1 6 127	78	11	8
	SC	Ö	10:					1/1		1	1/	1/1			1												/ 39	9.1	5		9	129	40 2	80	L	20



			ON									НОМЕ	E CLUI	В		MVC	C									DATE	22	-12-	8		
			SITION WON BY		ر ۱۸۱۸	Seei's		·				PLAY	ED AT	IINOC	OF /	ORM	ONT C) bt	RK.	M.E	5.1					ROU	ND No. :	% —Bow	OVER	TALLY	
8		TIN	ME BALLS		BATSM		ا در			*******		UNS S			OF		·····		T	Н	OW OL	iτ	······	BO	WLER		TOTAL	,l	Wkte. A.R		1 2 1
Ž			OUT PAGE		CAWA	NA	22	222	211122	4117											BW				KIC		25	220-			* #.
PIRE					1 CAND		24	244	-264	114-12	1144	43		·							ZBO	1.1		WAI	7		52	3 10-1			
S					JULIC		16	2				_//			-				+	 	TARY	<u> </u>		WA			9	4 2 0-		84	7.5
	ed to				KINDE		142	4111	14162	12 \											SMO				SETTE	P	· · · · · · · · · · · · · · · · · · ·	5 [0-		68	
		Z			MARTO		0112	ZIII 🏋													ساس		+~		20176 LE		32	930-4		85	
The same of the sa					HANN		121	4			$\overline{\zeta}$					1							100		LE ETTE			* 30-4			
	و			7: J					``		79,	3	<u></u>	*.					7-5						धार	2	835	0 1 0-		80	
Z	· VI			8:	0070							\	<u>*</u>						_			NOT	- OC	7			0	10 3 0-1		90	
		5		9:	,		_		: -				To	?,					-									150-5	~	91	
9				10:										1/0/2									_					12 3 0 - (92	
2				11:											J /:	\neq												14 30-6		94	
ME ME			2 3 4 5 6]'' 7 8 9 	122	1567	881	1 2 3	4 5 6	7 8 9	112	3 4 5	6 7 8	91	1 2 3	<u> </u>	7 8 10	I M	INIS	MINIC								15 50-7		95	
		-10- -20-		110			210	0			10			410 420				100	400	— <u></u>	BYES		SUNDRI	ES			3	18 3 1 - T	56	96	
		30 40		140	0	N	240)			30 40			430 440		•		150	450	- 1	LEG BYES						TOTAL SUND	17 7 1 -2 18 4 2-5	57	97	-
	Z	60		150)		250)		3	50			450 460				200	500		WIDES			4			51	1º 33.8	— — — — — — — — — — — — — — — — — — —	98	-
	CAPTAL	+80 90		170 180 190			270 280 290			3	70 80 90			470 480				250	550 600	F	NO BALLS ENALTY	3				3	138	20 4 3-8		100	-
Ž	Z	SCOR	E AT FALL OF E	ACH WICK	ET [SUND	1: 70			5 1			14: 11	5 1	490 1 5:	131	T 1 6	3:	1] 7:		EXTRAS 8		r 1	9:	f 1	10:	TOTAL SCORE	21 3 3-9	3 61	101	
	HOME		BATSM			MCAND	•••	-		<u> </u>						-+		, .	1	*******	- 1		L J		1 1	10.	<u>. l. l'</u>	22 4 M 3-9		102	
		+	- 1			+						MAG			יעמוי		1 11 11		<u> </u>					 	44 g 1			23 2 3-9		103	
6			T OUT BATS		CORE	CHWHN	A [23]	VOL	(C 191	KIND		RS BC			AN NETT	[4]	* .	:^ []		[]	- 1	[]		[]		[]	24 G 3-9	9 65	105	
STUMPS			BOWLERS			2 3			7 8	9 -	0 11	12	13 14	15	16 1	17 18	19	20	21 2	2 2	3 24	25	Overs	Mdns \	No Nide Ball		Runs	25 4 3·10	66	106	
STI			SMORE	<u>S</u>	24	8 10 4 2	117	5 18															6	0	3	0	18	27 2 3-10	E 67	107	
		2: G	ANNON	1 B.	120	23 26	30	3									//	17			1/		5	0		0	33	28 6 3 10 29 5 3 10	1 68	108	
			ARD	S.	4102	200	15 1/2	X 110°	NI ZO		1/			1/			1	17			1		8	1		2	24	30 6 3.1	70 70	110	
d d			KIC	η,	X		9/10/	0	/ /					//					\mathcal{T}				5	3		1	8	31 5 3 . ()		111	
TEA			AUCI	M1.	1.2.1	44.	1 001										+			+				 		1		32 64.1K	72	112	
		<u> </u>	LLE	1111	1-2900	4 16	18 2	3					4			\leq			4	4	+		5	0		0	23	33 74.11	3 73	113	
		1		<u>0</u> 	6.6.	2 2 2 2 2 2 2 2 2 2 2 2 2 2 2 2 2 2 2	416		4	//	//					4	/				1/		4	0		1	16	34 C 4-12	74	114	
9			rsette	K 1.	2.8	10 1.12			4/		4/		4	1/		42	1/	1/1		4		4	3.2	0		1.1	12	36 \ 5·13		116	
RUP		8:	<u> Anta Su</u>	\$ 1		1/1	4	1/1			1/			1/											×			37 7	77	117	
INTERRUPTED SORE	RS	9:															1											38	78	118	
INTE	OVERS.	10:							//		1/		//			//	1						36:2	4		5	138	39	79	119	



TWO-DAY GAMG - JANUARY 12 & 19

DATE 12/1/2019 DIVISION DIV 4 SECONDS HOME CLUB MODING VALLEY OPPOSITION WILLIAMSTOWN CONCS PLAYEDAT ORMOND PARK WEST ROUND No. 9 **OVER TALLY** (Ist) 2nd INNINGS OF MODNES VALLEY BATSMEN RUNS SCORED HOW OUT BOWLER TOTAL D.Lawson Bowled A. Wikoloski 164 3 1 1/10 43 16/122 M.Gauci Caught Behind M. Alexander 21/15 D. Phillips Run Out M. Alexande 4: K. Kanchan L.B.W. A. NIKOLOSKI 2 M J. Felle CANGHT 21132114 44144V A. NIK CLOSKA 6: D. CLARKE M. ALEXANDER CAUGHT 4442444 12242441212 211 1 1/23 9 4 7/142 D-TERZINI B. SCHADL BOWLED 28 2 2/27 » 37/192 8 P. GOWN 4 28 B. SCHADL CAUGHT IM 2244241442144424144444 9: B. GANHON 2 2 M 52 3 7/50 CAUGHT M. ALEXANDER 53 4 7/158 424414421441 13 1 M 10: P.BANNISTER HOT DUT 67/164 11:S. ESMORE TA L.B.W. B. SCHADL SUNDRIES 62 M 1 3/32 288 SCORE AT FALL OF EACH WICKET [SUND] 1: 11 [0] 2: 23 [] 3: 28 [] 4: 32 [] 5: 35 [] 6: 101 [] 7: 140 []8:231 []9:288 []10: SER FENE CLARKE **BATSMAN OUT** M. Gauci D. Lawron D. PHILLIE KANCHAP TERZINI O. LORINGO [O] D. Phillips [2] KAMCHANY S-FRIKIN CLARK[3] TERRIPUST P. GOLDING [16] P. GOLDING [37] BANNISTER] NOT OUT BATSMAN [SCORE] OVERS BOWLED

3 4 5 6 7 8 9 10 11 12 13 14 15 16 17 18 19 20 21 22 23 24 25 **BOWLERS** Mdns Wide Balls Wkts M 1/10 /11 1/11 18 M M 19 18 M M 152 173 231 214 24 24 25 256 1 W 2/12 2/18 2/18 2/18 M. Alexander 2: A. Nikolovski 3: B. FEES SCHAOL 65/82 ot on oun sia Motom 26/2 0/30 4: B. MISFUD 65/87 M M 6/7 M 6/1 6/14 M 5: G. GRIFFIN 0 45/95 2 8/257 6:5. DYS. 4 3 5/101 2 0 4 1 8/258 0 5 4 5/101 75 28/262 6 3 5/101 76 3 8/262 16/102 77 2 8/268 26/106 78 38/271

1 6/10 79 2 8/292 119

285



						1 4 SE			بہ در				HOME PLAYE	CLUB	on On	NON	166	VA	LLGY	\$	660	روس						19/1/ ND No.	_			***
						WOONER								id INNI						٧ د	(a^	ادړ					KOOI	ND INO.		Bowler N		LY.
2			TIM	E BA						4-44		RL	JNS S	COREL)			. 1			Н	ow o	UT		BOW	LER		TOTAL	11		te, & Rune 41 91	
Ž			ľ			1: 5.515	57	4411	1444	1/1/2	\gg			-							LB	W			GAUCI	1		30	2 Z		12 96	
PIR						2: J. HY	DE	224	$\rightarrow >$							· · · · · · · · · · · · · · · · · · ·					CT I	BEHIN	Bri		CANG	†AN		8	3 1 (" 7 98	
5	4.a					3: B. MIF	SUD	2140	414	>>				-		a*					CT .	BEHIN	erel,	NZ E	SMOR	E	744	20			4 2 107	4
						4: P. CROI	ILE .		> -				•									SHT D			SMORI	E		0			40 7 116	88
		CAPTAIN				5: G.GRIF	FIN	11	\rightarrow												Bow	LEP		٤	SMOR	E		2			47 7 126	نستنسط الشا
3		CAP		484		6: M. ALEXA	NDER	1/21	2141	412	>>					· · · · · · · · · · · · · · · · · · ·				1,	AUG	HT M.	GAVE	I B	ANNIST			21	8 2 2	29	40 7 155	
E	-				1	7: R.TUE	BS	1412	412	2411	1621	1462	1414	11)	· \							rt D-C			mor	~	1	28			40 7 136	40
KI.		VISITING			$\overline{}$	8: 5, DYS		→					m		<u> </u>	-35				- 1		- M.C		- C	uniste			0	10 3		50 7 199 51 8 156	90
-		<u>></u>				9: A. NIKO	LOYSK 1	/ /	1221		*10	$\overline{}$		01/2	$ \downarrow $						•	19,4		- Suc	naistei				12 3 3		52 8 165	92
2						10: R, AS		411	2				¥,	- <u>~</u> -	VA,	$\overline{}$						r conf			auci			8	13 / 3	4	53 8 16 7	93
E E						11: B.SC+								4		<u>و''</u>	\angle				0				auci				14 3 3		54 9 168	94
D	7		0 4	3 4 6	8 7	8 9 17	6 8 5 8 7	8 8	1 2 3	4 5 6 7	8 9	1 2	3 4 5	6 7 8	240	1 2 3	4 5 6	7 8	9 ₅₀ M	IINS 350	MINS		:	SUNDRIE	S	- 4				37 43	55 0 170	95
		2	g <u> </u>	土	17	120		/ / 220			32	0			428				100	40	0	BYES			31	$\overline{}$	2	7		17 17	57	97
		4 5	0	力丰		1 - 140 / / 1 150 / /	((((240 250			34	0		+++	440 450				150	45	0	LEG BYES WIDES	311				3	TOTAL SUND	18 4 2	-47	58	98
		N Z		半	4	-/ 190 / / / 170		/ 260 270			36 37	0			460 470				250	55	0	NO BALLS	11		· · · · · · · · · · · · · · · · · · ·		2	170		47	59	99
X		AP a	٠	-///	<i>7</i> =	180		280			38	0			480 490				300	60	0	PENALTY EXTRAS						TOTAL SCORE	20 4 3	48 48	30	100
N			CORE	AT FALL	OF EA	ACH WICKET [SUI	(D) 1: /2	[o]	2: 4	7 [4]	3: 47	[4]	4: 5	7 [4	}] 5:	73	[5]	6: 9	8 [5] 7:	98	[]	8: I S	0 []	9: 168	[]	10: /	70 []		52	62	102
		HOM	j	BAT	SMA	N OUT	HYE	E	MIFS	UP .	CROW	LE	GR	IFFIN	<u> </u>	5157	_	ALG	KANDE	2/	D YS	00	Nik	OGVZKI	TUBI	25	45	TON	23 5 5		53	103
			ГОИ	OUT B	ATSN	MAN [SCORE	5,57	[4]	SIST	[/5]	SIST	[/5]	SIS	r [2	3 ALE	KONDE								વહ્યું [લ			scr	115L[0]	24 4 4		34	104
PS				BOWLI	ERS	1	2 3	4 5	6 -	7 0	9 1	OVE		WLED) .								****			No	<u> </u>		25 5 5	——	15	105
STUMPS		4	12		۸,	****	4.9.	"	:: 4::		*** 44;;	2 2 2 2	0022 6	00 600	9401	601	7	8 18	7 20	21	22	23 24	25	Overs	Mdns Wid	de Balls	s Wkts		27 5	<u>-</u>	87	106
S		2:	1/	aun		4.549	74 79 3 2 · · ·	A B L.	مسا تمجعما		1 1	8 2 30	1.31	2-50/24	£1 X-47	34	4	//			4		+		٠ ح		ك		28 4 4		38	108
			- NA	u-cl		1 2	11114	1-15 1-2	129	-32 1-47		4		_//			4	4	//	/	4	4	/	8	0		1	47	29 5 L		39	109
1.		3:	u	<u>1740</u>	<u> </u>	- M	M 3	7 1/2	21::00	6 6.00		1/		4	1/		4	4	1/	4	4	4/	1/2	_ ک	"2_		1	8	30 67	6	0	110
TEA \$/85	0	4: 5	.Es	mon		- WM	M 75	am 113/	3/11/2	2 2 3		1/					4	//	1/					8	້2		2	36	31 5 S	73	71 72	112
1 43	1	5:	Co	<u>unci</u>		M	M 45	6 18		13 114	1115	\ \\	2000 75-17									//	/	11.5	4		2	19	33 5 7	18	73	113
		6:		elle		·/ ₂	4.4		*****	7/				//					1/				1/	7	'				34 6 E	2	,4	114
		7:								//		1/						//				\mathcal{T}	1					.,	35 6 8	13	5	115
INTERRUPTED		8:															\mathcal{A}				\mathcal{T}		X_{i}				1		36 6 8 37 5 8	4	6	116
RRU		H 9:							\mathcal{A}									\mathcal{L}		$\langle \cdot \rangle$	<u> </u>								37 J = 38 % E	اری	'8	118
INTE	OVERS	9: 9: 10	•				///					K,		//	\mathbb{H}	$\angle \angle$	//			$\langle \cdot \rangle$	4	4				-			39 5 8	35	9	119
	<u> 6</u>	<u>ी</u>	•																					55-5	12_		10	165	40 6	35	0	120



HOME CLUB GRAND UTD DIVISION DIV 4 SECONDI PLAYED AT PARSONS RESERVE OPPOSITION MVALLEY ROUND No. 15 **OVER TALLY** TOSS WON BY MRAND UNITED (ST) 2nd INNINGS OF CRAND UNITED BATSMEN RUNS SCORED HOW OUT BOWLER 412142 1 J. Hale Caught gaven Gannon 2: M. Frew Polanidis P. Crea Caught gardin Gannon Samith gannon cought clarke Polonidis My moT. G. of wolland Polanidas 31 6: A. Hale 06 31-37 241124611 Shal of of wolland Jakic 21 Im 1/2/14/11/2/21/21/12/11 cheadons Out NOT 28 3 1-38 141111911411 4 1-49 52 shown Polands ct wolland Polandoso adding Bowled Guchi SUNDRIES LEG BYES 5 WIDES 2 21 2 SCORE AT FALL OF EACH WICKET [SUND] 1: 37 [8] 2: 51 [] 3: 55 [] 4: 59 [] 5: 65 [] 6: 89 [] 7: 109 [] 8: 132 [] 9: 136 [] 10: 136 [] 46-20 J. Hale P. crea M. Frew D. Turnbyll Samitt **BATSMAN OUT** Shal 5.6-71 Shown Will Gal NOT OUT BATSMAN [SCORE] M. Frewic M. Frew [17] Samith [4] (income 2) chadra [] OVERS BOWLED
10 11 12 13 14 15 16 17 18 **BOWLERS** 19 20 21 22 23 24 Mdns Wide Balls Wkts Runs 116-970 1: WOLLAND 0 10 2: J. SHAH 0 20 117-1000 3 GANNON 8 4: POLONIDIS 15: WARD CLARK 0 0 1 37-123,73 7: JUKK 0 22 1 49132 Guchi 10 182-135 1 9-136 ₹ 4-136 10 129



DIVISION DIV 4 SECONDA HOME CLUB CRAND UNITED OPPOSITION MODNES JAMEY PLAYEDAT PARSONS RESERVE 151/2nd INNINGS OF MODNES VALLEY ROUND No. VO OVER TALLY TOSS WON BY GRAND UNITED BATSMEN RUNS SCORED HOW OUT **BOWLER** TOTAL 1 AWSON 24426141461351444422414111141 GAUCI 74 NOT 025 OZBUN NOT 700 143 WARD GANNON B CLARKE GANNON JUKNE CLARKE 8: POLANIDISKIC POLANIDIS 1. UMPIRE No 1 10: GOLDNG P. 11: SHAH. 1667 120 BYES 418 4 WIDES 1 SCOREAT FALL OF EACH WICKET [SUND] 1: 5 2 [9] 2: BATSMAN OUT NOT OUT BATSMAN [SCORE] [] OVERS BOWLED 7
9 10 11 12 13 14 15 6 17 18 19 20 21 22 23 24 25 **BOWLERS** 1:5. Tumbull 2. W. Gun 20 3: A. Hale 4 B. Holden 30 0 5. Samith 22 6: J. Parsons 7: P. CREA 09



	ווט	POSITION	5 T NAIA	STOCK NOS			HC	ME CLUI	BWOO	WEC	VALLE	7 2	M07				. DAT	E 2/2	1/201	9		
	TO	SS WON BY	5 1. Day	T- AND	FOOTS CR	A.Y	PL	AYED AT	ORM	10110	PARK	6	ST		,	<u> </u>		JND No. J			TALLY	
		TIME BAL	LS BAT	ISMEN			RUN	S SCORE	IINGS OF	1,9,1,	100 RE	WS F								vler No. <u></u>	ins	
				Lowski	2421	<i>V</i>								OW OUT		BOWL		TOTAL	→	41	81	
			20 .JA		1412	《							600	NEO	- le 0	GANN	<u>0N</u>	19	2 7 N		82	-
			3 B. H			\$. /					JND-CI		OUT		8	31 5 42 M		83	-
	-				344441	4760	(34)	24124	2 11					29HTE		WARD		0	5 1 12		85	+
	<u>z</u>			RRICK		77		-412 4	$\stackrel{\leftarrow}{\longrightarrow}$				L	sw_		PHILLIP		49	62 2		86	+
	CAPTAIN			THOPATTI	4111	//							CAX	JGHT.	Clarke	PHILLIPS	5	0	73 15		87	
			6M. De		9111	}}							Ba	مالح		Princip		7	1 2 20		88	
	Ě _		71). Den	AMYRO		<i>)</i> }							Bot	uso		POLONII)))	0	1 28		89	<u> </u>
	VISITING		8:D.Mx	24	$\longrightarrow \rangle$									いしり		PHILLIP		0	10 2 M		90	-
			9:M·GRE	coly	2									JLEO		SHAH		2	12 2 40		92	+
			10:C. W	opwale	11 >>>								LB			GAUCI	· · · · · · · · · · · · · · · · · · ·	2	13 448	53	93	
	-		11: D. NA		1											CAUCI	,	 	143 M	54	94	
	10	7 3 4 5 7	789 1	2 3 4 5 6 7 8	9 1 2 3 4 5	6 7 8 9	1 2 3 4	5 6 7 8	9 1 2	2 3 4 5	6 7 8 9 50	MINS 3	50 MINS		SUNDF	DIEQ	<u> </u>		15 455		95	
	20 -50		120		220	32	0		420		10	0 4	00	BYES 31		MLO	5	13	16 3 57		96	
	-40 -50	47777	111 150		240 250	34	0		440 450		15	0 4		LEG BYES 1/4			2	TOTAL SUND	17459 183 M	57	97	
	Z 69° Z ZO	1-77/	160 170		260	360	<u>o</u>		460 470		200	0 5		WIDES 21	1		4		459	59	99	
		7////	180 190		280 290	380			480		300	0 5		NO BALLS] /			12	91	20561	60	100	
	g sc	ORE AT FALL OF	EACH WICKET [S	UND] 1:]]	[]2:59	[] 3: 59	[]4:	72 [1 5: 2	1 1	6: 82	[] ₇ .	2/1	I I 8 C	2/,	10:00	<u> </u>	TOTAL SCORE	21 4 M	61	101	
	Ž	BATSI	MAN OUT	orion	ski Janes	11000	70) Se	TTO ME	71/1/20	1	02	- 1	14						23 66	62	102	
		NOT OUT BAT	SMAN ISCOR	EI TONK	111/).00 = 4	75 1 Jag	3000	7 HOPA1		.ICK	DEN	ין צוט	7144	Ue	manyal	GREGOR	1 W	oowalo	23 4 72	63	103	<u> </u>
	-	DOW! FD	, ,	- Pundo	11 WARREY	DAINTERIS	OVERS	BOWLED BOWLED	11000	NR [P]	Demon	MOD COM	lerran	yes to Gre	scoly 10] Mossonati		2H []]	24 6 80 25 3 8 1	64	104	
) 11 12	13 14	15 16	<u>i 17 1</u>	8 19 2	20 21	22 2	3 24 29	5 Overs	Mdns Wide	Ńo Balls Wkt	s Runs	26 82		106	<u> </u>
	1:5	7. PH	H	1 5 9 1	TE ATE			1//		47.				11	7	0.4	7 1	28	27 3 84		107	
	2: 5	3.GAN	NON A	1 14 143	5 6 7 5 11 14 5 M4 2 1					11	11				16	4			28 6 M	68	108	
	3: 🖠	D. PHILL	ips ?:	2	4.1					XX			- /-	XX	6				2º 5 86	69	109	
	4:	5.11/10		101		WI	XX.		XX	XX					8	五	. 4	10	30 7	70	110	
	5.	J CAN		2 10 W	M 13		 			1//			2/2		6	2	1 1	23	31 1 88 32 5 90	71	111	
	J. 1	TANK	<u>ار ار ار ا</u>	4 6			1///	1//		1/1					3.3	6)	6	3 1 91	73	113	
	6:3	1. HOLON	31015 F	1 8 21			1//	1///							3	1	1	8	34 5	74	114	
	7:					///	1//	1//	1//	1/	11			XX.			- '		35	75	115	
	8:						XX,			**			- -	XX	1				36	76	116	
ШК	- - - - 9:						KK.	//	KK	XX	 								37	177	117	·
图 25 (10:			KKK.			+/-	//				44	4	1//	1	K A1			38	78	118	
<u> </u>	5									1/1/	4//	4/		1///	33.3	ii I	9	84	40	180	1119	



0	ORIAN TURF CRICKET ASSOCIATION DIVISION DIV 4 DPPOSITION 57 OSS WON BY	+ 56c	6000 1200	FO	DTSC	NAY		f	HOME PLAYE	CLUB D AT	1	W/1	ALL6 Ori	/ no~!	0 Va)	BARK	<u></u>				· · · · · · · · · · · · · · · · · · ·		TE 2/1	isti.			ALL
, I	TIME BALLS	BATSME		<u> </u>					INS SC			/F			V.11 -		HOW (OUT		BC	WLEF		TOTAL		<u></u> ₩	de & Runs	
		Dean Laws		74						OKLD		· · · · · · · · · · · · · · · · · · ·			-		LBW			 	don	•	O		-	42	
	2			644	4646	142	<u> </u>										Earyl					هي ياد 14 آ	35		1/35	-	\neg
		Mark b		444	1466	चेना	4114									M	No-			JOH	rich	٠ وشوب		12	1/45	44	
	<u> </u>	Geoff Micke	OWN	44					<u> </u>			<u> </u>					<u> </u>			00		<u>, </u>	4)	- 5	1/60	45	
z-	4:	S. WAR	<u> </u>									- 5					NO	1		30	1		8	1 5	2/67	46	
PTA	5:	M.OzB	0N													 	. '				·			7 4	269	47	
CA	6:	C. Des	SILVA											,											83	49	
VISITING CAPTAIN	7:1	AMIEN C	ARKE														·								88	50	-
IISI/	8:	DAN PHIL	LIPS											· ·		ng-Er							-		92	51	
-	9: 1	3606 GAN	NON													18.0								12		52	
ſ	1 1 1	11m POLO	_				-	n	9														T	13		53	
Ī	11:	166T 5	HAY						9				N N											14		54	
	120 100 20	9 1 2 3 110	4 5 6 7	8 9 210	1 2 3 4	5 6 7	8 9 310	112	3 4 5	7 8 9 8 9	410	2 3 4	4 5 6 7	8 9 50	MINS	350 MI	vs		SUNDRI	ES			<u> </u>	16		56	
		120		220			320 330			1 1 1/	1 420 `	$\forall \downarrow$		10	0	400	BYES	1.				1	3 8	17		57	
F	# 0	140		240 250		##	340 350		#		440 450	#	\Box	15		450	LEG BYES					5	TOTAL SUND	18		58	:
Z	** 11 ± 1	160		260 270			360 370		##		460 470	\$		20		500 550	WIDES NO BALLS					2	2/92	19		59	
T .	60 J	180		280		\Box	380		+		480	\prod	H	30	0	600	PENALT EXTRAS	Y	·····			1-	TOTAL SCORE	20		60	
	SCORE AT FALL OF EACH		1: 0	[0]	2: 69	[4]	3:	[]	4:	[] 5:		[G 6:		<u> </u>	7:	[]		[]	9:	[] 10:		21		61	
E O H	BATSMAN	OUT	Law	rson .	Gauc		 		-		\top	+	7									_		22		63	
-											_					177				 				24		64	
-	NOT OUT BATSMA	N [SCORE]	vamo	1 [0]	Mckeo	20130		0/5	RS BC	[11		[]		[]	Ц	[]		<u> </u>	No	[]	25		65	
	BOWLERS	1 2	2 3	4 5	6 7	8	9 10		12			16 1	7 18	19	20 2	1 22	23 2	4 25	Overs	Mdns		Balls Wi	kts Runs	26		66	
	1: B. Hudson	4 104	5 4 34			1/		1/1		//	1/1					//			13	κ.	1	ir gr		27		67	
	2: D. Sethupatt	5.46		//		1/		17		/ /	17		1/			//		1	2			2		28	\vdash	68	
	3: M (a.	1 0 5 6 1 1 1 1 1 1 1 1 1 1 1 1 1 1 1 1 1 1	43								//								3	100				30	\vdash	70	
ŀ	3: M. bregory 4: J. Wairick	2,00	7 12		KK		KK	+			H	=			\mathcal{L}				<u> </u>					31		71	
		×1.2		4	$\mathbb{Z}_{\mathbb{Z}}$	4			//	4/	\vdash	4			4			4/	2.1	-				32		72	
	5:		1/1			4/		1//			1//	4		1/1	4			4	1			3		33	1.0	73	
-	6:							4/		//	1/1							//			**			34		74	
	7: 1		11	//		17		17		//	1/	1	1/		1	//	1/			* 1.				35		75	-
<u> </u>	8:		$\mathcal{X}\mathcal{X}$			\mathcal{I}		+	r x							/	r X		1					36		77	
ŀ	• • • • • • • • • • • • • • • • • • • •				KK		KK	+	KK		H	$\angle mid $			4		KK	+	<u> </u>	, the				38		78	_
\circ L	9:				$ \mathcal{L} $	4						4	//					//	1	<u> </u>				39		79	
NO	10:		4/1		1/1/	1/	1/1/	1/		//	1/1		//	1/1.	///	1/	1/1/	//	10.1	0		2	2 86	40		80	\neg



6: F. CHOWNA

Victorian Turf Cricket Association Score Book

TWO-DAYGAMG. FEBRUARY 16 K17 HOME CLUB MU PLAYED AT TOWN CENTRE RESERVE, CAROLING SPRINGS DIVISION KING SHIEIDS 2nd DATE 16/2/19 HOME CLUB OPPOSITION CARCLINE SPRINGS TOSS WON BY MOONEE VALLEY ROUND No. 12 (ST) 2nd INNINGS OF MOONEE VALLEY BATSMEN RUNS SCORED 1 1 2 41 3/151 2 2 m 42 43/155 3 1 10 43 1 3/16c HOW OUT BOWLER Caught N. vulle 1. FORES-ANTHONY 21 1 LAWSON D 2441141411 2: GACICI

	ł	-		GAUCI	1/1	Annual Control					•			100		Cau	int	***	71.1	OKF2-K	WTHOW)	1 24	h	2 11.		
5	-			3: MCKEOWA	m G	94144412			1 4							LBN	/		1	MEHD:		-24		42 14	44 3/461	84
				4: DESINUA		112121241	461214	122116	1/6/11	14						·								5 1 16	45 / 3/63	
	Z				<u> </u>	141211441	1441:1	1 24 1 24 1	1.50							LBU				MEL		61		.2 M	4 4//63	86
	CAPTAIN			5: WARD	2	we in the	23									CAN	GHT		F	CHOW	NA	42		1 25	47 1 4/167	67
	δ			6: GORRY.	J	4:2414	22111									R	ETIRG	0	H	WET.		23	3,	· 2 30	48 4 4/171	
	VISITING			7: CLARKE.		441111	2	2								Ro				JT-		12		139	49 1 H/173	
	Ë			1.		44214122	2111244	112114211	15							Ru	$\tilde{1}$			out	· · · · · · · · · · · · · · · · · · ·			10 2 43	50 4 4/175	
	Š			8: WOLLAND	N	121111147			_//_								* 1			· · · · · · · · · · · · · · · · · · ·		47		13 M	51 1 4/18c	91
7				9: JUKIC			<u>' </u>									LB	<u>W</u>		-	IANNE.	T	13	١.	12 4 4 b	52 4 4/184	
ž				10: GANNON.	B	22421									NOT	ت ه	7					1/	,	13 3 1-4b	53 1 4/184	
UMPIRE I			- 1	11: SHAH -	2	4									No	00	7					4		14 4 2-48	54 6 5/MO	
			2 3 4 5 6	7 8 9 1 2 3 4	5 6 7 8	8 -12 3	4507	8 8	1 2 3 4	5 6 7	8 9	1 2 3	4 5 6	7 8 9 50	MINS	350 MINS			UNDRI	-s	· .	+ -		15 3 M	55 1 5/198	
1 F		20		120		- 220	 	310			410			100	0	400		4411	ONDINI		10	_	13	16 4 // /	56 6 5/201	
3		40		100		230 / / /	11-	330			430 440			150	0	450	LEG BYES	111			3		. SUND		57 25/210	
ک ا	z	50 /		150 - 3	303	250/		// 350			450			200	0	500	WIDES							18 4 2-62	58 6 6/216	
2 2	Z	70	4	/ 4 70 / / -		977	// <u></u>	370			470			250	0	550	NO BALLS					8/20	ac	195 2-67	59 2 6/226	99
7 5	CAPT/	90		120	3833	20 7		380			490			300	0	600	PENALTY EXTRAS					TOTAL	SCORE	20 7 2 - 72	60 5 b/228	# J= .
7 June	ш	SCOR	E AT FALL OF E	EACH WICKET [SUND]	1:46	[]2:146	[] و	3: <i>106</i>	[2] 4:	163	[] 5:	190	[]	: 216	[]	7: 274	[]	8: 287	0 []	9:	[] 10:		[]	21 3 2-74	61 2 232	
3	HOM		BATSM	AN OUT	m Ca.	010																· · · · · · · · · · · · · · · · · · ·		22 4 2 -78	62 5 233 63 2 233	102
						uci D-LA								CLAR										23 3 Z-86 24 4 M	[∞] 6 234	104
		NO	T OUT BATS	SMAN [SCORE]	D-LHWSOM	v [21] G. Mc	Keowand					5-GORZY	$[l_2]$	J. hora	7 [21]	JUK	C [9]	GANNA	M [2]		. []		[]	25 5 2-93	65 Z 23G	105
PS			BOWLERS	1 2	3 4	5 6	7 8			BOWL		16	17 19	10 '	20 21	22	22 24	25	Overe	Mdns Wid	No - Della W	leta D.			€ 23.5∞ 5 23.9	106
STUMPS		1. 1	M O Ni haif		4 2110 140	0 0 0 0 0 0 0 0 0 0 0 0 0 0 0 0 0 0 0 0	00000	2000	• • • • •	2000	009 00	7 2 2 2 2 2	2-12	5 6.4 ° 6	421	727	23 24	723			e balls vv		uns	²⁶ 4 2 96 ²⁷ 5 2 - 104	67 2 243	107
S			HANNI	2	0/12/2	1 30 m	<u> </u>	du 242	M 3	4 5/49	Mal	3 M	MIZ	o Yud	75				20	5	.1	7		28 43-106	5 246	108
		2: 1.	ARAND	EZ "m"	m	5 6 10 0 4 0 1 0 0 0 0 0 0 0 0 0 0 0 0 0 0 0	0/24 28	'M '30	34.5	40		1/1/		44,		1/1,		1/1	12	3		- 4	0	29 53/109	2 252	109
		3: ۲. ۲	FORES-A	NTHONY m		423 : 24	""/			7/	1	11		11		11		11	7	3		2	<u>,</u>	30 43/111	[∞] 5 259	110
				•)•• Xe	8 4 4 4 6 6 6 .	a letter conclusi	ا وممانه و و	2 · X 61 · 6	0:60	10000	2 0 -1	2 0 X 0 2	04 00	2 000	111/2-1	6 401 0	9 62 43.			———				31 5 3/1/5		"BOWER
EA		4: -].	NEHDI	2/	3 M	7-10-4-11	M 3-0	1-192/21	1281	Z m	1/33/1	w/n	3/35 3/	40 3/11	46 105	0 23	35 1	1	24	5	3	5 5	<u>5</u>	3243/122	72 4 261	112
-		5: D	MART	W								1/1.				47		17	12			- 5	5	33 52 122	73 \ 261	113
		6. 20		10 - 1 141	9140140	22 034 033	71	41 70	<u> 70/-</u>			\mathcal{X}	-	/ /		/ /	- 		• •		+ +			30/154	73 1 261	

5 282

4 266



	V	/ VI	CTORIAN TURF CRICKET ASS	SOCIATION						·	,		
			DIVISIONO.	1 4 56 co- ns.		HOME C	LUB CAROLI	NE SPRIN	ي	DAT	E17.	12019	1. 1. 1. 1. 1. 1. 1. 1. 1. 1. 1. 1. 1. 1
			OPPOSITION	M. DDNEE V. A)	À.~	PLAYED	AT CANOUN	4 SCRINGE	TOWN CONTRE	reserve ROL	JND No		OVER TALLY
[2]		T	TIME BALL	BATSMEN	y	RUNS SCO		1011N6 SPA	HOW OUT	BOWLER	TOTAL	THE RESERVE TO SERVE THE PARTY OF THE PARTY	vo.
ŝ			IN OUT FACE		142	\\\\\\\\\\\\\\\\\\\\\\\\\\\\\\\\\\\\\	NLD.		C (Pe Silva)	*Wolland	TOTAL	11 M	
PIRE				25. McAndrew	444182241	35	(9/7)			40 - 5 80		3 1 0-13	4 6/96 11
Σ				3:N. A lexander	1412412114421		win	δ N	C Wolland"	Gaci	22	120-17	"6 C/100"
				4 N. Volic	911121				CACITS	WARD	29	5 1 M	4 4 7/ics 4
		AIN		5. T. PORRES	11414		INNI	N6S	CAUCHO -	aka	10	0-19	40 6 71 664 40 47 47 4 8/NO 47
		VISITING CAPTAIN			11111		△		STUMPED	JURIC		· 21-30	
		2		6. S. OAMES		8	The same		CAUGHT	WARD	. 5	0 / M	49 4 8/10 80
		Ę		7. D. MARTIN	411441211114	2.1	4		STUMPED	TOKIE	. /. 2	10 5 2-31	50 Q 8 / 1 90
		<u> </u>		8: W. LAWRENCE	4 77		- 1997 - 1997		"- NO 1001 · · ·		34	11 I M	51 4 8/15 91
5				a: D' HANNEL 4	1347)				CAUGHT	WARD	4	12 6 M	52 2 8 // 8 62 53 4 0 //2 1 83
2		1043		IN EADI	h				JEW .	Synan	8	14 5 2-40	54 2 8//18 84
MPI			112345+6	11: T BRANDEZ	1 2 3 4 5 6 7	8 9 1 2 3 4 5 6 7	18 0 4 2 3 4	5 6 7 9 0 MINIS	CAUSH1	4 NUG1	4	15 M	55 3 Q //A 9 95
		h	20/	120	210	310 320	410	100	S 350 MINS SUI	NDRIES	-,-	10 6 8-41	66 Q C4/14p 96
			æ /	180	230 240	330 340	430 440	150	450 LEG 12	3	TOTAL SUND	17 7 2-43	57 3 9/33 97
V	X	Z	58. 7	150	250 260 260 250 250 250 250 250 250 250 250 250 25	350 360	450 460	200	500 WIDES	Company of the State of the		10 5 2-44	58 2 9/17 9 98 59 1 9/13 4 99
1	4)	/LTA		170	270 280 200	370 380	470 480	250	550 BALLS 600 PENALTY EXTRAS	2	138	20 5 M	60 \$ 100
		CA	SCORE AT FALL OF	EACH WICKET [SUND] 1: 70	[o] 2: 3 ([1] 3	390 14 82	[] 490	16 00 [4]	T	[10 + 3 + 1 140 1	TOTAL SCORE	21 1 2-50	61 101
	Y						*,		7: 100 [] 8: //0			22 5 2-52	62 102
H		Æ		C.00001		NIVULL J. GR					RANBEZ	282-59	63 103
	V		-3		[13] Alexan [22]	restrated front	actor signal	Ol James [1]	W LAWREL'S LAWR	that lab reach 1 La	AMEST[c]	25 32 - M	65 105
MPS		1	BOWLER	S 1 2 3 4	5 6 7 8	OVERS BOW 9 10 11 12 13	14 15 16 17	18 19 20 2	1 22 23 24 25 O	vers Mdns Wide Balls Wk	ts Runs	26 53-58	86 106
STU			1: WOLL A	ND °M.5°M	6 6 6	13 13 110				2.6. 1	18	27 3 3-66	67 107
		1 1	2 GANNO	N 2017 4 9	1 35 35 30 100					0: 1: 2		253-69	108
			3: SHAH	12	4					-		29 3 3-70 39 53-7 5	70 1110
					7			m		- - - - - -		* 33-82	71 111
TEA		: :	4: WARD			311 311 311 × 1 • 1 × 1		mo v _s		1 3 1 3		32 64-83	72 112
		: :			14 /-0/-0/	13 29 3 by 314			12	3		33 4 5-84	73 1113
			& JUKIC	- The Text	5 6 7 8			The state of the s		8 1 2	16	3465-85	74 114
Œ			7:									35 45-M 36 65-M	76 116
UPT			8:									37 4 5 M	77 117
INTERRUPTED	Щ S	墲	9:					1/1/				38 6 5-86	78 118
Z	SCORE	ON / OFF	10:						***	.3 16 10	1 122	39 4 5- M	79 119
<u> </u>	υ ₂ . C	, 0	1.1		VVVVV		$\angle \ \angle \ \angle \ \angle \ \angle$	VVVV	62	ا اما د،) 133	40 6 WM	80 120



Victorian Turf Cricket Association Score Book

TWO DAY GAME- FEB 23/MARCH 2

		DIVISION	2005	HOME CLUB	SYDENTUM	Housing	DATE	23/2	2/19
			MOONED VA	HUE7 PLAYED AT	Stockham Stice HIL	15106 REC. RES	ROU	ND No. 13	OVER TALLY
<u></u>	. T.	TOSS WON BY		Microsoft)	GS OF SYD WHAM HI				Bowler No. —Wkts. & Runs
UMPIRE No 2		IN OUT FACED	7.5	RUNS SCORED	The second second	HOW OUT	BOWLER		1/2 416/121 81
RE			1: NAK	242441212246412211114211111211	.78 G11661142 \\	BOWLED	PHILLIPS	2 2 6	1/6 42 \$ 1/125 82 1/12 43 6 1/123 83
M			2: Luca	114234421212142114 111111111111111111111	211671 11	TBM .	Blanistis	42	112 44 5 1/127 84
	3.	•	1 195	11 (1)	211721))	Caught behind		71 511	16 45 61185 85
	Z		4 Payne	[Caught desilva		2 021	17 46 SV137 88
	CAPTAIN		IMECIADITION			RUN OUT Ward	Gener	36 111	27 47 6 V138 87
			L. Proce	241141114112>>		Bouted	Couci	23 11	31 48 5 1149 88
	2 2		A COURSE	<u> </u>		Run out orber		15 10 2 1	39 40 G V 152 100
	VISITING	•	8: B WALTH	121112)		Cought wind	JUNIC	11 3 1	141 51 6 VISA 91
-			& A. BARLAS	244			V 17 3	12 2 1	41 52 4 2165 92
ŝ			10:5 MORROW					13 3	
a l			11:			Anna and an	, atoms	14 2-1	
		10 10 10 10 10 10 10 10 10 10 10 10 10 1	780 220 300	2 2 4 5 6 7 8 9	1 2 3 4 5 6 7 8 9 ₅₀ MINS	S 350 MINS SU	NDRIES	15 3 1	
		20		310	410	400 BYES 41	Š	18 72	53 57 631178 57
		40	- 140	246 3340 44 	440 150 450 200	450 LEG NYES	' કે	TOTAL SUND	57 58 43/179 98
₹	Z	60	100	360	460	500 WIDES 351	10	267 51	61 59 2 1/181 99
	T T	200	198	280 380 4 290 390 4	480 250 300	BALLS PENALTY EXTRAS	6.2	CC 1 20 7 11	67 50 4 4181 100
	S E	SCORE AT FALL OF E	EACH WICKET [SUND] 1:	212165 BS 3178 BS 4179 115	5:234 [] 6:245 []	7: 257 [] 8: 266	[]]9: [][10:	21/3/1	_ -
	P P	BATSM	ANIGUT					22 71	100 63 144 187 102 103
		Local Model Co.	TANBIL.	7.0	1 1/44 14	Cope Wals) / 1	[1 24 7 V	
			P 335 1	1/1/ Rigg 159/12/99 170 Kundymagical	ryentyman []: Cours [at	WALSHY BONOS		[] ₂₅ 3 N	
STUMPS		BOWLERS	1 2 3 4	4 5 6 7 8 9 10 11 12 13 14	15 16 17 18 19 20 2	1 22 23 24 25 O	vers Mdns Wide Balls Wkt	s Runs 26 71/	85 6 44/194 100
STU		1SHAH	1. 2 8 924.				, 0 0	26 234	
		2.PH111105	X.12	19 10 10 10 10 10 10 10 10 10 10 10 10 10			3.5 1 1 2	28 7 V	96 64201 109
		3: 001/00	2.	1			3	28 29 31 /2 2 1 30 71 /	95 64 607 109 97 70 74 215 110
		4 0 - 4 10 (- 4- 4-2 1° 14 4.	3 M 10 15 M 22 1 1 1 1 1 1 1 1 1 1 1 1 1 1 1 1 1			4 7 (2) 6 4 (24.2)		199 71 541221 111
TEA		- HOUANWIS	7 4 6 6 1	122 1 1 1 1 1 1 1 1 1 1 1 1 1 1 1 1 1 1			2 2 1	· 10 32 71	105 72 7 WILLS 112
		5 WARD	5 7 70 1	11 M 15 M 17 28			- 1	28 .61	107 73 64230 113
		6:GAUCI	mk 2 46	8 9 10 11 30 2 124 35 39 30 732	M 100 210 21 0 21 0 21 0 21 0 21 0 21 0	1 1 2	0 1 2	55 451	118 74 7 4/234 114
Q		7: JUKIC	0 7 2 2	2 1 2 2 2 2 2 2 2 2 2 2 2 2 2 2 2 2 2 2			.5 0 1 1	49 35 61/	
JPTE		8:						3761	10 77 CL 724 117
INTERRUPTED ORE	3S OFF	9:						* 5 V	119 78 7 7/253 118
INTE								39 6 4	79 6 7 /26 119
S	6.6	10: 1, 1, 1					7.5 14 6		120 80 78/26/120



			Mooree		EY	• • • • • • • • •		/1:	St 2nd	INNIN	GS OF	0671 77	VOC)	VEE	MA	w	34			ROUND No.	?	-Bowler			,
	IN'"	OUT FACE	1 1 1 1 1 1 1 1 1 1 1 1 1 1 1 1 1 1 1 1		444			RÜ	NS SC	ORED						нош о		ВС	WLER	TOTA	L		41 7	75	81
			1: M. GAU					·							C	4061	HT	TWEN	MAMPI	14	7	2 4		87	
	-		2: M-026		13							111-	1944		C	AV	HT		TAMAN		3 1	1 6	45 2	-	83
			3: 6. NV		11414>	}							- 31 - 1			AUG			HEAS		1/2				84
Z			4: C. DES	PVI	261											AUST			TMAN		5	1 10		99	
PTA			5: 5. WA	RO	4217			7								AUS		BAR		ア		10		101	
S S			6: D.JUK	10	<u> </u>										Pr	MBC	5	BARL	AS			2 14		104	
VISITING CAPTAIN		14 15 15 15 15 15 15 15 15 15 15 15 15 15	7: TESS	E FELLE	>											DWH		T. 1			9 1	15	49 3 6	- 10	00
ISI			8: SAG	AR	1121441	<i>></i> ?	<u> </u>								120	<u>mwh</u>			LAS	- 0		2-15		1-112	o.
-	W. j.		9: J. POLON		4224142	-मनप्रम	12 1	· · · · · · · · · · · · · · · · · · ·								n	_KY		UT	14		2418		-	4
			10: D. PHIWI		4141									N/~		BOW	UED	BARL	AS	38	13 2	2-18	52		2
			11: J.SHP		14			· · · · · · · · · · · · · · · · · · ·						NOT				6 1		10		3-33			4
	18/1	2248		5070	3 1 2	3 4 5 6	7 8 9	1 2 3	4 5 6	7 8 9	1 2	3 4 5	6 7 8 9	I. MINS	350 MINS	augh			BARCAS	5 5		3-39		96	6
	20		120		210		310 320			4	10			100	400	BYES	SUN	DRIES			16 2	3-41		96	В
	40 -		130		230		330 340				30 40		+	150	450	LEG BYES	7			4 6	1112	3.41	57	97	<u>'</u>
Z	60°	####	160		250 260		350 360				50 60			200	500	WIDES	1	4		TOTAL SUN		345	58	98	4
APT.	90		180		270 280 290		370 380			48	70 80 80 F			250	550	NO BALLS				119		4~45		99	+
C E			ACH WICKET [SUND]	1:15	[O] 2: N	5 [O]	3: 29				90			300	600	PENALTY EXTRAS				TOTAL SCO	05 1	4-45	61	100	<u>}</u>
HOM		BATSM		-					45						7: 47	[1]	8: [0]	[5] 9: 10	9 [6] 10	119 6		5-45	62	102	2
	NO			GAJG		BUN	DE SIL		-MAD	P	McK	KONY	JE	SSE	JUKI	C	SAGAK	Pay	SIDING	SHAH	23 3	6-45.	63	103	;
	NO		MAN [SCORE]	OZBUN	[1] M/K	07/[0]	MUSEON	N[2]	MURO	NIO I	d JKI	40	JU	40101	SAGA	R[0]	POLANION	1291 PHIL	LIP [5]	PHILIPS 10	,] 24 4	47	64	104	
	1	BOWLERS	1 2	3 4	5 6	7 8	9 10	UVER.	3 8077	LED				20 21					No		25 5	7-47	65	105	\vdash
	1: 5.	morro	ω		15 70	MM	**************************************		//		1,	17	7		7 - 7	7	25 OV		Vide Balls V		26 4	48 48	67	106	H
	2:K T	WESTYN	NAN :	0000		X	***	6	2 0 00000	0.41. 68	·4 ··· 4		52	K				12		0 17	28	52	68	108	H
			A	M	WMM	3.5/3	3-1 M	718	* I I V	32	25					4	1			3 29	29 5	52 53	69	109	H
-		- BARL	4) 10 N	5 M W	M MM	W/1 15	X (1/3/1)		4/		4/		\triangle	2			1/1	2 2		5 27	30	53	70	110	П
1		LOCHATE	A0 M	3 4	10 3 14	15 31	33	M	1/								V	2		1 31	315	57	71	111	Ц
	5:	CAR	R im	25:11	IS RO							1	//		K	X				0 10	32 4	64	72	112	\vdash
	6:				1//				1/		1/		//			Van				0 10	33 3	60	74	113	+
	7: _	7 V 3		1//	1///								+		X	10				-	34 4 35 2	ब्र ी	75	115	+
	 8:									4		KK			//		400	_			36	B	76	116	+
<u>"</u>	9:		- 	KK						4	//										37 2	71 7	17	117	\perp
: QL																17					38	<u> </u>	'8	118	$oxed{I}$
8 8 1	0:	1		1//	1//	AA			\overline{A}				1	1.			5		- - ,	9 114	39 2	11 7	9	119	

VICTORIAN TURF CRICKET ASSOCIATION

V	VICTORIAN TURF CRICKET ASSOCIATION	THO-DAY SEMLFINAL - MARCH 9 & 10.		ya.	*	2 (15. 교육)) 교육 3 (15. 교육) (2		
	DIVISION VICA DIV	4 HOME CLUB CARRILINE SO	RINGS	DATE	α	3/19	. 1 (2) 3 (2) (3)	
- 1일 전 1 1 1 1 1 1 1 1 1 1 1 1 1 1 1 1 1	OPPOSITION MODNEE VAN TOSS WON BY CAPOLINE S	PLAYED AT CAROLINE S	PRINGS TOW	~ COJTING ROUI	ND No.	E .	VER TALLY	
	TOSS WON BY CAPOLINE S	PRINGS PLAYED AT CAROLINE S	e Spring	s		Bowler N		
0 2	TIME OUT FACED BATSMEN	RUNS SCORED	HOW OUT	BOWLER	TOTAL	13	"5.85 "	
E N	NO KNACTIO	(1) (2) (4) (4) (4) (2) (4) (4) (4) (4) (4) (4) (4) (4) (4) (4	BLO	M. GANCI	3%		" 6 89 u	
WE A	74°N. VULC	[1] 4 +::::: +::: ::: ::: :::: :::: :::: :::: :::: :::: :::: :::: :::: ::: ::::	CT. CLARKE	B. GANNON	24		· FOR ·	
ַר בֿן <u> </u>	MINTUEXHOREK	*********	CTROLONDIS	B.GANNON	1		" 6 100 " " 5700 "	
Z	120.7. W12007	:1:4::: >>		J. Blaniois	5	0 2 23	* 6 161 m	
	25 F. CHOWNA	111111114222	T DELARKE	M. GANCI	9	7 1 23	47 5 (06 17	
CAP	127 5. McADREW	4:11/4/4:32:12:12:12:12:12:12:12:12:12:12:12:12:12	705	200	69	2 28	40 6 107 "	
SE SE	34 D. HANNETT		ar.N.Wound	J. Barrine	13	9 1 33 10 2 35	49 5 108 10 50 6 113 10	_
	43 S. James	11:11:4:(::)2:4:1:21:::37;	LBW	5. WARD	20	"1 36	51 5 117 91	
- >	IB W. LAWRENCE	madail.	elo	G! McKEOWN	5	12 2 36	52 6 121 02	
N C		**	CT & CAMMON		0	13 I 4 0	53 5 128 00	
PIR	8 J. ARANDEZ	·42:·)>	By	B. Gravon	6	14 2 4 I 15 I 45	54 3 123 194	
5 2 2	12 / 15 7 8 8 2 4 5 6 W 8	245 4 6 8 7 8 5 1 2 3 4 5 6 7 8 9 1 2 3 4 5 6 7 8 9 50 MINS	T	NDRIES		16 2 45	55 5 124- 95 56 3 9(30 96	
() 2	20 UN 120 120 120 120 120 120 120 120 120 120	220 320 420 100 - 230 330 430	400 BYES 44212	F'- 17	31	73 45	57 5 13 4 97	+
The Mo	50 /	240 340 440 150 200 200 200 200 200 200 200 200 200 2	450 LEG BYES 111 500 WIDES 111 1	5	TOTAL SUND	111111111111111111111111111111111111111	58 3 134 98	
A PLE	70 - 457 4 470	260 460 460 250 250	550 NO 1111	6	221	· 3 45	5 135 9	_
N A A	70 100 100 100 100 100 100 100 100 100 1	280 380 480 300 290 390 490 300	600 PENALTY EXTRAS		TOTAL SCORE	20 4 46 21 3 50	60 3 129 100	_
	SCORE AT FALL OF EACH WICKET [SUND] 1: 63	[12] 2: 72[] 3: 83[5] 4: 83 [19] 5: 100 [17] 6: 124, [2]	7: 1967 [2] 8: 213	, [3] 9: 213 [3] 10:	222 131	2 H 50	62 1 13 102	
Z CA E	1 1 1 1 1 1 1 1 1 1 1 1 1 1 1 1 1 1 1 1	N ALEXANDER J. F. AMAH J. MARGIN CHOWNER HAWER		No. 20 No	CHO62	23 3 55	63 5 1 46 103	
		126 MARTIN 138 MARTIN 138 CHOWNALUS STADEWS S MANNIA				24 4 56	64 / 158 104	
န္	BOWLERS	OVERS BOWLED		No	1	25 3 58	65 5 163 105	4
	10 () () () () () () () () ()	5 6 7 8 9 10 11 12 13 14 15 16 17 18 19 20 21		vers Mdns Wide Balls Wkts		26 47 3	36 / 16 / 106 67 5 107	
Ø	17.001AND 3 4/5	5 6 7 8 9 10 11 12 13 14 15 16 17 18 19 20 21 10 11 5 M 15 30 11 15 17 M M 173 M 1		0 2 -	30	27 3 66 28 4 66	67 5 167 107 108 108	
	TOMNISTER M'9 14	9 71 M 20 M M 23 29 34		12 4 -	34	29 3 72	69 5 mg 109	
\$	T. POONIDS MM 4	1 1 15 21 M M 1121 M 100	V	2 5 1	27	30 4 72	70 7 181 110	
3.22 pm TEA PM 4/8/3 (40	B. GANNON 1 m 2 m	6 M m 26 21 3 1 M M 21 313		126. 3	18	31 3 72 32 4 2/74	71 2 187 111 72 7 7 187 112	\dashv
6 4 4 2	5M GAYCI M 2 12	22 1 2 1 2 1 2 1 2 1 2 1 2 1 2 1 2 1 2		9 19 2	40	33 5 7A	78 2 190 113	-
	6D, JUKIC 7 197 1 M			8	17	× 4 81	74 7 200 114	-
<u>_</u> E 3	75. WARD 417	2 M 2 (1) 21 1 21 23 3		A	1	34 4 81 35 5 8 3	75 2 205 115	
M () 전	8:	M 1724 1 1 2 7 7 7 5 7 7 7 5 7 7 7 5 7 7 7 5 7 7 7 5 7			35	* 4783	* 7 2(0 116 116 116 116 116 116 116 116 116 11	4
いでなる				R/0 2		" OT 83	78 79/100 118	-
	9:			<u> </u>	20 221	37 S 4 83 38 4 83 39 5 83 40 4 83	75 7 2(0 116 77 ¼ 8/2/8 117 78 7 1/2/9 118 79 4 10/2) 119	\exists
	10:		7	8.2 24 10	24	10 4 83	80 120	

VICTORIAN TURF CRICKET ASSOCIATION

1130

Victorian Turf Cricket Association Score Book

HOME CLUB CAROUNE SPRINGS
PLAYED AT CAROUNE SPRINGS
(SD 2nd INNINGS OF MOONEE VALLEY) DIVISION VICA D4
OPPOSITION MOONEE VALLET
TOSS WON BY CAPOLINE SP ROUND No. SF **OVER TALLY** SPMNGS BOWLER HOW OUT **TOTAL** RUNS SCORED BATSMEN 42 4 111 43 3 112 44 4 1114 45 3 115 141:11/11/41:41:16:241:41:11/141:11/141:11/14:11:23:45) HANNETT 53 85 m. GALCI II M MEDIA LAU 81 2D. LANSON LANGETT CT 4 G. McKeown 0 2 13 MEDHI 1 D. CLARKE ST 1 13 3 117 HANNETT 5 5. WARD CT MARTIN CT 3 119 70 P. Garding 1 21 MEHDI ::::41-2:'>> 48/21 BUD 17 N Wouses 1 32 LBW MEHDI 0 3 TRIONIDIS) 3 32 4 125 6 MEHDI 33 ºB GANNON BLD 1 40 OUT NOT 11 10:D JUKIC 3 45 1 49 4 11P. BANN STER 7

1 19 4 5 6 7 8 9 1 2 3 4 5 6 LBW MEHOI 50 SUNDRIES 4 50 3 51 13 BYES 4 56 WIDES 130 SCORE AT FALL OF EACH WICKET [SUND] 1: 74 [1] 2: 80 [4] 81 [6] 4: 83 [6] 5: 91 [7] 6: 105 [10] 7: 109 [11] 8: 119 [13] 9: 125 [10] 10: 130 [1] McKenn CLAAKE **BATSMAN OUT** 1 Gruci Hb GASCI LA GRUCI LA G NOT OUT BATSMAN [SCORE] \$ 4 /74 12/80 8 43/82 9 1 482 **BOWLERS** 1D. HANNETT 2J. ARNOEZ 133 31 84 3D. MARTIN 19.19 19 6 MEHDI 591 4 91 1191 EXTE 13



Moonee Valley Cricket Club



Club website > Change my default club >

ABOUT

RESULTS

FIXTURES

LADDERS

STATISTICS

Batting Averages and Aggregates

Share: 📵 🚮 💂 👍 Lik

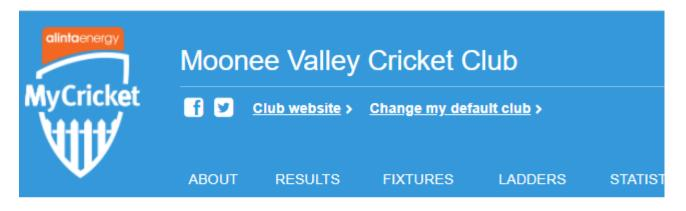


OPTIONS

● All matches ○ Non-finals only ○ Finals only □ Include players from other participating organisations

	PLAYER	MAT	INN	NO	1005	50S	08	48	6 S	MINS	HS	RUNS	AVE.	STR.
1	Ward, Stephen	10	11	1	0	2	1	29	1	5	73	260	26.00	5200.0
2	Gauci, Mark K	8	8	1	0	2	0	32	6	131	74*	215	30.71	244.3
3	Clarke, Damien	8	7	1	0	0	1	17	1	3	43	147	24.50	7350.0
4	Wolland, Nathaniel	5	4	1	0	1	0	19	1	21	72*	140	46.67	777.8
5	Golding, Peter	5	5	2	0	1	1	21	0	84	58	131	43.67	187.1
6	Polonidis, Jim	7	6	1	0	1	1	16	0	7	52*	126	25.20	4200.0
7	Felle, Jesse	7	9	0	0	1	2	21			61	125	13.89	
8	Gannon, Bede	8	6	2	0	1	0	15	0	31	65	111	27.75	336.4
9	Lawson, Dean	6	6	0	0	0	1	16	0	100	27	97	16.17	119.8
10	Ozbun, Michael	8	8	1	0	0	1	15			25	84	12.00	
11	McKeown, Geoff	4	4	1	0	0	1	13	2	9	41*	76	25.33	1900.0

12	DeSilva, Channa	3	2	0	0	1	0	5	4		61	73	36.50	
13	Kanchan, Krish	2	3	1	0	0	0	6			37*	62	31.00	
14	Terzini, Danny	2	2	0	0	1	0	10			55	59	29.50	
15	Bannister, Paul	4	5	1	0	0	1	10	0	6	35*	54	13.50 1	350.0
16	Sharma, Sunny R	2	2	0	0	0	0	7			31	36	18.00	
17	Jukic, Dean	6	5	1	0	0	0	3	0	17	13	35	8.75	318.2
18	De Niese, Jacob D	2	3	0	0	0	0	3			17	33	11.00	
19	Gorry, Joshua	1	1	1	0	0	0	3			23*	23	NA	
20	Davey, Jeremy A	2	2	1	0	0	1	4			23*	23	23.00	
21	Esmore, Matthew	2	2	0	0	0	0	4			14	22	11.00	
22	Cumbo, Michael	1	2	0	0	0	0	3			13	19	9.50	
23	Grenville, Mark	1	1	0	0	0	0	3			19	19	19.00	
24	Harrison, James	3	3	0	0	0	1	1	2		13	17	5.67	
25	Poudel, Sagar	1	1	0	0	0	0	1			14	14	14.00	
26	Phillips, Daniel	4	3	1	0	0	1				10*	13	6.50	
27	Shah, Jeet D	4	2	1	0	0	0	2			5	9	9.00	
28	Taylor, Patrick	1	1	0	0	0	0	1			7	7	7.00	
29	Cowan, Nigel A	1	1	0	0	0	0	1			6	6	6.00	
30	Norsetter, Joshua	4	4	1	0	0	0				4	6	2.00	
31	Esmore, Stephen	6	5	1	0	0	2				5	6	1.50	
32	Rettino, Dominic	1	1	0	0	0	0				5	5	5.00	
33	Thomas, Matthew	1	1	0	0	0	0				4	4	4.00	
34	Smith, Peter	1	1	0	0	0	0				1	1	1.00	
								-			-	-		



Bowling Averages and Aggregates

Share: 📵 🚮 🙀 🖥



OPTIONS

O All matches ○ Non-finals only ○ Finals only □ Include players from other participating organisations

	PLAYER	MAT	0	M	R	W	2WI	5WI	10WM	BBI	AVE.	STR.	ECN.
1	Polonidis, Jim	7	63.3	16	159	24	2	3	0	6/24	6.63	15.88	2.50
2	Gannon, Bede	8	53.3	16	139	13	3	0	0	3/1	10.69	24.69	2.60
3	Gauci, Mark K	8	75.5	14	173	11	4	0	0	3/21	15.73	41.36	2.28
4	Ward, Stephen	10	44.2	12	142	8	3	0	0	3/17	17.75	33.25	3.20
5	Phillips, Daniel	4	21	9	39	6	2	0	0	4/10	6.50	21.00	1.86
6	Jukic, Dean	6	41	10	114	5	1	0	0	2/16	22.80	49.20	2.78
7	Bannister, Paul	4	55	13	147	5	2	0	0	3/48	29.40	66.00	2.67
8	Esmore, Stephen	6	32	3	132	4	1	0	0	3/34	33.00	48.00	4.13
9	Cowan, Nigel A	1	8	2	21	3	1	0	0	3/21	7.00	16.00	2.63
10	Smith, Peter	1	8	1	36	3	1	0	0	3/36	12.00	16.00	4.50
11	Norsetter, Joshua	4	17.2	6	43	3	1	0	0	2/26	14.33	34.67	2.48

12	Kanchan, Krish	2	17	0	72	3	1	0	0	2/25	24.00	34.00	4.24
13	Felle, Jesse	7	31	32	97	3	1	0	0	2/7	32.33	62.00	3.13
14	Wolland, Nathaniel	5	45	9	99	2	0	0	0	1/18	49.50	135.00	2.20
15	Harrison, James	3	20.5	4	93	1	0	0	0	1/21	93.00	125.00	4.46
16	Shah, Jeet D	4	22	1	97	1	0	0	0	1/28	97.00	132.00	4.41
17	Cumbo, Michael	1	1	0	3	0	0	0	0	0/3	NA	NA	3.00
18	Clarke, Damien	8	2	0	14	0	0	0	0	0/14	NA	NA	7.00
19	De Niese, Jacob D	2	3	0	16	0	0	0	0	0/1	NA	NA	5.33
20	Taylor, Patrick	1	6	0	20	0	0	0	0	0/20	NA	NA	3.33
21	Poudel, Sagar	1	9	3	22	0	0	0	0	0/22	NA	NA	2.44
22	Esmore, Matthew	2	7	0	43	0	0	0	0	0/43	NA	NA	6.14
								Click	a row t	o viou	that nle	avor'e et	atietice

Click a row to view that player's statistics.



Moonee Valley Cricket Club



Club website > Change my default club >

ABOUT

RESULTS

FIXTURES

LADDERS

STATISTICS

Fielding

Share: 📵 🚮 💂 👍 Like 577K

Season		Grade						
2018/2019		VTCA:"Sport" King Shield Division 4 Seconds ✔						
Grade Type		Match Format						
NA	~	ALL FORMATS ▼						

OPTIONS

● All matches ○ Non-finals only ○ Finals only □ Include players from other participating organisations

	PLAYER	MAT	CATCHES NON WK	CATCHES WK	STUMPINGS	RUNOUTS ASSISTED	RUNOUTS UNASSISTED
1	Gauci, Mark K	8	6	0	0	1	0
2	Clarke, Damien	8	6	1	0	0	1
3	Wolland, Nathaniel	5	6	0	0	0	0
4	Polonidis, Jim	7	4	0	0	1	0
5	Bannister, Paul	4	3	0	0	0	0
6	Ozbun, Michael	8	2	0	0	1	0
7	DeSilva, Channa	3	2	0	0	0	0
8	Jukic, Dean	6	1	0	0	0	0
9	Cowan, Nigel A	1	1	0	0	0	0
10	Ward, Stephen	10	1	0	0	1	0
11	Gannon, Bede	8	1	0	0	0	0

12 McKeown, Geoff	4	1	2	2	1	1
13 Shah, Jeet D	4	1	0	0	0	0
14 Golding, Peter	5	0	7	0	2	0
15 Cumbo, Michael	1	0	0	0	0	0
16 Harrison, James	3	0	0	0	0	0
17 Sharma, Sunny R	2	0	0	0	0	0
18 Kanchan, Krish	2	0	0	0	0	0
19 Felle, Jesse	7	0	0	0	0	0
20 Rettino, Dominic	1	0	0	0	0	0
21 Esmore, Stephen	6	0	1	0	0	0
22 Grenville, Mark	1	0	0	0	0	0
23 Terzini, Danny	2	0	0	0	0	0
24 Poudel, Sagar	1	0	0	0	0	0
25 Gorry, Joshua	1	0	0	0	0	0
26 Lawson, Dean	6	0	0	0	0	0
27 Esmore, Matthew	2	0	0	0	0	0
28 Norsetter, Joshua	4	0	0	0	0	1
29 Phillips, Daniel	4	0	0	0	0	0
30 Smith, Peter	1	0	0	0	0	0
31 De Niese, Jacob D	2	0	0	0	0	0
32 Taylor, Patrick	1	0	0	0	0	0
33 Thomas, Matthew	1	0	0	0	0	0
34 Rayment, Shaun	0	0	0	0	0	0
35 Davey, Jeremy A	2	0	1	0	0	0
				O" 1		