

2015/16

North West Metropolitan Cricket Association Scorebook for Senior & Veteran Grades

North West Metropolitan Cricket Association

P.O. Box 56, Essendon, VIC. 3040

Office Phone: 9300 2811 Fax: 9300 2822

Email: cricket@nwca.net.au

"WET" WEATHER 9539 4844

The NWMCA proudly sponsored by







Moonee Valley Cricket Club



f Club website > Change my default club >

ABOUT

RESULTS

FIXTURES

LADDERS

STATISTICS

Season Results





Share: Share: Like 575K

Season

Grade

2015/2016 🗸

Sixths - Ern Girolami Shield (NWMCA:Ern Girolami Shield)

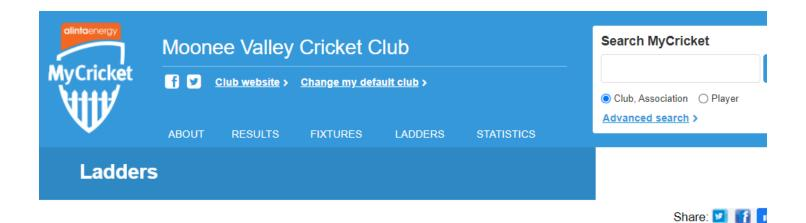
GO

| RND | DATES | HOME TEAM | | AWAY TEAM | VENUE |
|-----|-----------|--|-----------|--|--|
| 2 | 17 Oct 15 | Northern Lions | def | Moonee Valley | Seabrook Reserve Broadmeadows |
| 3 | 24 Oct 15 | Haig Fawkner 9/292(cc) N Abdul 94 F Unaid 61 M Fazeen 36 G Bloom 4/54 M Bannister 3/53 L Shaw 1/11 U Farooq 1/45 | def | Moonee Valley 6/100(cc) F Farook 2/16 R Rafeek 1/4 R Vicino 1/6 D Vivona 1/7 A Nizam 1/23 | Charles Mutton Reserve East |
| 4 | 7 Nov 15 | Sunshine Heights 5/118 SA Rezaie 51 J Mier 22 C Jackson 2/7 M Walker 1/11 J Newman 1/20 S Chalmers 1/35 | def | Moonee Valley 114 J Newman 24 P Shelton 22* R Hussain 3/9 G Arumuganathan 3/25 N Hariman 2/12 S Sharabinth 1/25 | Balmoral Reserve # 2 |
| 5 | 14 Nov 15 | Shakti Lions 80 V Sharma 31* P Shelton 3/11 S Chalmers 3/16 L Farrell 2/19 | def by | Moonee Valley 7/84 y dhawan 2/7 s sharma 2/8 j brar 2/13 M Sharma 1/13 | Macpherson Park Soccer Training Ground |
| 6 | 21 Nov 15 | Moonee Valley 9/158 L Farrell 39* P O'Kane 33 S Chalmers 30 D Wright 28 M Wilson 4/30 C Pollard 2/21 RJ Ashen 2/33 L Sawbridgeworth 1/40 | def | Westmeadows 9/157(cc) M Forster 33 L Sawbridgeworth 29 M Wilson 26 S Muscat 26 P Shelton 4/25 P O'Kane 3/25 A Steinmeyer 1/4 S Chalmers 1/33 | Ormond Park East |

| 7 | 28 Nov 15 | Burnside Springs | def by | Moonee Valley | Fairbairn Park 8 |
|----|-----------|---|-----------|---|------------------------|
| 8 | 5 Dec 15 | Moonee Valley 195 N Thuppahi 100* M Sharma 3/33 s sharma 2/11 I singh 2/36 j brar 2/40 | | Shakti Lions 3/205 I singh 58* j singh 51 V Sharma 41* s sharma 20 A Riggio 2/22 CE Silva 1/28 | Ormond Park East |
| 9 | 12 Dec 15 | Ascot Vale 8/162(cc) T Kartal 37* G Singh 32 A Maeder 20 C D'Cruz 3/37 S Chalmers 2/21 L Farrell 2/22 P Shelton 1/17 | def | Moonee Valley 9/133 J Trowell 25 S Chalmers 24 G Singh 3/21 N McLeod 3/37 T Kartal 1/19 MR Waters 1/21 | Fairbairn Park 9 |
| 10 | 19 Dec 15 | Moonee Valley | drew | Sunshine Heights | Ormond Park East |
| 11 | 16 Jan 16 | Westmeadows 6/221 D Webster 69 K Govias 58 S Green 25 M Wilson 22 S Chalmers 4/36 P Shelton 1/33 L Farrell 1/33 | def | Moonee Valley 5/213(cc) L Farrell 94 G McKeown 56 K Govias 2/31 M Wilson 1/22 C Rogers 1/26 S Allen 1/30 | Westmeadows Reserve |
| 12 | 23 Jan 16 | Shakti Lions 9/258 RP kumar 76 D SHARMA 45 V Sharma 26 P Shelton 2/27 S Chalmers 2/36 E Coombe 2/58 R Cooney 1/17 G Eismontas 1/32 L Farrell 1/46 | def | Moonee Valley 62 V Sharma 2/5 S Bushan 2/5 M Sharma 2/9 j brar 2/17 S singh 1/2 | Doyle Street Reserve |
| 13 | 30 Jan 16 | Moonee Valley 108 M Cumbo 23 J Trowell 20 J Crea 3/30 L Oakley 2/11 J Vella 1/7 AJ Borg 1/11 S Tempalle 1/12 J Dixon 1/15 C Bulner 1/20 | def | Burnside Springs 98 J Crea 29 AJ Borg 20 E Coombe 3/10 L Farrell 3/13 S Chalmers 2/19 G Bloom 1/10 | Ormond Park East |
| 14 | 6 Feb 16 | Moonee Valley 5/196(cc) C Jackson 89* L Shaw 39 P Shelton 28* L Farrell 25 S Muscat 2/10 C Rogers 2/40 M Wilson 1/39 | def by | Westmeadows 9/208 M Wilson 57 RJ Ashen 37* S Muscat 24 S Chalmers 4/26 C Jackson 2/26 C D'Cruz 1/28 E Coombe 1/30 | Ormond Park East |
| 15 | 13 Feb 16 | Moonee Valley 9/247(cc) L Shaw 97 G McKeown 95 T Kartal 4/46 P Dwyer 2/38 A Skiotis 1/16 J Maarauroui 1/46 WA Connor 1/66 | def | Ascot Vale 108 P Singh 49 A Maeder 25 S Rao 20 P Shelton 5/13 C D'Cruz 3/6 S Chalmers 1/13 | Ormond Park East |

| 16 | 20 Feb 16 | Moonee Valley 6/137(cc) L Farrell 45 S Chalmers 29* R Warnakulasuria 2/25 G Paiva 2/29 SC Fernanado 1/10 S Perera 1/28 | def by | Northern Lions 5/145 R Gunawardene 44 G Paiva 30* K Gamlath 23* S Chalmers 2/30 D Nagle 1/5 C Jackson 1/23 P Shelton 1/34 | Ormond Park East |
|----|-----------|---|-----------|--|-----------------------------|
| 17 | 27 Feb 16 | Moonee Valley 8/187 L Farrell 39 S Chalmers 35 P Shelton 35 J Trowell 20 A Mohammed 3/25 M Nazik 2/26 A Nizam 1/12 D Vivona 1/18 MM Razmi 1/32 | def by | Haig Fawkner 7/291 R Vicino 75 M Fazeen 54 N Abdul 32 A Mohammed 31 F Unaid 30 F Farook 23 MM Razmi 20 E Coombe 2/46 L Farrell 2/46 C Jackson 2/47 A Steinmeyer 1/25 | Ormond Park East |
| SF | 5 Mar 16 | Shakti Lions 221 V Sharma 79 M singh 40 C Jackson 3/45 P Shelton 2/18 S Chalmers 2/33 L Farrell 2/45 | def | Moonee Valley 150 P O'Kane 42 L Farrell 36 L Shaw 20 S Bushan 4/14 D SHARMA 2/9 as bajwa 2/20 RP kumar 2/24 | Lakeside Drive Reserve 2 |

The qualification for this report is 20 runs, 1 wickets.



Season Grade View

2015/2016 ✓ Sixths - Ern Girolami Shield (NWMCA:Ern Girolami Shield) ✓ Standard View ✓ GO

☑ Fixture 🕹 Download as PDF

North West Metropolitan Cricket Association - Ern Girolami Shield

| RANK | | TEAM | P | W2 | W1 | D | L1 | L2 | WKTS LOST | RUNS FOR | WKTS TAKEN | RUNS AGST | POINTS | % | |
|------|--------------|------------------|----|----|----|---|----|----|--------------|-------------|---------------|--------------|--------|--------|---|
| 1 | <u>©</u> | Haig Fawkner | 16 | 0 | 15 | 1 | 0 | 0 | 110 | 3053 | 123 | 2049 | 93 | 1.6661 | U |
| 2 | 0 | Sunshine Heights | 16 | 0 | 10 | 1 | 5 | 0 | 97 | 1815 | 137 | 1764 | 63 | 1.4532 | U |
| 3 | | Shakti Lions | 16 | 0 | 9 | 1 | 6 | 0 | 108 | 2141 | 111 | 1885 | 57 | 1.1674 | U |
| 4 | <u>*</u> | Westmeadows | 16 | 0 | 7 | 1 | 8 | 0 | 113 | 2303 | 114 | 2232 | 45 | 1.0409 | U |
| 5 | | Northern Lions | 16 | 0 | 6 | 1 | 9 | 0 | 100 | 1621 | 89 | 1763 | 39 | 0.8183 | U |
| 6 | | Moonee Valley | 16 | 0 | 5 | 1 | 10 | 0 | 104 | 1934 | 100 | 2343 | 33 | 0.7937 | U |
| 7 | (II) | Ascot Vale | 16 | 0 | 5 | 1 | 10 | 0 | 105 | 1487 | 104 | 1950 | 33 | 0.7553 | U |
| 8 | 1 | Burnside Springs | 16 | 0 | 3 | 1 | 12 | 0 | 120 | 1496 | 79 | 1864 | 21 | 0.5284 | U |

Last re-calculated: Apr 19, 2016 3:23AM (local time)

Legend:

W2: Won on second innings (outright win); W1: Won on first innings; D: Draw or Tie; L1: Lost on first innings; L2: Lost on second innings (outright loss)

Moonee Valley Sixth Eleven

Round 2

October 17, 2015

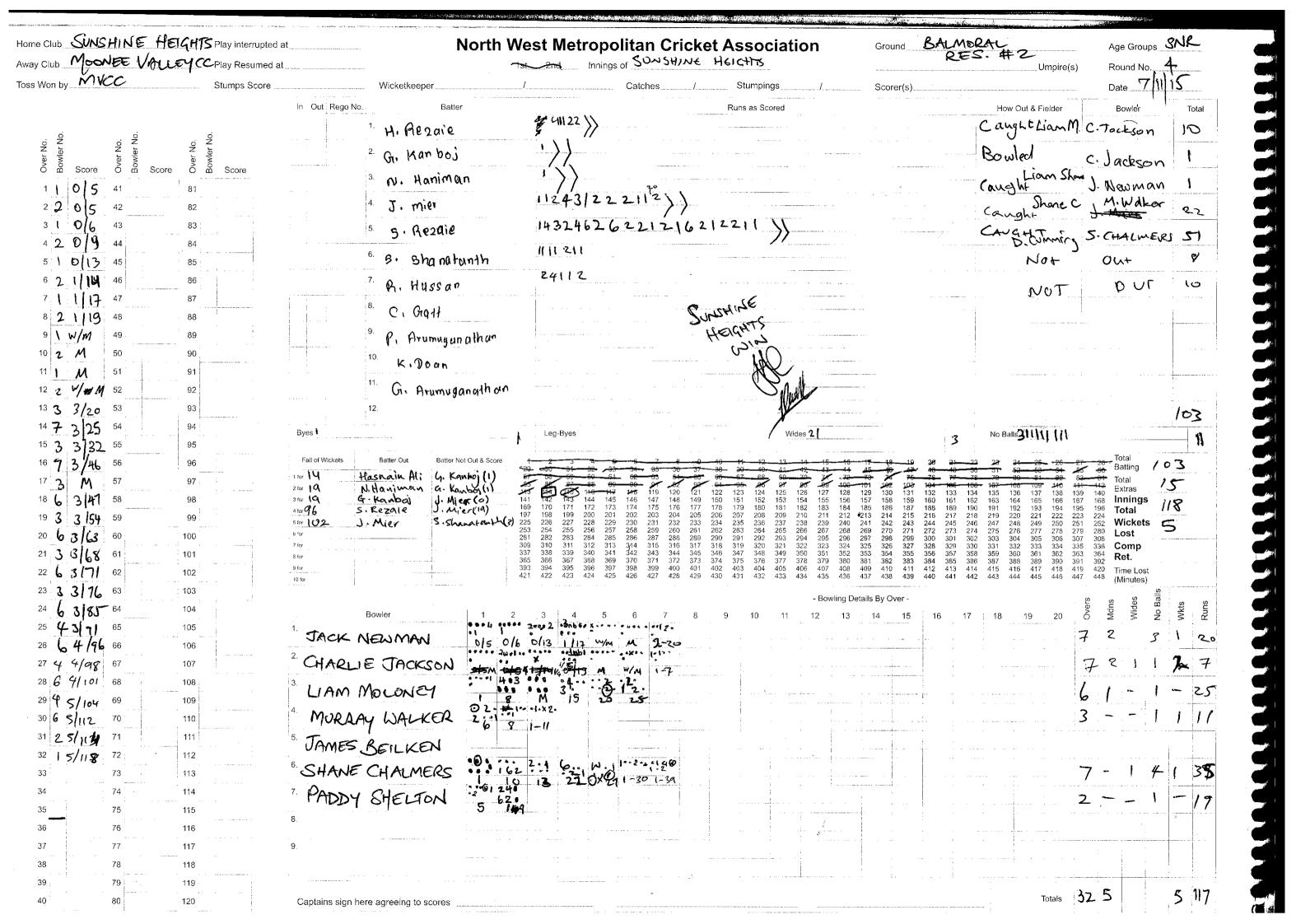
Away.

Moonee Valley lost to Northern Lions – forfeit.

Home Club HAIGH FANKNER Play interrupted at Age Groups SNR Ground MUTTON RESERVE North West Metropolitan Cricket Association Innings of HAIG FAWKNER AWRY Club MOONEE VALLEY Wicketkeeper L. SHAW Toss Won by HAIGH FANKNER Stumps Score Date 24/10/15 P, SHEETON In Out Rego No. How Out & Fielder Proby Shelton 3,1,1,1,2,1,1,6,1,1 MOHAMED IRFATH U. FAROOK 2,2,4,3,2,2,4,1,1,2,1,2,446.1,1,2,1131521411442443711.1,4,1,2,3,1,1,2 LBW NASFANNABDUL M BANISTER 112214221241,2,21,4,2,3,1 Calgh Davidson M. Bannester MOHAMED ! FAZEEN 2241,212441.44144211426 2 2 0/26 FAIZ UNAID G. BLOOM 0/29 2,2,1.12.21 Cough A behind M. Bannister. NIZAM ALI 1.322413 ROSS VICINO NOT 047 6 1 0/45 85 86 cough & bould a secon MOHAMED RAZM, 3 0/53 Cough BLOOM 14421131 DAZEED AHAMED 0/63 9 Bloom 9 3 0173 RIFKHANI RAFEEK, 00 ·Nazik Shaw 07 15 lot Byes | []] Wides JUT LIHT JUT Batter Not Out & Score 258 IRFATH NASFAN 2 for | 79 292 184 209 237 263 293 321 349 377 405 433 207 205 263 201 319 347 375 403 431 261 262 280 200 317 318 345 346 373 374 401 402 429 430 300° 328 356 384 412 440 264 362 320 348 376 404 432 100 101 - Bowling Details By Over -13020...D ...1220.4232 1...
204 2...
0/14 0/17 0/21 0/34 0/47 0/48 A. DAVIDSON 48 M. CUMBO Į, 107 108 P. SHELTON: 47 109 U. FAROOR 5 45 111 G. BLOOM 4 54 112 M. BANNISTER 3 53 113 114 S. RAYMENT 35 9 6/292 115 · CUMMING 116 117 L. Shaw 9/4 1/11 118 119 287 35 1 21 8 Captains sign here agreeing to scores

| Home Club HAIG FAWKA Away Club MOONEE VA | | | |
|---|---|---|--|
| Toss Won by HAIG FAWK | | | Date 24 6 15 |
| | | In Out Rego No. Batter Runs as Scored How Out & Fielder 2 12 11 2 11 5 CSB | Bowler Total VICINO 13 |
| owler No. | over No. | CAVAHT BEHIND | FAAZEE- 4 |
| 1 1 1/7 41 2 1/14 42 | 81 82 | 3 M. Banni =ter (12/7) 4 L. Shaw (22411121) | 0 1 |
| 3 1 6 43 | 83 | 5. P Shelton (31) | VIVONA 5 |
| 5 1 2/23 45 | 85 | 6 S. Rayment 1142114 > STUMPED | AU . 14 |
| $\begin{array}{c ccccccccccccccccccccccccccccccccccc$ | 87 | 8 U. Comming Will | 0UT 3 |
| 9 3 2/36 49 | 88 | " U. FAROOQ (DAB) | |
| 10 2 2 36 50 11 3 2 34 51 12 9 2 40 52 | 91 | 11. | |
| 13 3 447 53 14 9 3/43 54 | 93 | 12. Byes 1 2 Leg-Byes Wides 1 1 1 1 1 1 1 1 1 1 1 1 1 1 1 1 1 1 1 | a |
| 15 3 3/44 55 16 9 3/47 56 17 4 4/49 57 18 9 4/49 58 19 4 4/57 59 20 6 4/55 60 21 4 4/55 61 22 6 5/56 62 | 95 96 97 98 99 100 101 102 | Fall of Wickets Batter Out Batter Not Out & Score 2 2 3 32 32 32 32 32 32 32 32 32 32 32 | Total Batting Total Tota |
| 23 4 5/57 63 24 6 5/6 64 25 8 ≤/65 65 26 7 5/74 66 | 103 104 105 106 | - Bowling Details By Over- Bowler 1 2 3 4 5 6 7 8 9 10 11 12 13 14 15 16 17 18 19 20 ADHAMMES FARZEEL 11 1 1 1 1 1 1 1 1 1 1 1 1 1 1 1 1 1 | Vides Wides With Salis With |
| 27 8 5 7 67 67 28 7 6 84 68 | 107 108 | NAZIK 0/15 0/14 0/20 | 50 0 20 50 0 6 |
| 29 8 6/85 69 30 7 6/8 7 70 | 109 | Mothamo Fazar 0/1 0/2 0/5 0/6 0/6 HA/5 FA | 40 16 |
| 31 8 6 88 71 32 7 6 93 72 | 111 | 5. (Fally 2 1/5 1/5 1/6) 1/2 1/5 1/6 1/5 1/5 1/5 1/5 1/5 1/5 1/5 1/5 1/5 1/5 1/5 1/5 | 1004 |
| 33 8 6/44 73 34 5 6/98 74 | 113 | 7. 04.511.140111.011. | 30 17 |
| 35 1) 6/100 75 36 76 | 115 | NIZAM AL. 0/9 1/16 1/18 1/23 1-1-2 | 50 0 10 |
| 37 77 38 78 | 117 | 9. Riguar Agreen 0 (1/1 1/4 | 4 1 1 4 |
| 39 79 | 120 | Captains sign here agreeing to scores | 35 1 6 98 |

| Home Club | SUMS HINE | = HEIGHTS | Play interrupted at Play Resumed at | t . | Nort | h W€ | est Metropol | litan Cric | ket Asso /คนผ | ociatio | on | Ground ${\cal S}$ | ALMORA | AL RETERNE | | ge Groups | SNR L | And a second second |
|------------------|----------------------|-----------|---------------------------------------|------------------|---|---------------------|--|--|---|--|--|---|--|---|--|--|---------------------------------------|---------------------|
| | MOWEE 1 | | | | Wicketkeeper | /. | - I Summing | Catches | / Stum | pings | | Scorer(s) | | | | pate 7/11 | رمح/ | 15 |
| | | ł | | In Out Rego No. | Batter | | | | Runs as | Scored | | | | How Out & Fielder | | Bowler | Tota | |
| | . | | ó | | 1. JACK NEWMA | , N | 21116121122 | 2111 | | | | | | Bowled | 4K 0 | NUGANTHI | 421 | 4 |
| Per No. | Age No | ver No | wier N | : | 2 CHARLE TACK | | >> | | | | | | | RUN OUT | | EZAIE! | | |
| 5 a | Score රීකි 0/3 41 | Score Ö | Score | | 3. SHAWE CHALM | | 14 >> | | | | | | | CAUGHT | 3.9 | HARATIN' | n 5 | <u>-</u> |
| 2 2 | ' 2 4 | 81 | | | 4 MURRAY NAL | | 41112211112 | } | | /t | | | | CAVGHT | | MVGAMHA | i | 7 |
| 3 1 | 1/15 43 | 83 | | | 5. CHRIS REBEIR | ಲ | 41>> | | | | | | | CAVGHT | ARU | MVGANTHA | N 5 | |
| 4 2 | 1/25 44 | 84 | | | 6. SAM MOLON | | \\ \'\'\'\'\'\'\'\'\'\'\'\'\'\'\'\'\'\' | | <u> </u> | .6 | | | | BOWLE | | RIMAN | | 50 |
| 1 1 | 2/26 48 | 86 | | | 7 JAMES BEILK | | 1211 | | SUNDAN FLEK | W.Z. Z | | | | BOWLED | | SSAIN | 5 | |
| 7 1 8 | 2/31 47 | 87 | | | « Joug Cummin | | >> // | | FLE | 7/97 | | | | BOWLED | | | ~ 0 · | , |
| 1 1 | 2/82 48 2/38 49 | 88 | | | 9. FALL JOHN | <u> </u> | 1>> | | | W | | | | BOWLED | | SAIN | 1 | . |
| 10 2 2 | 2/40 50 | 90 | | | 10. PADDY SHELTO | | 111214114112 | 22 | | II make | | · · · · · · · · · · · · · · · · · · · | · · · · · · · · · · · · · · · · · · · | NOT OUT. | | —————————————————————————————————————— | 27 | 2 |
| 11 3 2 | 2/43 61 2/45 62 | 91 | | | 11. LIAM CHAW | N | 111214112 | \ | | | | | | CAUGHT | | HUSSAIN | | 14 |
| 12 T Z | | 93 | | | 12. SAM CARBONE | • | | | | <u>y</u> | | | | | 4 | | 144 | " |
| 14 4 3 | 3/50 64 | 94, | <u>*</u> | Byes 2.1 | STORY MANDEN | 3 | Leg-Byes | ···· | | 2 Wide | s 115 JU | | 10 | No Balls 13111 | <u> </u> | | | _ |
| 15 3 3 16 4 3 | 3/56 85 3/61 88 | 95 | | Fall of Wickets | Batter Out Batter Not Out & Sc | | —————————————————————————————————————— | | 0 1 0 11 | 12 13 1 | | 47 18 10 | -9924 2 | 2. <u>22. 24. 25. 26.</u> | 27 28 | Total | q | 3 |
| 17 3 1 | 4/65 57 | 97 | | | 2. JACKSON J. NEWN | مر مراجع | 30 31 32 50 50 60 61 5 80 07 88 80 | 34 35 36 62 64 64 | 87. 30. 30. 65. 86. 67. 7 | 40 44 4 88 60 7 96 97 9 | 12 45 44 10 71 72 10 99 100 | 45 40 47 73 74 75 401 102 103 | 46 49 50 76 77 76 104 105 100 | 7 57 52 58 54 50 54 50 100 100 100 100 100 100 100 100 100 | - 55 - 67 - - 33 - 24 - - 411 - 112 | Batting Total | | 21 |
| 18 4 4 | 4/65 50 | 98 | | 3 for 42 ,/ | NEWMAN WALKER | 2 141 | 9 170 171 172 173 7 198 199 200 201 | 118 119 120 146 147 148 174 175 176 202 203 204 | 21 122 123 13 49 150 151 13 77 178 179 14 | 24 125 12 52 153 15 80 181 18 | 26 127 128 54 155 456 32 183 184 10 211 212 | 129 130 131 157 158 159 185 186 187 213 214 215 241 242 243 | 132 133 134 160 161 163 188 189 190 216 217 218 | 0 191 192 193 194 | 139 140 167 168 195 196 199 224 - | Innings Total | [](| 1 11 |
| 19 3 5 | 6/66 80 | 100 | | 5 for 65 K | IALKER REBEIRO EBEIRO MOLUNE BLONEY BEILKEN | Y 225 253 281 | 5 226 227 228 229 3 254 255 256 257 | 286 287 288 2 | 289 290 291 29 | 208 209 21 236 237 23 264 265 26 292 293 29 | 14 295 296 | 269 270 271 | 216 217 218 244 245 246 272 273 274 300 301 303 | 4 275 276 277 278 | 223 224 - 251 252 279 280 307 308 - | Wickets Lost | | 10 |
| 21 3 | 6/71 61 | 101 | | 7 for 72 & | LUMMING BEICKEN | 309 337 365 | 7 338 339 340 341 5 366 367 368 369 | 314 315 316 3 342 343 344 3 370 371 372 3 | 317 318 319 33 345 346 347 34 373 374 375 33 | 320 321 32 348 349 35 376 377 37 | '8 379 380 | 297 298 299 325 326 327 353 354 355 381 382 383 409 410 411 437 438 439 | 300 301 303 328 329 333 356 357 358 384 385 386 412 413 414 440 441 443 | 2 303 304 305 306 0 331 332 333 334 8 359 360 361 362 6 387 388 389 390 4 415 416 417 418 | 363 364 391 392 | Comp Ret. | | |
| 22 | 7/72 62 | 102 | : | 9 for 79 J | Pohncock Shelton Shau Shelton | 393 | 3 394 395 396 397 | 398 399 400 4 | 101 402 403 40 | 104 405 40 132 433 43 | 06 407 408 34 435 436 | 409 410 411 437 438 439 | 412 413 414 440 441 442 | 4 415 416 417 418 2 443 444 445 446 | 419 420 447 448 | Time Lost (Minutes) | · · · · · · · · · · · · · · · · · · · | |
| 23 <u>C</u> S | 8/75 63 8/74 64 | 103 | l — — — — — | | | ! n | - 4 5 | - - | | يو ا | - Bowling De | tails By Over - | - 47 | | Overs | Wides No Balls | Wkts | Runs |
| 25 G | 8/75 86 | 105 | · | 1. H. RE2. | Bowler 1 | · 0 · 1 · | 3 4 5 2···· 4 1·· | 7 | 8 9 10 |) 11 | 12 13 | GF 41 | 16 17 | 18 19 20 | _ | | > 0 7 | |
| 28 S S | 0/70 66 | 106 | | | 11111 | 114" | 0/15 0/20 0/26 •Xw• •••• •• •• • | | | | N | | | | 7 | | | |
| 28 5 | 9/79 87 9/81 88 | 107 | · | 3. C 20.00 | ABINTH ON UGANTHAN 0/3 | 0/8 | 1/9 1/10 1/12 • 4 1/10 2/44 3/14 • 104 • • • • • • • • • • • • • • • • • • • | WW.240. | 19. | | | | | | | | | 25 25 |
| 20 6 | 9/84 00 | 109 | | 1. AKUMI | | 1/4 | 1/10 ZAH 3/14 - | 3/19 3/25 A | 63 | 25 | | | | | 7 | | 3 2 | |
| 30 5 | 7/89 70 | 110 | | 4 N. HARI | | 1073 | [[[[[[[[[[[[[[[[[[[| 2/12 | | • | | | | | 6 | | 21 | 12 |
| 32 2 | 9 94 72 | 112 | · · · · · · · · · · · · · · · · · · · | * k.DOAN | ا اورا | 0/5 | 0/7 0/12 • X · · W · · · · · · · · · · · · · | | | | <u> </u> | | | | 4 | . 4 | 0 | 12 |
| 33 | 9/100 73 | 113 | | E. HUSSA | × • • • • • • • • • • • • • • • • • • • | 4 6 0 6 6 | 2/1 2/4 2/6 | × 3/9 | | • • | | | | | 61 | | 3 | 9 |
| 34 2 3 | 9/110 74 | 114 | | 7. | | | | | \$ 7 . 3 . 6 . 6 . 6 . 6 . 6 . 6 . 6 . 6 . 6 | · | | ! | | | | | | - |
| 36 | 76 | 116 | | 8. | | | | | | | | | | | - | | | |
| 37 | 77 | 117 | | 9. | ; | - | | | | | | <u> </u> | | - | | | | |
| 38 | 78 | 118 | | | | | | | | | | | | | | | - | |
| 40 | 80 | 120 | ! | Captains sign he | re agreeing to scores | | | ۹, | AANNA, 19A-1-aa-1-aa-1-aa | | TETTE TE | NI at debate | and the state of t | Totals | 34-1 | | 9 1 | 109 |



| North West Metropolitan Cricket Association Succession Successio | | | |
|--|--|--|--|
| Transport Surgestion Surg | | | |
| No. of Free Property Proper | | | Umpire(s) Round No. |
| HITCH Shacks Sh | Toss Won by 5 . L . Stumps Score | | |
| 1 | , In | The state of the s | CAJANT |
| 1 1 1 1 1 1 1 1 1 1 | | HITESH SPARMA | C.BROCK CHALMERS 4 |
| 1 1 1 1 1 1 1 1 1 1 | er No er No wier N | SAUNGE SHARMIA | Bowled CHALMENS O |
| 1 10 1 1 1 1 1 1 1 1 | Š Š Score Š Š Score | 3 | C+B canner 9 |
| 1 1 5 6 6 6 7 7 8 6 6 7 8 7 8 8 8 8 8 8 8 | | | |
| 1 1 1 1 1 1 1 1 1 1 | | | |
| 1 | | 5. YASH | Bowled FARREL O |
| 1 2 30 40 40 5 5 5 5 5 5 5 5 5 | • . | 6. 14\2441221441 | NOT 007 - 31 |
| 1 | | lial — | Bayle) 544504 5 |
| SANDER THIND SANDER THIND SANDER THIND SHARP SH | | | |
| SHARM 1 1.5-32 23 10 2.5-34 30 10 1.5-32 23 10 1.5-32 23 10 1.5-32 35 10 1.5-32 | | Jan Jee 111 M | |
| 10 2 5 3 4 5 5 9 1 12 12 5 3 5 9 1 12 12 5 3 5 9 1 12 12 5 3 5 9 1 12 12 5 3 5 9 1 12 12 5 3 5 9 1 12 12 5 3 5 9 1 12 12 5 3 5 9 1 12 12 5 3 5 9 1 12 12 5 9 1 12 12 5 9 1 12 12 5 9 1 12 12 12 12 12 12 12 12 12 12 12 12 1 | | sh ara 77 | FAMILY SHOULD |
| 11 15 3-6 5 1 1 1 1 1 3 5-37 5 1 1 1 1 1 1 1 1 1 1 1 1 1 1 1 1 1 1 | 10 2 5-34 50 90 | 10. | Bowled SMCLTON 4 |
| 12 3 5 - 59 5 66 190 12 100 100 100 100 100 100 100 100 100 | | | |
| 10 10 10 10 10 10 10 10 | | | |
| 13 3 5 50 65 65 65 65 65 65 | | | |
| 16 4 7 . 5 5 5 5 5 5 5 5 5 5 | | yes Leg-Byes Wides []]]]]]] | No Balls 138 |
| 17 3 7. 62 97 18 4 7 67 66 88 19 3 10 10 10 10 10 10 10 10 10 10 10 10 10 | | | 16 16 18 21 22 28 20 00 00 7 120 Total Batting |
| 18 4 7 67 58 58 58 19 10 10 10 10 10 10 10 | 17 1 for | 10 kn 160 < 117(ch) 57 50 50 61 00 80 64 65 60 87 62 70 71 10 70 | 74 25 76 77 78 70 81 82 83 84 Total 102 103 104 105 106 107 108 109 110 111 112 Extras |
| 19 3 5 7 9 59 99 190 190 190 190 190 190 190 190 190 | | | |
| 1 | 4 101 | 197 198 199 200 201 202 203 204 205 206 207 208 209 210 211 212 213 | 214 215 216 217 218 219 220 221 222 223 224 242 243 244 245 246 247 248 249 250 251 252 Wickets |
| 1 | | 51 MU ~ 154\ VIKAAM 8 309 310 311 312 313 314 315 316 317 318 319 320 321 322 323 324 325 | 298 299 300 301 302 303 304 305 306 307 308 |
| 22 62 102 33 103 34 104 Bowler 1 2 3 4 5 6 7 8 9 10 11 12 13 14 15 16 17 18 19 20 6 2 8 6 2 17 12 12 11 12 11 12 13 14 15 16 17 18 19 20 6 2 8 6 2 8 6 2 17 12 12 13 14 15 16 17 18 19 20 6 2 8 8 2 8 8 6 2 17 12 12 13 14 15 16 17 18 19 20 6 2 8 8 2 8 8 6 8 10 11 12 13 14 15 16 17 18 19 20 6 2 8 8 10 11 12 13 14 15 16 17 18 19 20 6 2 8 8 10 11 12 13 14 15 16 17 18 19 20 6 2 8 8 10 17 12 13 14 15 16 17 18 19 20 6 2 8 8 10 17 12 13 14 15 16 17 18 19 20 6 2 8 8 10 17 12 13 14 15 16 17 18 19 20 6 2 8 8 10 17 12 13 14 15 16 17 18 19 20 6 2 8 8 10 17 12 13 14 15 16 17 18 19 20 6 2 8 8 17 17 17 17 17 17 17 17 17 17 17 17 17 | 21 61 101 a for | 337 338 339 340 341 342 343 344 345 346 347 348 349 350 351 352 353 365 366 367 368 369 370 371 372 373 374 375 376 377 378 379 380 381 | |
| 24 64 104 Bowler 1 2 3 4 5 6 7 8 9 10 11 12 13 14 15 16 17 18 19 20 8 8 2 8 2 8 2 8 2 8 2 8 2 8 2 8 2 8 | 22 102 10d | 421 422 423 424 425 426 427 428 429 430 431 432 433 434 435 436 437 or | |
| 25 65 105 1. SHANE CHALMERS | and the second s | - Bowling Details B | y Over - Gentle S Gen |
| 26 66 106 SHANE CHALMERS M 1.5 10 2:15 WM 3:17 27 67 107 LIAM FARRELL 10-10-11 2:16 WM 3:17 28 68 108 3. 29 69 109 CLYDE D'CRUZ 0-2 5-9 0-12 30 70 110 PADDY SYRETON 4:11 31 71 111 5. 32 72 112 6 33 73 113 34 74 114 7. 25 75 115 8 | | | |
| 27 67 107 LIAM FARRELL 0.9 6-1 1.1 1.1 1.1 2.1 2.1 2.1 2.1 2.1 2.1 2. | | HANE CHALMERS m 1.5 1-12 2.15 wm 3.17 | 6 2 3 17 |
| 28 68 108 3. 29 69 109 CLYDE O'CRUZ 0.2 5.9 0.20 0.32 30 70 110 PADDY SKELTON 4 | 27. | 2.2 1. 11. 11. | 60 219 |
| 29 69 109 CLYBE GENUZ 0-1 3-9 0-20 0-32 30 70 110 PADDY SKELTON 31 71 111 5. 32 72 112 33 73 113 34 74 114 7. 35 75 115 8. | 28 68 108 3. | 1. W. 12. A.1 KA | 22 |
| 30 70 110 PADDY SKELTON 3.5 0 3 11 31 71 111 5. 32 72 112 6. 33 73 113 7. 34 74 114 7. 35 75 115 8. | ! | LYDE 0'CRUZ 0-2 0-32 | |
| 31 71 111 5. 32 72 112 6. 33 73 113 7. 34 74 114 7. 35 75 115 8. | 30 70 110 | | 3.5 0 3 1) |
| 33 73 113 6. 34 74 114 7. 35 75 115 8. | | | |
| 34 74 114 7. 35 75 115 8. | 6. | | |
| 35 75· 115 | | | |
| | | | |
| $-\frac{\pi}{2}\left(1-\frac{\pi}{2}\right)\left(1-\frac{\pi}$ | 8. | | |
| 37 77 117 9. | 37 77 117 9. | | |
| 38 78 118 | 38 78 118 | | |
| 39 79 119 | 39 79 119 | | 6 70 |
| Totals 19.5 2 6 79 | 40 80 120 | Captains sign here agreeing to scores | Totals 19-5 2 6 / 1 |

| Away Club MOONES VALLEY Play Resumed a Toss Won by Stumps Score | | 1st 2nd Innings of MONE VALLEY / Catches / Stumpings / Scorer(s) | | Round No. # 5 Date 14, 11:15 |
|--|--|---|---|-------------------------------|
| · | In Out Rego No. Batter | Runs as Scored | How Out & Fielder | Bowler Total |
| 6 0 | ID STEVE TASSOS | 1241 77 | Bowles SANO | |
| er No. | 10 KILIAN WARLE | 77 | - | 071 0 |
| Ö B Score Ö B Score | 3 CLYDE D'CRUZ | לר | | ioti O |
| 1 1 0 - 1 41 81 82° | 5 LIAM SHAW | 1421 ² | | eer SHAAMA 1) |
| 3 1 0 - 2 43 83 | 5 SHANE CHALMERS | | CAUCHT YAS | |
| 4 2 2 44 84 85 | NEIL KING | 131112111 77 | Bowled Mun | |
| 85 46 86 | 7 | > | | |
| 7 1 2 47 87 | 10 PADDY SHELTON | 111121 . | CAUGHT YAS | |
| 8 2 1 48 88 | S ALGX STEINMEYER | 1214 | NOT 00- | 47 |
| 10 3 3-27 h0 89 90 | Corby Brock | | ۳۰۰ کا | ঠ |
| 11 4 3.2% 61 91 | ום מבחי שבחי שלאו שבור | | · · · · · · · · · · · · · · · · · · · | |
| 12 3 4 29 62 | 10 LIAM FAMELL | | | |
| 13 4 4 30 53 93 14 3 4 5 84 94 | CHANLIS WALKEN | , il 16 | <u> </u> | |
| 15 7 4.36 55 95 | Byes () 2 | 4 Leg-Byes! | No Balls 11111 3 | ₹ 7 |
| 18 5 5-34 88 96 | Fall of Wickets Batter Out Batter Not Out & Score | 0 0 x + 5 + 3 W 2 + 10 + 11 + 12 + 15 + 16 + 17 + 16 W 2 X X W 5 + 5 + 6 W 2 X X W 5 + 6 W 5 + 6 W 5 + 6 W 5 + 6 W 5 + 6 W 5 W 5 + 6 W 5 W 5 W 5 W 5 W 5 W 5 W 5 W 5 W 5 W | 122 14 125 U 261 121 130 55 56 60 00 00 58 | Total Batting 4 रू |
| 17 7 5- 40 87 97 | 2 tor 2 D'CNUZ 745505 0 | 85 86 87 66 89 90 91 92 93 94 95 96 97 98 99 100 101 102 103 104 105 106 113 114 115 116 117 118 119 120 121 122 123 124 125 126 127 128 129 130 131 132 133 134 141 142 143 144 145 146 147 148 149 150 150 150 150 150 150 150 150 150 150 | 107 108 109 110 111 112 135 136 137 138 139 140 | Total Extras Innings |
| 18 5 6- 44 68 98 99 99 | 4 for 26 SHAD TASSOS 8 4 for 28 TASSOS. CHALMERS D 5 for 36 CHALMERS. KING I | 169 170 171 172 173 174 175 176 177 178 179 180 181 182 183 184 185 186 187 188 189 190 197 198 199 200 201 202 203 204 205 206 207 208 209 210 211 212 213 214 215 216 217 218 225 226 227 228 229 230 231 232 233 234 235 236 237 238 239 240 241 242 243 244 245 246 | 3 219 220 221 222 223 224 | Total 04 |
| 20 2 6-46 60 100 | 6 for 40 SH6LTON KING 4 7 for 70 KING STURMEYER 4 | 253 254 255 256 257 258 259 260 261 262 263 264 265 266 267 268 269 270 271 272 273 274 281 282 283 284 285 286 287 288 289 290 291 292 293 294 295 296 297 298 299 300 301 302 | 6 247 248 249 250 251 252 4 275 276 277 278 279 280 2 303 304 305 306 307 308 3 331 332 333 334 335 336 | Lost 7 |
| 21 6 6 47 61 | 8 for 9 for | 309 310 311 312 313 314 315 316 317 318 319 320 321 322 323 324 325 326 327 328 329 330 337 338 339 340 341 342 343 344 345 346 347 348 349 350 351 352 353 354 355 356 357 358 365 366 367 368 369 370 371 372 373 374 375 376 377 378 379 380 381 382 383 384 385 386 393 394 395 396 397 398 399 400 401 402 403 404 405 406 407 408 409 410 411 412 413 414 | 3 359 360 361 362 363 364 3 387 388 389 390 391 392 | Ret. |
| 22 4 6 6 62 102 103 | 10 for | 421 422 423 424 425 426 427 428 429 430 431 432 433 434 435 436 437 438 439 440 441 442 | 415 416 417 418 419 420 443 444 445 446 447 448 | Time Lost (Minutes) |
| 24 6 64 104 | Bowler 1 1 | - Bowling Details By Over - | 10 10 20 X | Mdns Wides No Balls Wkts |
| 20 20 06 106 106 106 106 106 108 108 108 108 108 108 108 108 108 108 | 1 0000 | | | 2 5 Z 5 7 E |
| | MUNISH 0-1 m | 1 2 ··· ·· · · · · · · · · · · · · · · · | | |
| 27 0 07 107 108 108 | 3 3 3 3 3 3 3 3 3 3 3 3 3 3 3 3 3 3 3 | m 2-4 2-8 2-9 2-13 VA | 6 | 13 |
| 28 7 - 180 68 108 109 109 | Sander P. Charma 1-3 w | •• • • • • • • • • • • • • • • • • • | 3 | 8 |
| 70 110 | Love preet 0-8 0- | 3 0-10 0-19 | 4 | 17 |
| 31 71 111 | 5. Yalk win 2. | W. aff | 2.3 | 27 |
| 32 72 112 113 73 113 | 6. | 1. Otto | | q |
| 34 74 114 | 2 2 1 1 1 1 1 1 1 1 1 1 1 1 1 1 1 1 1 1 | * O.9 | 2 | |
| 35 78 115 | HITESH. 0-1 0- | 4 0-5 0 - 4 0-70 | 5 | 10 |
| 36 78 116 116 117 117 117 117 117 117 117 117 | | | | |
| 37 77 1117 38 78 118 | 9. | | · | |
| 39 79 119 | 1 A. ta | | | |
| 40 80 120 | Captains sign here agreeing to scores ———————————————————————————————————— | for coll | Totals | 89 |

| and the second s | ay interrupted at | North West Metropolitan Cricket Association | Ground Orma _o | PARK ONST | Age Groups O.D. |
|--|-------------------------------------|---|--|---|---|
| - Maria | ay Resumed at | 1st 2nd Innings of WEST MEADOWS | | Umpire(s) • | Round No. |
| loss Won by Stu | | Catches / Stumpings / | Scorer(s) | | Date 2 11/15 |
| No. No. No. | In Out Rego No. | TOUGH CASS | | How Out & Fielder SHAW CAUCHT BEHIND | Bowler Total |
| January Januar | 2. 5. MOS Score | 106 10 41 10 10 10 10 10 10 10 10 10 10 10 10 10 | ··· · · · · · · · · · · · · · · · · · | D'Cno2 | P.O'KANE 26 P.O'KANE 24 |
| 2 2 42 82 | 4 R. ASH | and the second of the second o | | · · · · · · · · · · · · · · · · · · · | P. SHELTON 1 |
| 4 2 1 44 84 | 5. P.BROA | to t o the control of the control of | | | P. O'KANI 1 |
| 5 19 45 85 | 6. S. AUE | | e en in de en | CANGHT & BOWLED F | |
| 6 1 24 46 86 7 1 25 47 87 | 7. c. Pou | | | | P. SHELTON 4 |
| 8 4 32 48 88 9 3 1-39 49 89 10 4 1-49 50 90 | L.SAWE | 20 12) | - | STEINMEYER | S. CHALMERS 3 |
| 11 3 1-53 51 91 | 5, Fole | 3EB 21 N | | | OUT 3 |
| 12 4 1-60 52 92 13 3 1-65 53 93 | 11. T. BOT | | | DNB | |
| 14 4 1-73 54 94 | Byes | Leg-Byes 511 7 Wides 111 11511 | | | |
| 15 3 1-75 55 95 16 5 1-80 56 96 | Fall of Wickets Batter Out | Batter Not Out & Score | , 50 | No Balls 1 1 | 7 |
| 17 3 7-86 57 97 | 1 tor 39 MUSCA 7 | FORSTER (1) 50 50 50 50 50 50 50 50 50 50 50 50 50 | 10 19 20 01 0 16 17 19 5 | 22 2 2 2 2 3 3 3 3 5 5 5 5 5 5 5 5 5 5 5 | 28 Batting 12-8 |
| 18 5 3 -8 9 58 98 19 3 4 -9 4 59 99 | | FORSTER (3) 169 170 171 172 173 174 175 176 177 178 179 180 181 182 183 184 185 | 130 103 192 198 13- 158 159 160 161 16: 186 187 188 189 19: | 107 109 109 170 170 170 170 170 170 170 170 170 170 | Innings 157 ec |
| 20 5 4-97 60 100 | 6 for 103 C. POLLARO | ALLEN (i) 253 254 255 256 257 258 259 260 261 262 263 264 265 266 267 268 269 260 261 262 263 264 265 266 267 268 269 | 214 215 - 216 217 218 242 243, 244 245 246 270 271 272 273 274 298 299 300 301 302 | 46 247 248 249 250 251 74 275 276 277 278 279 | 224 252 Wickets 9 157-64 |
| 21 3 4 - 98 61 101 22 5 6 - 103 62 102 | | AUBRICE TORYH (1) 336 336 339 340 341 342 343 344 345 346 347 348 349 350 351 352 353 353 353 353 353 353 353 353 353 | 326 327 328 329 330 354 355 356 357 358 382 383 384 385 386 | 30 331 332 333 334 335 58 359 360 361 362 363 | 308 Comp 364 Ret. |
| 23 1 6-109 63 103 | . 10 tor | 393 394 395 396 397 398 399 400 401 402 403 404 405 406 407 408 409 401 421 422 423 424 425 426 427 428 429 430 431 432 433 434 435 436 437 | 410 411 412 413 414 438 439 440 441 442 | 14 415 416 417 418 419 | 420 Time Lost 448 (Minutes) |
| 24 5 6 - 111 64 104 | Bowler | - Bowling Details By 1 2 3 4 5 6 7 8 9 10 11 12 13 14 | / Over - | S A A A A A A A A A A A A A A A A A A A | dns fides 5 Balls hrs |
| 25 1 6-113 65 105 26 5 7-114 66 106 | CHARLI & JACKSON | 1. 4 12 13 19 2) 22 | 15 16 17 | 18 19 20 0 18 19 720 7 | ≥ ≥ ≥ ≥ ∞ sii |
| 27 1 7 -115 67 107 | SHAR CHALMERS | 1-4-1 4 7 | | 6 | - 2 1 1 33 |
| 28 5 7~122 68 1 108 29 4 m 69 109 | BETON O'KH WE | 1-7 1-11 1-16 1-18 2-24 wm 2/25 | | 7 | 2 1 1 3 nr |
| 30 2 7-124 70 110 | LIAM FARRELL | で で と を は ・ | | | 10015 |
| 31 4 7-130 71 111 32 2 7-140 72 112 | 5. Q. SHELTON | ************************************** | | | A Mai |
| 33 4 7-144 73 113 | A. STEINMEYER | 5 118 110 3115 3117 4118 4125 | | | - 2 - 4 25 |
| 34 2 8 - 153 74 114 | 7. | 74 1 The Table 1 T | <u> </u> | | 1 4 |
| 35 6 9 - 157 75 115 | 8. | | 17. | | |
| 37 77 117 | 9. | | <u> </u> | | - · · · · · · · · · · · · · · · · · · · |
| 38 78 118 | | | | <u> </u> | |
| 40 80 120 | Captains sign here agreeing to scor | es | | Totals 35 | |
| | | | | Totals . 55 | 7 7 120 |

| e Club MYCE Club WESTMEADOWS | Play interrupted at | | Vest Metropolitan Cr | | Ground ORMOV | O PARK 6957 | Age Groups | |
|--|---------------------|--|---|---|---|--|--------------------------------------|-----------------|
| Won by | Stumps Score | Wicketkeeper | Catches | / Stumpings / | Scorer(s) | ompile(s) | Date 21/11 | 1/201 |
| | In Out Rego No. | D. WRIGHT | 111111111111111111111111111111111111111 | Runs as Scored | | How Out & Fielder | Bowler | Total 28 |
| North O Score | 2 | C. Jackson |) | | | C AVG HT | ASHEN | 0 |
| 1 1 1/3 41 81 2 2 1/4 42 82 | 3. | C. D'CRUZ | 11+2 | | | CAVAHIT | SAWBRIDGEWORTH | 8 |
| 1 1 1 | 4. | S-CHALARS | (ANE 141111164166) | | <u> </u> | C AVG HT | POLLARD | 33 |
| 3 1 1 4 43 83 4 2 1 7 44 84 | | SHAD S.CHALM | NERS 0 1 1 1 1 1 4 2 | +1 >> | | CAUGHT | 1 | 3 |
| 5 1 1/3 48 85 | 6. | PL. SHAW | 241 | | | CAUGHT | WILSON | 7 |
| 8 2 1/14 46 86 87 3 1/15 47 87 | . | P. SHELTON | | | | BOWLED | POLLARD | < |
| | 8. | A. STEINMEYER | S | 9 | | BOWLED | ASHEN | < |
| 88 89 10 2 2/2 % 50 90 | 9. | L. FARRELL | 4.61411 944 | 61111 - NOT | 00T - | NOT | OUT | 3 |
| 10 2 2/28 50 90 11 3 2/37 51 91 | | K. Cusack | >> | | | CAUGHT | W(WOW | |
| 12 2 2/49 h2 92 | 11 | C. Walker | No | FOUT- | | NOT OUT | + | 0 |
| 13 5 2/54 63 93 14 2 2/68 64 94 | | · | | | | | | |
| 15 5 2/69 55 95 | Byes 11 2 [| | Leg-Byes | Wides F1111 | | No Bails | | |
| 16 9 3/73 66 96 17 5 3/76 67 97 | Fall of Wickets | Batter Out Batter Not Out & Score KSON WRIGHT (1) | 2 2 2 2 3 2 3 2 3 3 3 3 3 3 3 3 3 3 3 3 | 2 10 11 12 13 14 15 20 20 20 AC AT 12 18 | 16 TT 18 19 20 2T 44 45 46 47 48 49 | - 27 25 24 25 26 26 56 54 55 56 56 56 | Total S Batting | 再 |
| 18 9 3/85 08 98 | 3 for 70 0 K | rane WRIGHT(3) | 86 86 87 28 80 90 91 92 443 144 145 146 117 148 119 129 141 142 143 144 145 146 147 146 169 170 171 172 173 174 175 176 197 198 199 200 201 202 203 204 | 94 95 86 97 98 98 124 125 126 127 149 150 151 152 153 154 156 | 108 104 107 108 109 105 128 129 130 131 107 105 118 129 159 160 161 | 180 197 198 199 140 14 184 185 196 197 138 196 184 185 186 186 186 | Total Extras | - 4 |
| 18 9 3/85 68 98 19 3 4/91 60 99 20 9 4/9 7 60 100 | 5 for 97 Si | HAW Chalmers (6) | 169 170 171 172 173 174 175 176 197 198 199 200 201 202 203 204 225 226 227 228 229 230 231 232 253 254 255 256 257 258 259 260 281 282 283 284 285 286 287 288 | 177 178 179 180 181 182 183 205 206 207 208 209 210 211 233 234 235 236 237 238 239 261 262 263 264 265 266 267 | 184 185 186 187 188 189 212 213 214 215 216 217 240 241 242 243 244 245 | 190 191 192 193 194 195 218 219 220 221 222 223 246 247 248 249 250 251 | 75 196 Total 79 280 Lost 99 280 Lost | 6 |
| 20 9 40 7 80 100 100 101 101 | 7 for 04 57 B | ELTAH Chalners (17) INMEYER Chalners (18) Imers FRORKELLAT | 309 310 311 312 313 314 315 316 | 289 290 291 292 293 294 295 | 268 269 270 271 272 273 296 297 298 299 300 301 324 325 326 327 328 329 352 353 354 355 356 357 380 381 382 383 384 385 | 274 275 276 277 278 279 | 9 280 Lost 7 308 Comp | 1 |
| 12 9 6/03 62 102 | 9 for 146 CUS | SAU 1908 RELL 29 1 39 | 337 338 339 340 341 342 343 344 365 366 367 368 369 370 371 372 393 394 395 396 397 398 399 400 421 422 423 424 425 426 427 428 | 345 346 347 348 349 350 351 373 374 375 376 377 378 379 401 402 403 404 405 406 407 429 430 434 432 433 434 435 | 324 325 326 327 328 329 352 353 354 355 356 357 380 381 382 383 384 385 408 409 410 411 412 413 436 437 438 439 440 441 | 302 303 304 305 306 307 330 331 332 333 334 335 358 359 360 361 362 363 386 387 388 389 390 391 414 415 416 417 418 419 442 443 444 445 446 447 | 9 420 Time Lost | |
| 103 104 104 104 104 104 104 104 104 104 104 | | | × | | ing Details By Over - | | (Minutes) | |
| 26 105 | 1. | wler 1 2 | 3 4 5 6 7 | 8 9 M70 11 12 | 13 14 15 16 | | Mdns Wides No Balli | |
| 106 106 106 107 107 107 107 107 107 107 107 107 107 | R. ASHEN | 1/2 1/2 | 1/2 2/6 2/12 2/2) 2/33 | 75 | | | 122 | _ [|
| 107 108 108 108 108 108 108 108 108 108 108 | 3. | UDEKNOZIH 6/1 0/2 | 0/9 1/11 1/11 1/26 1/110 | | 52 | | 701-1 |) 2 |
| 109 | M.WILSO | | 111W W24 W 4 1 1 W W 1 1 1 W 2 1 1 1 W 2 2 2 2 2 3 2 9 4 3 9 | 70 | 60 | 1 | 704-4 | 1 |
| 1 5 9/47 70 110 111 111 | M. FORSTE | M+ 64 441+0 | · · · · · · · · · · · · · · · · · · · | | | | | |
| Supplied Section 18 19 19 19 19 19 19 19 19 19 19 19 19 19 | s. Auen | 0/5 0/6 | 0/11 0/18 0/19 | | | | 501-C | 31 |
| 2 9 10/15/72 .112 3 4 9 4/15/74 .113 | ma, NIGRO | | | | | | | İ |
| 75 115 | S. FORBE | S. 1016 600 0/1 0/8 | | | | | 20 0 |) P |
| 76 116 77 117 117 117 117 117 117 117 11 | S. MUSCAT | i d | | | | | | |
| 8 78 118 | °C. POUAR | 21 264 | 14.2/18 2/20 2/21 | | | | 601-2 | 2 2 |
| 9 79 119 | | | | | | | | 7 11 |

Moonee Valley Sixth Eleven

Round 7

November 28, 2015

Away.

Moonee Valley def Burnside Springs – forfeit.

Home Club MOONES VALIGY North West Metropolitan Cricket Association Play interrupted at Ground ORMOND PARK Age Groups 6TH > Away Club STIAXTI LIONS 1st 2nd . Innings of MOONES VALLEY **対し** __Umpire(s) m.v. Toss Won by How Out & Fielder 4441 CHAMAIKA SILVA BOWLED M. SHARMA AJTHIN RICKIO M.SHARMA NADEGRA THUPPAHI RETIRED 100 MURLAY WALKEN BOWLED L.SINGH 18 KILIN J CUSACK CAUGHT L.SINGH 5 1 7 -26 PAUL HOBBS CAUGHT SOYTI. TANYA MCDONALD BOWLED SSHAPMA NANKIVEL SAMO STUMPED JOYTI CCY DE D'CHUZ BOWLED SSHARMA Meculiacy M.SHARMA EDDIE RUSSEL-CHARLIS Wides Att HT Att 2111 - 1 170 CHAN SIEVAG) R16-610 17 3 1/122 M. WALKER THUPPAHI (50) THUPPAHI (7) 25 97 4 for 122 K.CUSACK 195 205 233 261 289 317 345 373 401 214 242 270 298 326 354 382 410 155 151 171 20 54/154 MANKINETT SANDE W. DON YED (9) 2 5/155 D'CRUZ (18) MEDON ALD 10 for 195 Mc CULLOCH PUSSELL(0) 25 2 7/17S 26 4 7/180 MUNISH SHAKNA DOPTI 2 40 28 4 7/187 LOVERREET SINGH. 29 7/194 236 30 49/195 2 11 PANDIT RAJIV 0/23 0/30 0/45 0/51 0/62 Ò SANDEEP SINGH 10 | 13 VIKRAM SHARMA Captains sign here agreeing to scores Totals 30.5 9

MVCC Home Club North West Metropolitan Cricket Association Play interrupted at Ground amond PARK Age Groups SHATKI CONS Play Resumed at 1st__2nd__ Innings of SHATKI CIONS Umpire(s) Toss Won by MDDNK VALLY Date 5/12/15 Wicketkeeper P. Hanns In Out Rego No. How Out & Fielder 1464414246611461-77 CHICHT LACREST RIGGIS THUPPALL 11411411411 >> 570mp60 SANDERA SHAMMA 20 HOBBU SILVA Score Score 11416614144 121164144 58 Love Preet 0-10 Rajiv Pandit D'CHUZ RIGLIA 11441166641411 3 1 0-30 Viksam Sharma 41 4 2 0-40 Sandarp Singh 530-42 6 2 0-53 Jagmeet 7 3 0-61 Jaswinder. 8 2 0-68 9 30-76 Munish Sharma 10 9 1-81 Sandeep Thind 11 311-81 Gursharan Singh 12 9 1-84 13 3 1 - 85 14 9 1 - 89 Byes 414 Leg-Byes Wides 2 1 1 1 1 1 1 5 1 1 1 No Balls 15 32.98 16 9 3 . 98 Batter Not Out & Score 175 17 5 3-112 JACHEET. S. SHARM-SANDER STIMM tone ture! 129 129 207 235 263 291 319 347 375 403 431 18 4 3-118 160 178 206 234 262 290 318 346 374 402 430 182 210 238 266 294 322 350 378 406 434 202 209 237 265 293 321 349 377 405 433 19 3 3-119 211 239 267 295 323 351 379 407 435 213 241 269 297 325 353 381 409 437 205 233 261 289 317 345 373 401 429 214 242 270 298 326 354 382 410 438 212 240 268 296 324 352 380 408 436 215 243 271 299 327 355 383 411 231 232 259 260 287 288 315 316 343 344 371 372 399 400 427 428 20 4 3-138 100 21 6 3-147 22 9 3.151 62 23 6 3-174 103 - Bowling Details By Over -9 3-180 104 Wkts 25 8 3 - 194 105 0 26 MURRAY WALKER 0 26 7 3-205 14 10 45 114 114WI 85 107 O Jesse NANKIVELL SANDA 28 68 108 CHANAKA SILVA 28 29 109 2-6 0-21 30 110 0 21 NADELLA THOPPAHI 31 Ø 0 14 TANYA M'DONALO 32 72 112 33 73 113 conse b'cous 0 37 0 34 74 i 114 Ó KILIAN WSACK Ó 35 75 115 11 Lw. 76 116 0 EDDIE RUSSELL 0 14 ×W+... W.1 - *** 4 *** 2.11 9. ANTHONY RIGGIO 1-5 1-6 1-12 WM 2-16 2-22 118 119 80 120 Totals Captains sign here agreeing to scores

Home Club ASCOT VALE Ground FAIRRAIRN RESERVE 9 **North West Metropolitan Cricket Association** Play interrupted at Round No. 9 1st 2nd Innings of ASCOT VALLE Play Resumed at Toss Won by ASCOT VALLE Date 12/12/15 Wicketkeeper A. Comming 1. PARVEEN CP Singh)
2. n. mAEDER
66 77 In Out Rego No. (.1'(rn) 17 Score L. Famell 1 1 016 12/2/1/2/2/2/46/14 P. SHELTON 32 G. Singh Sunny 2 2 1 - 24 42 3 1 1-28 43 83 M. WATERS (Dirnz 21-35 44 Caught SHANEC P. Duyer Ø 5 1 1-35 45 2 1-45 46 A. míleod BowLED 13 7 1 1-53 221441212442411 T. KARTAL 37 8: 2 2-53 J. MAR ROUI CHALMERS 12/11/2 N. mclead প্ত A. SKI OTIS 13 3 2-82 Batter Out 141 Jastiv Allow (7) 21 178 206 234 262 290 318 346 374 402 430 Sunny (12) 179 179 207 235 263 291 319 347 375 403 431 128 156 184 212 240 268 296 324 352 380 408 436 162 180 208 236 264 292 320 348 376 404 432 Summy Parveen SURNY 162 M. Waters 1. Dwgaz G. Singer sunny (18) 175 203 231 259 287 315 343 371 399 427 176 204 232 260 288 316 344 372 400 428 177 205 233 261 289 317 345 373 401 429 A.MCLEOD (Ø) 6 for 93 A. MELEOD T. KARTAL (IS) J. MARROU! 23 7 6-122 - Bowling Details By Over 24 1 6-122 64 25 3 7-124 35 39 26 1 7-126 27 3 7-128 28 1 7-130 29 3 8-130 30 2 8-138 31 6 8-140 71 32 2 8-147 72 Ø Ø 33 6 8-150 113 34 4 8-158 74 13 35 **6 8-162** 75 116 i 117 119 Captains sign here agreeing to scores

| Home Club ASCOT VALE | Play interrupted at | North West Metropolitan Cricket Association Ground FAIRBAIRN RES. 9 | | os SIROLAMI |
|---|------------------------|---|--|------------------|
| Away Club MVCC | Play Resumed at | TST 2nd Innings of MOSNEE VALLEY Umpire(s | · . | |
| Toss Won by ASCOT VALE | Stumps Score | Wicketkeeper / Catches / Stumpings / Scorer(s) | Date 12 | 12/15 |
| | In Out Reg | | , Bowler | Total |
| | o , | No. Batter 1. D. PHILLIP'S Runs as Scored How Out & Fielder BOWLED. | M, WAT(| 3RS 18 |
| wher No. | wler Nc | 2 J. TROWELL 442141 21111111 >>> BOWLED | · | |
| Ó Má Score Ó Má Score Ó | m Score | 3 M. KING 1111112 112 >> 3000 W21) | | |
| 1 1 0/5 41 81 | | 4 L. FARRELL STUMPED | | |
| 2 Z 1 1 42 82 82 83 | | 2112111 | N. McLEOD | |
| 4 2 9 19 44 84 | | 2. 51.181-1.6123 | N. MCLEOU | 0 24 |
| 5 1 0/24 45 85 | | 6 P. SHECTON 2124 >> BOWLED | G. SINGH | 1 9 |
| 6 2 0/2 \$ 46 86 | | 7 C. D'CRUZ BOWLED | N. nata | |
| 7 1 0/33 47 87 | | | | |
| 8 2 1/38 48 88 | | 8 A. CUMMING RUN OUT | G 21 NRH | 2 |
| 9 5 1/44 49 89 | | BOWLED | C.SING1 | |
| 10 2 1/45 50 90 | | 10. G. McCullocy 1241 NOTOBT | The state of the s | 8 |
| 11 5 1/50 51 91 | | | • | ð |
| 12 6 153 52 92 13 5 157 53 93 | | M. TAYLOR MOT OUT | | |
| 14 6 1/60 54 94 | | 12. D. CUMMING 13. A. STEINMEYER | , | |
| 15 5 2/62 55 95 | Byes SIII \ | 4 Leg-Byes 9 No Balls 111111 | | |
| 16 6 2/64 56 96 | Fall of Wickets | Batter Out Batter Not Out & Score 1 2 3 4 8 9 10 11 12 13 14 15 18 17 18 19 20 21 22 23 24 28 20 | Total 28 Batting | 114 |
| 17 5 2/66 57 97 | 1 for 38 | D. PHILLIP'S 5. TROLOGIL(16) 87 56 50 60 81 62 85 60 87 70 71 72 78 74 75 76 70 80 81 82 82 83 80 80 87 88 80 90 91 92 93 90 90 100 101 102 103 104 105 106 107 100 100 100 100 100 100 100 100 100 | -88 84 Total | 19 |
| 18 6 2/41 58 98 | 3 for +2 | N.KING L-FARREWOS 141 142 143 144 145 146 147 148 149 150 151 152 153 154 155 156 157 158 159 160 161 163 163 164 165 166 167 | 39 140 Extras 167 168 Innings | 1/33 |
| 19 3 3/72 59 99 20 8 3/8 60 100 | 4 for 101 5 for 110 | C_D'Cld2 C_Udlmes \ 7. 253 254 255 256 257 258 259 260 261 262 263 264 265 266 267 268 269 270 271 272 273 274 275 276 277 278 278 278 278 278 278 278 278 278 | 195 196 Total 223 224 Wickets | |
| 20 8 3 8 60 100 | 6 for 114 7 for 119 | 281 282 283 284 285 286 287 288 289 290 291 292 293 294 295 296 297 298 299 300 301 302 303 304 305 306 3 | 251 252 Wickets 279 280 Lost 307 308 Comp | · // |
| 21 3 3/83 61 101 | 8 for 121 9 for 124 | $ \begin{array}{c ccccccccccccccccccccccccccccccccccc$ | 363 364 Ret. | |
| 22 8 3/91 62 102 23 3 3/97 63 103 | 10 for | (C.M.C.COCH.C) 393 394 395 396 397 398 399 400 401 402 403 404 405 406 407 408 409 410 411 412 413 414 415 416 417 418 42 421 422 423 424 425 426 427 428 429 430 431 432 433 434 435 436 437 438 439 440 441 442 443 444 445 446 445 | · · · · · · · · · · · · · · · · · · · | <u> </u> |
| 23 3 3/97 63 103 24 8 U/IGU 64 104 | | - Bowling Details By Over - | Overs Mdns Wides | No Balls Wkts |
| 25 3 5/11 65 105 | | Bowler 1 2 3 4 5 6 7 8 9 10 11 12 13 14 15 16 17 18 19 20 | | |
| 26 8 6/14 66 106 | JAST | 31R SINGH 0/5 0/6 0/11 0/17 | 400 | 1 0 17 |
| 24 | 2. MICHR | SIR SINGH 40 11 1/3 1/89 2/16 2/20 2/20 3/21 | 502 | 1 1 2 |
| 28 : X 3 /121 68 108 | 3 Cine P | AL SINGH 1/3 1/89 2/16 2/20 2/20 3/21 | 7100 | 032 |
| 29 3 8/124 69 109 30 8 8/124 70 110 31 3 0/114 71 111 32 8 0/130 72 112 | 400 | 1/1 1/3 1/89 2/16 2/20 2/20 3/21 | + | 3 3 2 |
| 30 B 8/124 70 110 | PAUL | | 100 | 001 |
| 31 3 0 111 | 5 JAR 11 | C KARTAL 0/6 0/11 0/15 VIZ VIQ | 506 | 1 1 19 |
| 32 6 1/30 72 112 | | | | .) |
| 33 6 9/130 73 113 | | MAROU, 0/3 0/6 0/8 0/13 0/13 0/13 | 1 1 1 1 1 1 | 1. 1 |
| 1 y 1 24 | - AND | REW MC(EON) | DM | B |
| 35 6 9/132 75 115 36 76 116 | 8. NATH | PAN MC (CO) 12.0 0.11 04x. 00. 1x.w. 1.0. 2.0 0/9 0/17 1/24 2/26 3/29 3/31 3/37 | | 3 3 37 |
| 37 77 117 | 9. | 0/9 0/17 1/24 2/26 3/29 3/31 3/34 | | - 337 |
| 38 78 118 | | | | |
| 39 79 119 | | | 35 3 9 | 6 8 12 |
| 40 80 120 | Captains sig | gn here agreeing to scoresTotals | ۱ د دد | 0 0 12 |

Moonee Valley Sixth Eleven

Round 10

December 19, 2015

Home.

Moonee Valley drew with Sunshine Heights – round called off due to extreme heat.

WEST MUDADONS Ground WEST MEADOWS RES **North West Metropolitan Cricket Association** SNK Age Groups_ AWAY Club_MOONEE VALLEY Innings of MOONES VALLEY Round No. WMCC 2016 In Out Rego No. How Out & Fielder 44611644411141441 11228 G. MCKEOWN ROGERS 56 bowled 402 11111 J. TROWELL bowled 12 BOSTIAS 444/661424 1111141641166641161211 >>> L. FARRELL 94 bowled GOVIAS 0/4 eaught S. CHALMERS 2 2 015 10 WILSON GREEN \$11112|| 0/9 P. SHELTON not out 4 2 0/16 142122 caught BIRD P. GOLDING 13 ALLEN 6 2 0/25 C. JACKSON not 7 5 0/28 D. CUMMING 8 2 0 /35 88 A. STEIN MEYER 950/49 89 10.6 0/52 10. 9. Mc CULLOCH ". N. TAYLOR 93 12. K. CUSACK 7011ai Byes | 4 | 1 Leg-Byes Wides No Balls 16 7 1/97 MCKEOWN (36)
FARRELL (41)
FARRELL (80)
SHELTON (2)
SHELTEN(8) 1 for 52 2 for 125 TROWELL 17 3 1/106 97 16 MCKEOWN 3 for 175 CHALMERS 4 for 190 FARRELL 232 260 288 316 344 372 400 428 217 245 273 301 329 357 385 413 441 220 248 276 304 332 360 388 416 444 203 231 259 287 315 343 371 399 427 221 249 277 305 333 361 389 417 219 247 275 303 331 359 387 415 215 243 271 299 327 355 383 411 439 GOLDING 5 for **20**9 236 264 292 320 348 376 404 432 241 269 297 325 353 381 409 437 240 268 296 324 352 380 408 234 262 290 318 346 374 402 430 238 266 294 322 350 378 406 434 237 265 293 321 349 377 405 433 239 267 295 323, 351 379 407 435 101 Ret. 22 # 1/122 102 23 2 2/127 103 /138 104 105 34 0/8 0/15 0/15 0/17 1/18 37 0/8 0/15 0/15 0/17 1/18 37 0/8 0/10 0/17 0/4 0/21 7 34 1/4 1/10 1/12 1/20 1/29 2/31 M. WILSON 23 106 C. ROGERS 1 2/153 107 **|175**| 68_| 108 K. GOVIAS 23 0 0 29 1 3/176 109 110 0/5 0/6 0/23 1/20 0/16 0/23 1/20 0/3 0/11 0/23 0/5 0/6 0/10 0/21 140 2011 666 11 0/21 190 31 1 3 111 S. ALEEN (5) 30 32 3 14/192 112 B. KOSTEOS Ó 0 23 0 113 34 9 4/206 114 D. WEBSTER (4) 021 115 M. FORSTER (7 0 11 00 116 117 0 34 00 A. NEGRO 0/12 0/34 119 0

| Home Club WEST MEADELS | Play interrupted at | North West Metropolitan Cricket Association Ground WEST | LEADOUS RES. Umpire(s) | Age Groups | 1 |
|--|---------------------|--|---|---|---------------|
| Toss Won by | Stumps Score | Wicketkeeper G, McKeown / Catches / Stumpings / Scorer(s) | | Date 16/ | 1/2016 |
| | | In Out Rego No. Batter 42 Runs as Scored | How Out & Fielder | Bowler | Total |
| 6 | ·· · | 4124421114122141164444) | Souto | FARRA | 58 |
| f No. | ler Nc | 2 POCERS 22442) | Bouled | SHELTON | 14 |
| Score O Score | Score | 3. NEBSTER 12411412116111116161611411466) | MOKEDUN STLIMPED | S. CHALMER | |
| 1 1 14 41 81 | | | | | 301 |
| 2 2 26 42 82 3 1 37 43 83 | | 4 BIRO (1)114146114) | Bowled STUMPLED | Chalmas | |
| 4 7 47 44 84 | | CREEP | 4 | Chalmbers | 25 |
| 5 1 50 45 85 | | 6. WISON 14644) | Cower | THERE | 7/2 22 |
| 6 2 6 46 86 | | 7. Mares | | , | |
| 7 68 47 87 | | NICIRO 8. DUEN 9. | | | |
| 8 3 7 7 48 88 9 4 1 /9 7 49 89 | | 9. | | | |
| 10 3 2/104 50 90 | | 10. | | | |
| 11 (2/11) 51 91 | | | | | 7 |
| 12 3 2/127 52 92 | , | 11. | | | |
| 13 5 3/104 53 93 | | 12. | | | |
| 14 3 3/189 54 94 15 4 3/189 55 95 | | Byes 2 Leg-Byes 1 Wides S (1) 1/5 1/ | No Balls \\ | | 3 |
| 16 7 \$ /163 56 96 | | Fall of Wickets Batter Out Batter Not Out & Score 1 2 3 4 5 0 7 8 9 40 11 12 13 14 15 18 17 18 19 20 21 | 22 23 24 25 26 4 50 81 52 53 54 | Total Batting | 198 |
| 17 5 3/174 57 97 | | 1 for 37 POCIECES COULDS (18) 57 58 59 60 07 68 63 64 65 68 67 68 60 70 74 72 76 76 77 78 100 100 100 100 100 100 100 100 100 10 | 79 79 60 81 82 106 407 108 100 110 4 134 105 106 127 100 1 | 83 84 Total 44 412 Extras 30 440 | 28 |
| 18 7 3/195 58 98 | | 3 for 127 ADD WYLLEY 141 142 143 144 145 146 147 178 149 150 151 152 153 154 155 150 167 159 160 161 | 162 163 164 165 166 1 190 104 192 193 104 1 218 210 220 224 272 2 | 168 Innings 196 Total 23 224 | 221 |
| 19 5 5/20/ 59 99 | l | 5 for 201 SKEEN WILSON (1) 225 226 227 228 229 230 231 232 233 234 235 236 237 238 239 240 241 242 243 244 245 250 250 250 250 250 250 250 250 250 25 | 246 247 248 249 250 2 | 51 252 Wickets | 6 |
| 19 5 5/20/ 59 99 20 8 5/213 60 100 21 5 6 /22 1 61 101 | | 221 WILSON 253 254 255 256 257 258 259 260 261 262 263 264 265 266 267 268 269 270 271 272 273 274 275 | 330 331 332 333 334 3 358 359 360 361 362 3 386 387 388 389 390 3 | 79 280 Lost 07 308 35 336 Comp 63 364 Ret. | |
| 22 62 102 | | 421 422 423 424 425 426 427 428 429 430 431 432 433 434 435 436 437 438 439 440 441 | 414 415 416 417 418 4 | 91 392 ——————————————————————————————————— | |
| 23 63 103 | | - Bowling Details By Over - | | Is salls | w w |
| 24 64 104 | | Bowler 1 2 3 4 5 6 7 8 9 10 11 12 13 14 15 16 | 17 18 19 20 | Overs Mdns Wides No Ball | |
| 25 65 105 | | 1 C. JACKSON 241 4002 W. 22 W | | 40 511 0 | * 0 35 |
| 26 66 106 27 67 107 | | 2 P. SHELTON 244 1X0 131 | | 30 | 1 33 |
| . 28 68 108 | | 2. P. SHELTON 2.44 XO (41) 3. L. FARRELL 4. A. STEINMEYER 4. A. STEINMEYER 5. S. CHALMERS 1/4 1/23 -29 4-37 | | 4011 | 1 33 |
| 29 69 109 |) | 4 0 (1-15 1-25) (1-15 1-25) | | į V | |
| 30 70 110 | - | A. STEINMEYER 425 | | 10 | D 20 |
| 31 71 111 32 72 112 | h | 5. S. CHALMERS 1/2 1/23 1-29 4-37 | | 5 0 | 4 36 |
| 33 73 113 | | Bowler 1 2 3 4 5 6 7 8 9 10 11 12 13 14 15 16 1 C . JACKSON 2 2 4 4 1 2 1 1 1 1 1 1 1 1 1 1 1 1 1 1 | | 10 | 0 14 |
| 34 74 114 | | 6. K. CYSACK (IV. 0-14) 7. J. TRONELL (110 016) ** 8. M. TAYLOR (120 016) ** 120 016 017 | | 20 | 0 35 |
| 35 75 115 | 3 | 3. 1RODELL 0-44 0-35 | | | |
| 36 76 116 | | B 7A4LOR 12 | | 10 | 0 12 |
| 37 77 117 | | 9. N | | | 918 |
| 38 78 118 39 79 119 | | | | | 3 |
| 40 80 120 | | Captains sign here agreeing to scores | Totals | 21)0 (| 218 |
| 1 | - | | | <u> </u> | |

| Home Club SHAKTI LIONS Play interrupted Away Club MVCC Play Resumed | Ground 80 4 Ce | EST, AVONDALE Age Groups SUR HEICHST |
|--|--|--|
| Toss Won by SHARTT CIONS Stumps Score | Wicketheener P. Ho AAS | Umpire(s) Round No. 1 |
| Stumps Score Stumps Score Stump | In Out Rego No. Batter Shashi Shashi Sandeeb Thind Jazziyyiii wt Seepale Willing 12221212 Wilaram Wila | How Out & Fielder Bowler Total Roulled Shelton 9 23/1 Rowled Chalmers 16 37/2 Bowled EISMONTAS 45 16/3 ecite Sub (Mate) & P. SHELTON 26 123/4 TAT CH-(CHALLES) COONBY 75 ENGLY Allan FRANCE 8 ROWLED COMBE 7. 196/6 Costee Grahame COMBE 3 206/7 Cottee Grahame CHALMERS 5 236/8 Crahame CHALMERS 5 236/8 |
| 12 3 2/68 52 92 13 4 2/70 53 93 14 3 2/73 54 94 15 9 2/80 55 95 16 5 2/87 56 96 17 4 2/89 57 97 18 5 2/103 58 98 19 1 2/105 59 99 20 5 3/120 60 100 21 1 4/123 61 101 22 8 4/126 62 102 23 1 4/130 63 103 | 11. GORA 2 Nof off 12. | No Balls |
| 24 \$ \ \ \ \ \ \ \ \ \ \ \ \ \ \ \ \ \ | Bowler | 17 18 19 20 $\frac{\text{Supp}}{\text{Noo}}$ $\frac{\text{Supp}}{Noo$ |

Home Club SHATKI CONS Play interrupted at **North West Metropolitan Cricket Association** Ground Doyle ST AVON DIEHERATS Umpire(s) Age Groups Away Club MVCC Play Resumed at 1st_2nd_ Innings of MVCC GALS Round No. 12 Toss Won by State Stumps Score Date 23/1/2016 In Out Rego No. How Out & Fielder 2.P. SHECTON M. SHARMA CAUCHT 121 >> 1 7.9. EISMONTAS JACMEET Score 1422124 >> 3. S. CHALMERS S. SHARMA 1 1 0-3 L. FARREU CAUGHT BEHIND M. SHARMA 3 1 1-8 5. P.HOBBS Bowles 4 2 1-12 JAGMETT' E.COOMBE 9 Vikran A. CYMMING D. CYMMING G. McCULLOCH N. TAYLOR 2-18 lang Lt Bowleel SHASHI 7 1 2-20 8 2 2-24 SIMISMI 0 9 1 3-26 Vikram. 10 2 4-30 11 5 4-31 Vihran 11. R. COONEY 12 4 4-37 NOT OUT 13 5 4-38 93 12. N. WOLLAND (sub) 14 4 4-40 Byes 11 L 15 5 4-42 55 Leg-Byes 95 16 4 5 46 Fall of Wickets 68 96 124 152 180 208 236 264 292 320 348 376 404 432 14 45
42 48
70 71
98 99
126 127
154 155
182 183
210 211
238 239
266 267
294 295
322 323
350 351
378 379
406 407
434 435 38 SHELTON EISMONTAS(3) 57
EISMONTAS CHALMERS(S) 113
FARREZ L CHALMERS(9) 141
HOBBS CHALMERS(9) 169
CHAMMES HOGBS COMME(1) 225
Comming (A) Coombe (0') 225
II ") (D) Coombe (0') 309
Coombe Coombe (0') 337
Taylor Michigh 365
Taylor Michigh (0) 393
Mc Wiloch Coorey (0) 421 66 94 122 150 178 206 234 262 290 318 346 374 402 430 67 95 123 151 179 207 235 263 291 319 347 375 403 431 SHELTON ¹⁷ 5 **Q** 47 63 91 119 147 175 203 231 259 287 315 343 371 399 427 64 92 120 148 176 204 232 260 288 316 344 372 400 428 89 117 145 173 201 229 257 285 313 341 369 397 425 90 118 146 174 202 230 258 286 314 342 370 398 426 19 7 5/48 Total 20 8 5/50 21 \$ 5/50 22 8 5/51 Milwhork (0) Cooney (0) 23 7 7/51 103 24 8 8/53 - Bowling Details By Over -MUNISH SHARMA 0/2 1/3 1/7 1/8 2/10

SAGMEET 0/4 0/7 1-9 1-13 1-17 Wkts 25 7 8/54 13 105 26 8 9/58 2 6 27 7 9/60 SHAKI-2 17 28 8 10/62 108 BAJIV 109 CANDEEP SINGH 0/6 0/8 1/2 ... SANDEEP SHARMA 0/1 0/2 1/4 1/8 70 0 12 32 4 112 8 33 73 DEEPAK 1 34 74 SHASHI 35 2 36 76 116 3 37 77 117 LORA 38 78 118 79 119 Hafir Tumal 9 120 Captains sign here agreeing to scores

| Home Club MVCC Play interrupted at Away Club BURNSING SPRINGS ay Resumed at | | est Metropolitan Cric | cket Association ⊂ ℰ ^{≁∿} ∽ | Ground ORMON | A PARK EAST NI Umpire(s) | Age Groups | SNR 1 |
|---|---|--|---|---|---|--|----------------|
| Toss Won by MVCC Stumps Score | Wicketkeeper | / Catches | /Stumpings/ | Scorer(s) | Ompile(s) | Date 35/ | 1/16 |
| In Out Rego No | 2 P. SHEUTON | 112 | Runs as Scored | | How Out & Fielder | Bowler DIX & N | Total |
| O Over No. Bowler No. Score Score Score Score Score No. | J. TROWELL | 14111411141 | | | CAUGHT | TEMPALLE | 20 |
| 1 1 0/1 41 81 2 2 0/3 42 82 | 4 M. CUMBO | 411141114121 | | | BOWLED | BULMER J. CREA | 18 |
| 3 1 0/8 43 83 4 2 0/8 44 84 | 5. S. CHALMERS 6. J. Mc DONALD | | | | CAUGHT + BOWLED | CRE4 | 1 |
| 5 0/q 45 85 86 7 1 1 46 86 87 87 87 87 87 87 8 | P. MAYLOR | <u>'</u> | | | CHUGHT Stumped | OAKLEY CRAR | 0 2 |
| 7 | * J. CEE * S.RAYMENT | 22 » 4 11121142 » | | | CAUGHT STUMPED | OHALEY | 4 |
| 10 8 1/26 50 90 11 3 1/2 9 51 91 | 10. E. COOMBE | 1113 | | | | BORG | タ 2 |
| 12 8 1/8 2 52 92 13 3 1/34 53 93 | 11. A. STEINMEYER 12. D. CUMMING | 4141 | | | 4107-007 | | 10 |
| 14 8 1/3 6 54 94 Byes 7 1 15 3 1/94 55 95 | 13. G. BLOOM | Leg-Byes | Wides William | 5 | No Balls | | |
| 16 \$ \frac{1}{4} \cong 56 96 \text{Fall of Wickets.} \\ 17 \frac{1}{3} \frac{1}{4} \cong 57 97 \text{1 for } \frac{1}{2} \\ 18 \frac{8}{3} \sqrt{5} 58 98 \text{3 for } \frac{4}{5} \text{3 for } \frac{4}{5} \text{3 for } \frac{4}{5} \text{3 for } \frac{4}{5} \text{5 for } \frac{5}{5} \text{5 for } \text{5 for } \text{5 for } \text{5 for } 5 fo | Batter Out Batter Not Out & Score SHELTON TROWBLL(1) FARRELL TROWBLL(1) TROWBLL CUMBO (0) CHALMERS CUMBO (7) BY TAYLOR CUMBO (17) LEE CUMBO (18) COMBE CAMENT (3) RATMENT STEMMERS (10) | 37 37 38 38 39 340 341 342 343 344 355 366 367 368 369 370 371 372 373 38 394 395 396 397 398 399 400 21 422 423 424 425 426 427 428 | 10 | 185 186 187 188 189 190 213 214 215 216 217 245 244 245 244 245 244 246 242 243 242 245 244 269 270 271 272 273 274 297 298 299 300 301 302 328 329 333 353 354 355 356 357 356 357 356 361 362 383 384 385 386 409 410 411 412 413 414 447 447 447 444 | 2 2 2 2 2 2 2 3 3 3 3 3 3 3 3 3 3 3 3 3 | 84 Total 112 Extras 140 Ennings 196 Total | 7 108 10 |
| 24 6 7/81 64 104 25 7 8 81 65 105 1. A. BORG | | 3 4 5 6 7 | - Bowling I | Details By Over - 14 15 16 17 | 18 19 20 | Wides No Ball | Wkts |
| 27 7 8 KA 67 107 2. J. D/X 6 28 1 8 85 68 108 3. S. TEM, 29 7 8/87 69 109 | 0/2 0/2 PAU = | 1/6 1/6 1/5 26 2 2 2 2 2 2 2 2 2 2 2 2 2 2 2 2 2 2 | | | 5 | 5 1 | 1 15 |
| 30 1 9/87 70 110 4. S. NUG 31 7 9/90 71 111 5. J. VEL | YEN | 0/5 0/ic 4/i2 | | | | | |
| 32 1 9 /94 72 112 33 5 9 /100 73 113 6. L. OAK | (LEY 112.2 | 2 100 2 /11 | | | 2 | 10 | 17 |
| 34 2 9/107 74 114 7. J. CR. 35 5 10/108 75 115 8. C. BU | 1/2 2/7 10 10 X 2/10 1/3 2/10 1/4 1/41 | 0.4 X 0 01 40 | | | | 7 1 | 3 30 |
| 36 76 116 C 37 37 38 78 118 9. | 0/6 0/9 | 0/13 1/15 1/20 | | | 5 | 6 | 1 20 |
| . 39. 79. 119 | ere agreeing to scores | | | | Totals 3 | 5 6 | 10 106 |

Home Club MVCC Ground DRMOND PARK EAST North West Metropolitan Cricket Association Age Groups AWAY Club BURNSIBE SPRINGS 1st 2nd Innings of BURN 5106 STRIPCS Wicketkeeper JOAD LEG Toss Won by In Out Rego No. Batter How Out & Fielder S. TEMPALE BOWLED S.CHALMERS 121161166121 CAUGHT BEHIND E. COOMBE
CAUGHT
PAT TAYLOR E. COOMBE Bowler 2. J. CREA Bowler Over Score Score Score S. NGUYEN L. OAKLEY 2 2 0/2 ALEX STEINMORE E. COOMBE 82 3 1 0 16 J. CARGAN S. CHALMERS BOWLED 420/9 Cayo W From 6. DUM. VELLA 620/16 A. Borg 20 G.Bloom 7 5 0/18 3. VELLA J. DIXON 10 4 1/28 90 C. BULNER Cayalt 5 1/41 12 4 1/44 13 6 3/45 Wides. Leg-Byes No Balls 65158 90 16 4 5/59 Fall of Wickets TEMPALE (12) CREA (13)
MICCEA (29) NGUYEN (0)
OAKLEY (0) NGUYEN (0)
CARCAN (9) NGUYEN (0)
NGUYEN (4) M. VELLA (0) 126 127 154 155 182 183 210 211 238 239 266 267 294 295 322 323 350 351 378 379 406 407 434 435 100 128 156 184 212 240 268 296 324 352 380 408 436 118 146 174 202 230 258 286 314 342 370 398 426 117 145 173 201 229 257 285 313 341 369 397 425 114 142 170 198 226 254 282 310 338 366 394 422 94 92 199 199 199 120 147 148 175 176 293 204 231 232 259 260 287 288 315 316 343 344 371 371 372 399 408 427 428 65/63 8 102 130 158 186 214 242 270 298 326 354 382 410 438 108 136 164 192 220 248 276 304 332 360 388 416 444 121 122 123 124 125 149 150 151 152 153 177 178 179 180 181 205 206 207 208 209 233 234 235 236 237 261 262 268 264 265 289 290 291 292 293 317 318 319 326 321 345 346 347 348 349 373 374 375 376 378 401 402 439 434 343 106 134 162 190 218 246 274 302 330 358 386 414 442 104 132 160 188 216 244 272 300 328 356 384 412 440 107 135 163 191 219 247 275 303 331 359 387 415 443 115 143 171 199 227 255 283 311 339 367 395 423 116 144 172 200 228 256 284 312 340 368 396 424 18 35 170 Innings OF 4 for 53 5 for 57 6 for 8 Borg (20) M. Vella (0)
J. Dron(2) J. Vella (4)
C. Bulner (1) J. Vella (8) 20 3 5/73 Lost 100 22 3 6/85 ., 103 No Balls 11 12 12 - Bowling Details By Over -24 3 7/89 Overs Wkts 104 1 2 3 4 5 6

4 24

M 0/4 M 1-4 2-7 3-8

0/2 0/5 0/12

0/7 0/8 0/12 0/16

0/6 1/2 1/10 2/18 2/19

0/2 0/5 0/18 M

0/2 0/5 0/18 M 53 105 3 2 26 \$ 8/97 106 P. SHELTON 3 107 68 108 109 29 69 S. CALALMERS 5 0 2 110 111 J. Mc DONALD 72 112 E. COOMBE Ź 3 0 33 73 113 34 35 75 115 20 110 36 116 37 117 77 38 118 ա, 39 հ 119 9/9 Totals(26.5) 40 Captains sign here agreeing to scores

Ground DRMOND PARK EAST mucc **North West Metropolitan Cricket Association** SNIR Age Groups WESTMEANERS MUCC Gras 1st___2nd___ Innings of Play Resumed at Nュー Umpire(s) Round No. Date 6/2/2016 MYCC In Out Rego No How Out & Fielder Bowler J. TROWELL SMUSCAT BOWLED 01 L. SHAW @ RUGERS BOWLED 411411124411 CAUGHT L. FARRELL 0/0 S. CHALMERS GO TANZUM 2 CAUGHT 2 2 0/5 A. STEINMEYER 3 1 0/5 C. ROGERS 00 LBW 20/6 446166141416441421614 11 C. JACKSON 89 NOT OUT 10/4 1111146141114 P. SHELTON NOT out 6 7 0/12 7 1 0/37 C. D'CRUZ 8 3 1/45 94 3/45 K. CUSA CK 10 3 4/46 G. Mc C ULLOCH 11 9. 4/47 D. CUMMING 12 3 4/52 12. E. COOMBE 13 4. 4/56 13.8 RAYMENT 14 3 4/58 Leg-Byes 🕴 154.4/59 82 16 (4/6) 17 4 4/68 18 (4/93 JACKSON (16) 19 6 4/88 FARRELL 5 21 \$ 3/96 101 22 3 5/105 102 5/106 103 104 3/109 5/120 105 2/0 0/0 0/8 0/23 0/27 0/5 0/6 0/14 0/14 0/20 1/8 2/0 2/4 2/16 2/25 2/0 2/0 2/4 2/16 2/25 2/0 2/0 2/4 2/16 2/25 2/0 2/0 2/10 2/4 2/16 2/25 1/4 2/5 2/10 6viy 14 2/6 2/25 14 2/5 2/10 M. WILSO N 26 **3** 5/133 R. ASHEN 107 0 28 2 5/139 C.ROGERS 109 S. MUSCAT 5/151 110 31 8 5/167 P. BROADBENT 5/174 J. BURR 33 5 5/188 0/2 0/2 0/6 0/6 0/4 0/4 0/27 34 2 8/199 D. CASEY 35 7 S/196 75 B. KOSTEAS 116 117 A. NIGRO 78 118 Totals 35 4 5 Captains sign here agreeing to score

| Home Club MVCC Away Club WESTMEADOWS | Play interrupted at | | | North 1 | Wes' | t Metropol | litan Cric | ket As: | sociation ಬಽ | Grc | ormon bnuc | W PARK EAST Umpire(s) | s) Round No. | 14 |
|---|---------------------|---|---|--|---|---|--|--|--|--|--|---|---|--|
| Toss Won by MUDNER VALLEY | Stumps Score | | نے Wicketkeeper | J. TROWELL | | | Catches | | Stumpings/ | /Scr | corer(s) | | Date | 5/2/2016 |
| | | In Out Rego No. | | Batter | | - Charles and | | Runs | s as Scored | | | How Out & Fielder | 4 Bowler | Total |
| ź ć | 2 | , | 1. J. BIRT | - D | 4 | 644) | 3 | 1 | | | | BOWLED | S. CHAUM | ners 14 |
| No. | er No | | 2 D -CASE | | | mujzizi \ | <u> </u> | | | | | CANCHT BEHIN | | |
| O Score O M Score O | Score | 1 | | | 1. | 1 } | <u>//</u> | · | | | | | İ | |
| 1 2 11 41 81 | | | 3. M. BEKNE | CENSLEIGH | | | | - - | | | | BOWLED | S. CHALMES | 10 4 1 |
| 2 1 1/16 42 82 | | | J. BUTL | ER | | +4 >> | | | 2 | <u> </u> | | BOWED | S-CHALMERS | i |
| 3 2 1/21 43 83 | | | 5.5-MUSC | | 1 | 166614 | | 1. | | +vant | | CAUGHT (Grahame | DC-THEKS | 24 Ju |
| 4 1 2/26 44 84 | | | 6. A-NIGR | | | | | | | | SASSISTED ? | | 007 | 501 |
| 5 2 2/31 45 85 6 1 3/31 46 86 | | | _ | | | 411414 | | | | | 3 L'Shaw' | CHUCH DE' | 2) | |
| 6 1 3134 46 86 7 2 3137 47 87 | | | J.BUR | -R | | | | ₩ | 12 | | | Caugh (CLY DE | Sackson | 17 |
| 8 4 3 4 4 8 88 | | i | 8. C. Rohi | ners | | 2 | | | 65TMENOUN | | | Caught Justin | È. Coonbe | 3 |
| 9 6 3151 49 89 | | , | 9. M. WIL | | E | <u> 516411142664</u> | izitmittin) | <i>></i> | 700 | | | Bowled | C. D'Croz | |
| 10 4 3 58 50 90 | | | | | F | 6146144441161 | | <u></u> | | | | Du us | | |
| 11 6 3 62 51 91 | | | 10. R. ASH | | | 4242 | :: | | | ~~~ | £ | : | 700 TON | 37 |
| 12 1 3/64 52 92 | ļ | | 11. P. BROF | ADBENI | 1150,195 | | | | | | | _ | NOT OUT | 13 |
| 13 6 4/67 53 93 | | | 12. | | - | | The state of the s | | | | | | | |
| 14) 5/69 54 94 | | Byes HILL | | | 5 | Leg-Byes | Ì | | Wides 111 | 1 | 3 | No Balls 1111([1]] | | 9 |
| 15 6 6/70 55 95 16 16 73 56 96 | | Fall of Wickets | Batter Out/ Ba | Batter Not Out & Score | | -2-3-4-5 | | | 13 14 | -15 -16 1 7 - | 10 19 20 21 | 29 22 24 25 28 | Total | 191 |
| 17 7 7/84 57 97 | <u> </u> | 1 for: 1/6 | 1 BIRD E | D. CASEY(2) | 29 | 50 37 32 38 86 59 60 01 | -62 63 64 63 64 | 37 38 30 65 66 97 | 68 68 70 70 77 98 | 43 44 45 47 74 72 78 7 | 75 76 7/ 102 104 105 | 50 51 52 53 54 78 79 90 91 92 | 55 56 Batting 88 24 Total | 17 |
| 18 1 7/92 58 98 | | 3 for 33 3 | BEDLENSLEICH D BUTLER D | D LASEY (7) | | 98 97 88 80 414 115 116 187 142 123 124 145 | 118 119 119 119 119 119 119 119 119 119 | 121 422 130 140 160 191 | 96 97 98 1 9 124 125 126 1 1 152 153 154 + | - 99 - 100 - 101 - 102 - 127 - 128 - 129 - 130 - 155 - 156 - 157 - 156 | 92 103 104 195 1 30 131 132 133 1 50 159 160 161 1 | 198 197 198 1 99 119 1 134 139 136 12 7 139 1 3 162 168 16 166 166 1 | 130 140 Extras 167 168 Innings | |
| 19 7 7/44 59 99 | | 4 for 67 5 | MUSCAT D | D. CASEY (13) A. NIGRO (13) | 1 09 1 1 07 4 225 2 | 170 174 172 173 198 19 9 2 <u>90 2</u> 01 226 227 228 229 | 174 175 176 202 204 230 231 232 | 177 178 170 205 209 207 233 234 235 | 0 18<u>0 1</u>5 1 18/2 18 | 183 194 195 186 231 212 213 214 239 240 241 243 | 6 197 198 199 1 14 215 216 217 1 42 243 244 245 | 190 191 192 193 194 19 218 219 220 221 222 22 246 247 248 249 250 25 | 198 196 Total 223 224 Wickets | 200 |
| 20 3 7/95 60 100 | 1 | 6 for 6 Q A | Niaro i | Bury (a) | 253 2 253 2 281 2 309 3 | 254 255 256 257 282 283 284 285 310 311 312 313 | 258 259 260 | 233 234 235 261 262 263 289 290 291 317 318 319 | 3 264 265 266 20 1 292 293 294 29 9 320 321 322 33 | 267 268 269 270 295 296 297 298 323 324 325 326 | 270 271 272 273 2 298 299 300 301 3 226 327 328 329 3 | 274 275 276 277 278 27 302 303 304 305 306 30 330 331 332 333 334 33 | 279 280 Lost 307 308 Comp | |
| 21 7 7/112 61 101 | | 8 for 140 | Cogers 1 Burn a | Burr (1) wilson (44) Ashen (35) | 337 3 365 3 | 310 311 312 313 338 339 340 341 366 367 368 369 394 395 396 397 422 423 424 425 | 342 343 344 370 371 372 | 345 346 347 373 374 375 | 7 348 349 350 3 | 267 268 269 277 295 296 297 298 323 324 325 326 351 352 353 354 407 408 409 410 435 436 437 438 | 770 271 272 273 2 198 299 300 301 3 126 327 328 329 3 154 355 356 357 3 182 383 384 385 3 110 411 412 413 4 | 190 191 192 193 194 19 218 219 220 221 222 22 246 247 248 249 250 25 274 275 276 277 278 27 302 303 304 305 306 30 330 331 332 333 334 33 358 359 360 361 362 363 386 387 388 389 390 38 414 415 416 417 418 44 | 335 336 Comp 363 364 Ret. 391 392 Time Lost | Annual and the section and the |
| 22 3 7/134 62 102 | | 9 for iq1 4. | hilson 1 | 4shen (3)/ | 393 3 421 / | 394 395 396 397 422 423 424 425 | 398 399 400 426 427 428 | 401 402 403 429 430 431 | | 407 408 409 410 435 436 437 438 | 10 411 412 413 4 138 439 440 441 4 | 414 415 416 417 418 41 442 443 444 445 446 44 | 419 420 Time Lost 447 448 (Minutes) | |
| 23 6 8/140 63 103 | | *************************************** | | | | | | | | Bowling Details By C | Over - | | ns ns . | No Balls Wkts Runs |
| 24 2 8/143 64 104 | | | Bowler | | 2 3 | 3 4 5 | 6 7 | · · · · · · · · · · · · · · · · · · · | 10 11 12 | 2 13 14 | 15 16 17 | 17 18 19 20 | | No Be Wkts Runs |
| 25 6 9/152 65 105 106 26 2 8/163 66 106 | | 15 CHAR | MERS | 1/5 2 | 110 3' | 112 3/14 4/15 | 4/18 4/25 | | | | | | 7 0 4 | 4 4 26 |
| 27 6 8/164 67 107 | (OPEXED) | 2. L. FAR | OFII. | 1.6 | 1.4 1.4 | 12 3/14 4/15 | 60, 1 | | | | | | 701 | 0 40 |
| 28 2 8/167 68 108 | | 2 | | 1) 11 5000 64 0 6 6 1 2 | 6 L | .1 23 26 | 37 HO | | | | | | | |
| 29 5 8/181 69 109 | | P. SHEL | ,TON | 1 2 | 13 | | , <u> </u> | | | 1 | | | 201 | 0 23 |
| 30 9 3/191 70 110 | | A. STEIN | JMEYER_ | 6, 1, | 9 | | 1 | | | | | | 2 0 | 0 19 |
| 31 5 9/193 71 111 | | 5. C. D' CAU | | 21040 X 4 4 H | 101640 | · · · · · · · · · · · · · · · · · · · | | | | | | | 3 0 1 1 | 1 1 28 |
| 32 9 9/195 72 112 | | 6. | | 14 1 | 115 1/ | /28 | *16* **4** | 1 | 9 | My | | | | |
| 33 5 9 208 73 113 | <u> </u> | C. JAC | K502 | 2_ 6 | کلتا ما | 19 <i>211</i> 0 9 116 | 3/25 3/26 | | | M | | | 7 0 | 2 26 |
| 34 74 114 35 75 115 | | 7 E. 600 | nbe | 0 00 × 1 · · · · · · · · · · · · · · · · · · | 112 17 | 11 | | | | | | | 30 4 | 4 1 30 |
| 35 75 115 36 76 116 | | 8. | | | 17 | 26 | | - | | | | | | |
| 37 77 116 | | 9 | | Ø 411 o # | # [50 | | | | | | | | | |
| 38 78 118 | | L. Shau | N | • † | 11 | | | | | | | | 2001 | 1011 |
| 39 79 119 | | | NOTE OF THE PARTY | | | | | | | | | | | |
| 40 80 120 | 1 | Captains sign he | ere agreeing to score | res | ··· bost ··· too to protect or the | * · | BU JANUAR | and task had MacMarket pages are pages as | | 10070011100011100111001110011100111001 | | Totals | 33 6 | 8 203 |

| Home Club MVCC Play interru Away Club ASCOT VALE Play Resur | | Vest Metropolitan Cricket Association | Ground ORMOND PARK EAST | Age Groups SNC |
|--|---|--|---|---------------------------------------|
| Away Club ASCOT VATE Play Resur Toss Won by MVCC Stumps Sc | | 1st 2nd Innings of MVCC C*-S | <u> </u> | |
| | In Out Rego No. Batter | | Scorer(s) How Out & Fielder | Date 13 2 16 Bowler Total |
| <u>o</u> <u>o</u> o | 1. S. Mc KEDON | 144211641466) 6 14444 2 4 14 62 | · // // // // // // // // // // // // // | W. COMPOR 95 |
| ver No owler No owler No owler No | 2 L. SHAW | 216444441116444414116441141 | 14142>> Bowled | P. Dwger 97 |
| O M Score O M Score O M Score | 3. J. TROWELL | 41>> | | T KARTOL OS |
| 2 2 42 42 82 | 4 L. FARRELL | | Bowws | 7. KARTAL 01 |
| 3 1 0/26 43 83 4 2 0/38 44 84 | 5. C. JACKSON | \$11 11(Z1) | BowLED | T. KARTAZ 8 |
| 5 1 9/43 45 85 | 6 S. CHALMERS | 4) | CAUGHT | P.Dugar 4 |
| 6 2 949 46 86 | 7. P. SHELTON | H22111417) | (Mirza) Caught | And eas 14 |
| 7 3 9 56 47 87 88 | 8. C. POLLOCK | | LBW | T. KARTAL O |
| 9 3 0/82 49 89 | . C. D'CRU2 | 247 | Caught | max Roul 6 |
| 10 4 0 4 50 90 11 3 0 100 51 91 | 10. R. COONEY | | & NOT OU | . |
| 12 4 9/11 52 92 | 11. O, CUMMING | | Not ou | 11. |
| 13 2 9 123 53 93 | 12. G. McCULLOCH | | | |
| 14 5 9 13 54 94 15 2 0 153 55 95 | Byes 1 | Leg-Byes Wides LHT (| No Balls 1 | 2 |
| 16 5 0/1 #2 56 96 | Falf of Wickets Better Out Batter Not Out & Score | 20 30 01 32 33 34 25 36 37 36 39 40 40 40 40 40 40 40 40 40 40 40 40 40 | 0 17 18 18 20 21 22 22 24 26 26 2 4 45 46 47 48 40 50 54 52 53 54 5 | Total Batting 234 |
| 17 2 1/187 57 97 18 5 2/189 58 98 | 3 or 189 LEARSELL (STAW (81) | 53 85 87 68 69 90 64 65 66 67 68 60 70 71 7 63 85 87 68 69 90 64 92 93 94 95 98 97 98 97 18 98 10 13 114 115 116 117 118 119 120 121 122 123 124 125 126 127 127 127 128 129 124 125 126 127 127 128 129 124 125 126 127 127 128 129 124 125 126 127 128 129 129 129 129 129 129 129 129 129 129 | 2 73 74 75 76 77 78 79 88 84 82 5 6 191 102 103 104 105 107 103 100 110 110 110 110 110 110 110 110 | 13 Extras 13 |
| 19 6 3/190 59 99 | 4 for 201 L. SHAW C. DACKSON(0) | 180 170 177 172 123 174 175 176 177 178 170 180 181 193 183 183 187 197 198 199 200 201 202 203 204 205 207 206 207 208 209 220 231 232 233 234 235 236 237 268 259 24 | 6 157 158 159 160 161 162 163 154 165 166 164 165 166 167 188 189 180 180 191 192 183 184 165 166 167 188 189 180 180 180 180 180 180 180 180 180 180 | Total 247 c. J. 252 Wickets |
| 20 5 7/95 60 100 21 15/205 61 101 | rior 200 C. Pollock P. Shelter (6) | 253 254 255 256 257 258 259 260 261 262 263 264 265 266 267 26 281 282 283 284 285 286 287 288 289 290 291 292 293 294 295 29 309 310 311 312 313 314 315 316 317 318 319 320 321 322 323 32 | 8 269 270 271 272 273 274 275 276 277 278 27 6) 297 298 299 300 301 302 303 304 305 306 30 4, 325 326 327 328 329 330 331 332 333 334 33 | 79 280 Lost 77 308 Comp |
| 21 \ \\\\\\\\\\\\\\\\\\\\\\\\\\\\\\\\\\ | ster 240 C.D.Cruz P shellford gran 240 Shelloon (goney | 365 366 367 368 369 370 371 372 373 374 348 349 350 351 35 365 366 367 368 369 370 371 372 373 374 375 376 377 378 379 38 393 394 395 396 397 398 399 400 401 402 403 404 405 406 407 40 421 422 423 424 425 426 477 428 429 430 431 432 433 434 425 438 | 2 353 354 355 356 357 358 359 360 361 362 36 0 381 382 383 384 385 386 387 388 389 390 39 8 409 410 411 412 413 414 415 416 417 418 41 | 33 364 Ret. 1, 9 420 Time Lost |
| 23 1 5/21) 63 103 | 7.0 | - Bowling | Details By Over - | (Minutes)* |
| 24 5 5/214 64 104 25 105 105 | Bowler 1 2 | 3 4 5 6 7 8 9 10 11 12 13 4.• 2 42 43 (1) 21 1 1 1 1 1 1 1 1 1 1 1 1 1 1 1 1 1 | 3 14 15 16 17 18 19 20 | Mdns Wide No B Wkts |
| 26 5 7/226 66 106 | 69. T. A.C. | 20/17 2/21 2/20 2/25 2/38 m | | 7 1 2 38 |
| 27 V223 67 107 28 7 7229 68 108 | W. CONNOR SHOW | 12 0/17 2/20 2/35 2/38 mod No. 1/66 6 (4.1.1.1.1.2.1.1.1.1.1.1.1.1.1.1.1.1.1.1. | | 7 - 6 |
| 29 2 7/23 69 109 | J. MARROUI | 3 0/29 0/41 1/43 1/45 1/46 | MALEY | 7 - 46 |
| 30 7 7/238 70 110 | 5 + KARTA 444 | 2 0/33 | | 3 33 |
| 31 3 8/240 71 111 32 7 9/24/ 72 112 | T. KARTAL 444 | 2/4 2/3 2/42 2/45 4/46 | 402 | 7-1-446 |
| 33 3 4/243 73 113 | M. MeLEOD | | | |
| 34 7 9/245 74 114 35 3 9/246 75 115 | 7 A. SKIOTIS | TX 0 0 8 0 1 1 1 1 1 1 1 1 1 1 1 1 1 1 1 1 | | 4 16 |
| 36 76 116 | 8. | | | |
| 37 77 117 38 78 118 | 9. | | | |
| 39 79 119 | | | | |
| 40 80 120 | Captains sign here agreeing to scores | | Totals | 25 9 245 |

| Home Club MVCC | Play interrupted a | | • | Age Groups | |
|---|--------------------|--|--|---|-------------|
| Away Club ASCOT VALE | | 1st 2nd Innings of ASCOT VAUE Wicketkeeper MCK 60W A / Catches / Stumpings / Scorer(s) | Umpire(s) | Round No. 13/2 | 2 (16) |
| Toss Won by | Stumps Score | In Out Page No. Pure as Scored | How Out & Fielder | Date 1 | Total |
| | | 1 PRAVEEN SINGH 61441614111111411111111111111111111111 | Cought TROWER | | 49 |
| N O N O O O O O O O O O O O O O O O O O | or No. Or No. | 14-7-21-4-4-4-112 N | CAUCHT PRIEDUE | | |
| O Score O O Score | e O Score | ALAN, MAEDER | | _ | 22 26 |
| 1) & 41 | 81 | OMILLESIA KAO | | SHELTON SULLOW | 19 |
| 2 2 17 42 3 1 19 43 | 82 | The state of the s | 7:14-100000 | DIROZ | 3 . |
| 3 1 19 43 4 2 20 44 | 83 | 5. Paul Durner. 177 | Congre FATREIL | 7'CRUZ | |
| 5 1 31 45 | 85 | 5 JOHN MARROUI 477 | LOW | SHEJON | 4 ′ |
| 6 2 36 46 | . 86 | TARIN KARTAL | Bowled | Shelten | 2 |
| 7 1 39 47 8 2 44 48 | 87 | 8 MIRZA KARTAL 77 | Bowled | Shelton | 0 |
| 9 4 45 49 | 89 | 9 NATHAN MCLEOD 177 | Bowled | C.D.COZ | 1 |
| 10 3 46 50 | 90 | 10. Andreas Skions 177 | | Shelton | |
| 11 4 51 51 12 3 65 52 | 91 | 11 MADOM MCLEOD | Cayohit Not Out | 3 | 0 |
| 12 3 65 52 13 4 69 53 | 93 | 12. | | | |
| 14 3 1/47 54 | 94 | Byes Leg-Byes Wides | No Balls t | · · · · · · · · · · · · · · · · · · · | 2 |
| 15 4 1 /80 55 | 95 | Fall of Wickets Batter Out Batter Not Out & Score 4 2 3 4 5 8 7 8 8 19 11 12 13 14 15 16 17 18 18 28 24 2 | 2 22 24 25 26 4 | Total res | 101 |
| 16 3 1/889 56 17 % 2/940 57 | 96 | 160 69 MAEDER (27) SINGEN (41) 29 80 31 22 83 34 25 80 87 88 60 47 42 45 44 45 46 47 10 49 5 | 9 51 52 55 54 56 9 79 60 84 82 85 6 187 166 109 110 111 | Batting Total | 2 |
| 18 \$ 2/47 58 | 98 | 2 for 9 6 80 87 88 88 80 94 97 83 94 95 88 90 188 184 185 186 187 188 189 189 189 189 189 189 189 189 189 | 4 135 136 137 138 139 2 163 164 165 166 167 0 191 192 193 194 195 8 219 220 221 222 223 | 140 Exitas 168 Innings 196 Total (08) | 103 |
| 19 6 2/160 59 | 99 | | 3 247 248 249 250 25° 4 275 276 277 278 279 | 224 252 Wickets | |
| 20 5 5/104 60 21 6 6 6 1 | 100 | Stor D2 MARK RULE 3 225 226 227 228 229 230 231 232 233 234 235 236 237 238 239 240 241 242 243 244 245 248 249 24 | 2 303 304 305 306 307 0 331 332 333 334 335 359 360 361 362 363 6 387 388 389 390 39 4 415 416 417 418 418 | 308 | |
| 22 5 7/01 62 | 102 | 7 for 10 6 | 6 387 388 389 390 39 ⁻ 4 415 416 417 418 419 2 443 444 445 446 447 | 392 Time ast 7 448 (Minutes) | |
| 23 6 8/107 63 | 103 | - Bowling Details By Over | | s s s | छ छ |
| 24 5 9/107 64 25 69/108 65 | 104 | Bowler 1 2 3 4 5 6 7 8 9 10 11 12 13 14 15 16 17 | | | Wkts |
| 26 5 10 (10 % 66 | 106 | 1 C. JACKSON 6:11:11:12:12:12:12:12:12:12:12:12:12:12: | | 401 | 0 24 |
| 27 67 | 107 | 2. C. POLLOCK 9 10 16 20 | | 40 1 | 0 20 |
| 28 68 | 108 | 1 C. JACKSON 2 C. POLLOCK 9 10 21 24 1 11 21 21 21 21 21 21 21 21 21 21 21 2 | | 4 0 | 0 31 |
| 29 69 70 | 110 | 4. S. CHAIMERS !:: !!! !Ex !!! | | 40 | 1 13 |
| 31 71 | . 111 | 5. CHALMERS 5. A. SHELTON 6. C. D'CRUZ 1. J. S. J. S. J. | | 4.3 3 | 5 13 |
| 32 72 | 112 | 6. 11× 11 03-13 4-13 5-15 | | | 1_ |
| 33 73 73 74 74 74 74 74 74 75 75 75 75 75 75 75 75 75 75 75 75 75 | 113 | 6. C. D'CRUZ 12 1-5 2-5 3-5 5-6 | | 5 2 | 3 6 |
| 35 75 | 115 | 7 R. COONEY | | | |
| 36 . 76 | 116 | " L. SMAW | | | |
| 37 77 78 78 78 | 117 | * J. TROWELL " | | | |
| ,39 79 | 119 | | | | |
| 40 80 | 120 | Captains sign here agreeing to scores | Totals | 5.3 5 2 | 9 103 |

| Home Club Mycc 6 ^{ft} s Play interrupted at | North West Metropolitan Cricket Association Ground CANA | ND PARK EAST | Age Groups OAE | v |
|--|---|--|--------------------------------|------------|
| Away Club NORTHERN LIONS Play Resumed at | 1st2nd Innings of MVCC | ม่ ∟ Umpire(s) | Round No. 16 | 24. |
| Toss Won by NORTHERN LIONS Stumps Score | Wicketkeeper / Catches / Stumpings / Scorer(s) | | Date 20/2/10 | 6 |
| 6 | In Out Rego No. Batter Runs as Scored | How Out & Fielder | Bowler Tota | |
| | 1 JUSTIN TROWELL 47) | BOWEED | GEHAN OG | |
| No. No. No. No. No. No. No. No. No. No. | 2 LIAM FARRELL 24111211114421111411111 6">> | Bowled | RANIL W 45 | |
| O O Score O O Score O O Score | | | | |
| 1 1 1/4 41 81 | CITIRGE SACKSON | BowlED | SHAMAK 12 | 1978 |
| 2 2 1/12 42 82 | STREEN NATULE | BOOLED | RAMIL W 09 | |
| 3 1 1/13 43 83 | 5 ALEX STEINMEYER ZITTITY | CAUGHT | SUPEM 08 | |
| 5 1/15 45 85 | 6 SHANE CHALMERS 1442111114112414 | HOT | 001 29 | |
| 1 6 2 1/21 46 86 | PADDY SHELTON 1114177 | Bowled | GEHAVY 09 | 08 |
| 7 1 1/2 4 47 87 | | A San Comment | | |
| 1 8 4 V39 48 88 | Tremplet the would | HOT | OUT OF | 4 |
| 1 9 1 1/43 49 89 | Boug amying | : | · | |
| 10 4 1/4 7 50 90 11 3 1/57 51 91 | 10 SHADI AKRA | : | | the second |
| 12 4 1/57 52 92 | 11. ETHAN COOMBE | | | St. |
| 13 3 2/59 53 93 | 12. NICK TAYLOR | : - | | 337 |
| 14 4 2/61 54 94 | Byes III 4 Leg-Byes Wides HEHTLIHT 1 16 | . : | | |
| 15 3 2/65 55 95 | | | Total | |
| 16 4 2/66 56 96 17 3 2/70 57 97 | TROWBUL FARRELL (8) # 50 50 50 50 50 50 50 50 50 50 50 50 50 | | Batting I S | 100 |
| | 2 tor 59 Spekson Process (35) 110 110 116 120 120 120 120 120 120 120 120 120 120 | 06 107 108 109 110 11 34 136 136 137 138 139 62 163 164 165 166 167 | Extras 168 Innings | - 137 |
| · | 160 36 ARRELL ALGES (5) 169 170 171 172 173 174 175 176 177 178 179 180 181 182 183 184 185 186 187 188 189 1 | 90 191 192 193 194 195 18 219 220 221 222 223 46 247 248 249 250 251 | 196 Total | / |
| · | 5 for 12 ALK. 5. CHAMPS (6) 225 226 227 228 229 230 231 232 233 234 235 236 237 238 239 240 241 242 243 244 245 23 247 29 290 291 292 293 294 295 296 297 298 299 300 301 37 7 60 2 309 310 311 312 313 314 315 316 317 318 319 320 321 322 323 324 325 326 327 328 329 329 329 329 329 329 329 329 329 329 | 74 275 276 277 278 279 02 303 304 305 306 307 30 331 332 333 334 335 | 280 Lost | 06 |
| i 21 2 2/86 61 101 | 337 338 339 340 341 342 343 344 345 346 347 348 349 350 351 352 353 354 355 356 357 3 3 for 365 366 367 368 369 370 371 372 373 374 375 376 377 378 379 380 381 382 383 384 385 3 | 58 359 360 361 362 363 86 387 388 389 390 391 | 364 Pat | |
| 22 6 4 86 62 102 | 393 394 395 396 397 398 399 400 401 402 403 404 405 406 407 408 409 410 411 412 413 4 421 422 423 424 425 426 427 428 429 430 431 432 433 434 435 436 437 438 439 440 441 4 | 14 415 416 417 418 419 42 443 444 445 446 447 | | |
| 23 2 4/86 63 103 24 6 4/88 64 104 | - Bowling Details By Over - | | Overs Mdns Wides No Balls Wkts | su |
| 24 6 4 88 64 104 25 2 4/88 65 105 | Bowler 1 2 3 4 5 6 7 8 9 10 11 12 13 14 15 16 1 | 18 19 20 | | |
| 26 6 4 /90 66 106 | GEHAN T 1/4 1/5 1/6 1/9 1/13 1/21 2/29 | | 701-23 | 2 7 |
| 27 3 4/100 67 107 | RANIL W 6/8 0/9 0/15 2/25 2/25 2/25 2/25 2/25 2/25 2/25 2 | • | 726-22 | |
| 28 6 4/103 68 108 | SHANAK P | - | 104-12 | 8 |
| 29 3 4/104 69 109 | KUMA P 1/18 0/24 0/26 0/24 0/26 0/24 | | -04-02 | , -y |
| 30 6 4/106 70 110 31 2 4/110 71 111 | | | , 0 - 0 2 | 7 |
| 31 3 9 10 71 . 111 | DENVER M | | | |
| - 33 1 5/122 73 113 | KASUH G 1/11 :111 :160 :12 :11 W :11 :11 | | +11-01 | 4 |
| 34 7 5/129 74 114 7 | CIPEM P 1118-117. | | <u> </u> | |
| 35 1 6/13 7 75 115 | PRANDA D | | • | |
| 36 / 76 116 147 147 | | | | |
| 37 77 117 9 38 78 118 | ROSHAM G | | | |
| 39 79 119 | | | | |
| 40 80 120 | Captains sign here agreeing to scores | Totals | 53 16- 61 | 33 |

Home Club MVCC **North West Metropolitan Cricket Association** Ground DRMOND PARK FAST Play interrupted at Age Groups Away Club NORTHERN LIONS Play Resumed at NORTHERN CIONS Round No. 16 Toss Won by NonTHICAN LIONS Stumps Score Date $\frac{20}{2}/\frac{16}{6}$ Wicketkeeper - ~~~~~~~ In Out Rego No. 21661/641114-11411 >> ROSHAN G. Nagel 43 Bowler No. Bowler I Bowler c Jackson KUMA P. Over S. Chalmus Score Score Score >> SUPEM C. 0/1 4124 >> 30 614211111416 220/6 SHANAKA P S. Chalmus 83 GEHAN P-Stalton compated 4 212/8 RANK W 5 \$ 2/13 J. TROUBLE P. shelton 85 1444441162 -Not out 6 2 2/25 KASUN 7 1 2/30 8 2 2 32 RUWINDA 9 1 2 /34 GRANDA D. 10 2 3/39 DENUER H 11 1 3/45 91 THILINA S. 12 53/50 92 13 1 3/54 93 14 5 4 71 Byes 4 No Balls 7 Wides MH HH HALII 1/2 15 3 4 77 95 16 5 4 81 Fall of Wickets 113 Batter Out Batter Not Out & Score 34 146 174 202 230 258 286 314 342 370 398 426 P61713 3 4 85 32 PERENA PERENA 154 182 210 238 266 294 322 350 378 406 434 109 187 165 193 221 249 277 305 333 361 389 417 445 147 175 203 231 259 287 315 343 371 399 427 153 181 209 237 265 293 321 349 377 405 433 151 179 207 235 263 291 319 347 375 403 431 158 186 214 242 270 298 326 354 382 410 438 98 3 for 35 4 93 148 176 204 232 260 288 316 344 372 400 428 149 177 205 233 261 289 317 345 373 401 429 150 178 206 234 262 290 318 346 374 402 430 152 180 208 236 264 292 320 348 376 404 432 155 183 211 239 267 295 323 351 379 407 435 157 185 213 241 269 297 325 353 381 409 437 161 189 217 245 273 301 329 357 385 413 Innings 156 184 212 240 268 296 324 352 380 408 436 160 188 216 244 272 300 328 356 384 412 440 162 190 218 246 274 302 330 358 386 414 163 191 219 247 275 303 331 359 387 415 443 164 192 220 248 276 304 332 360 388 416 444 145 MANUA ICUMSIAM 172 200 228 256 284 312 340 368 396 424 173 201 229 257 285 313 341 369 397 425 4 for 54 Total 19 3 4 98 99 COM AWAND ENE 5 for 100 Wickets 20 4 5 101 100 6 for Lost 3 5/122 101 4 5/124 9 for 23 2 5/132 63 103 - Bowling Details By Over No Bal Overs Mdns 6 5/145 Wkts Runs 104 3 4 5 6 13 14 | 15 16 | 17 | 18 | 19 20 105 C. TACKSON 7 1 23 NonTHOR 26 66 106 S. CHALMERS 107 0 30 27 67 6 2 108 28 68 L. FARRELL 4 0 0 29 69 109 1/3 1/5 1/24 4.616 120 0041 0/5 1/22 1/26 1/34 D. NAGEL 2 30 70 110 0 31 111 P. SHELTON 0 1 34 112 32 72 E. COOMBE 33 73 113 0 0 34 S. AKRA 35 115 N. TAYLOR 36 116 37 117 38 118 39 119 5 120 Totals Captains sign here agreeing to scores

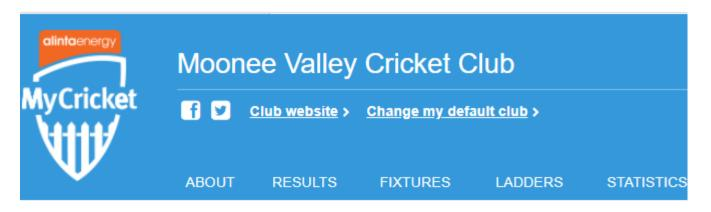
| Home Club MVCC 6tLs Play interrupted at | | West Metropolitan Crid | | Ground ORMON | DPARK EAST | | |
|--|---|---|--|--|--|---|-----------------|
| Away Club HAIG FAW KNER Play Resumed at | .*** | 1st 2nd Innings of HAIG | | | パル Umpire(s) | | 4 |
| Toss Won by HE Stumps Score | Wicketkeeper L. SHAW Batter | / Catches / | / Stumpings / Runs as Scored | Scorer(s) | How Out & Fielder | Date 27 2 | 2 20 Vb |
| 1. | NASFAN ABBUL | 4144112144411 | 1.75 · | | Caught behind | L. Farrell | 32 |
| weler N . o. N . o. N | Loss Vicino | 41111161191444444 | 1664 >> | | Sichalmes | A STEINMEY | 807E |
| Ó M Score Ó M Score Ó M Score 3. 1 O 41 81 81 3. | SALMAN INSHAF | 11141662411111 >> | | | Cought | 6. Coumis | |
| 2 2 0/15 42 82 4. | FAIZ UMAID | 2.1.11444 661: >> | · | | Cought SHEDON | | 30 |
| 3 1 0/24 43 83 5. | MOHAMED FAZEEL | 3112141191511 | | | - | L . FARREL | 23 |
| 4 Q 0/ Q8 44 84 5 1 0/32 45 85 | MOHOMED PAZEEN | 11119 166,2,6,44,4214141 | | | Boulen - | L Jackson | 55 54 |
| 2 2 2 2 | | 21651114 >> | | en en en en en en en en en en en en en e | | e Jacksin. | 20 |
| 7 / 0 47 87 8. | Janton Musadig Riflehen Rafauc. | | | | · · · · · · · · · · · · · · · · · · · | · · · · · · · · · · · · · · · · · · · | |
| 8 2 0 47 48 88 9 3 0 50 49 89 9. | | | | | NOT OUT | | 2 |
| 10 4 0/60 50 90 |). | | • | | | | |
| 11 3 1/66 51 91 | | - 4 | •, | | | | |
| 12 4 177 52 92 13 3 186 53 93 | · · · · · · · · · · · · · · · · · · · | | | | | Q. | |
| 14 1. 1/ad 54 | <u> </u> | Leg-Byes | Wides Let | FHH 1111 | No Balls 5\ | F* | |
| 15 3 1/104 55 95 | · · · · · · · · · · · · · · · · · · · | | | 14 | 110 Danie 2 344 | → Total | " [0] |
| | Batter Qut Batter Not Out & Score ASPAN Poss V/2(23) | 3 5 5 5 5 5 5 5 5 5 5 5 5 5 5 5 5 5 5 5 | 37 28 30 40 U 22 38 30 40 U 22 | 16 17 18 10 20 31. 45 44 45 46 4/ 48 4/ 71 72 78 78 74 75 76 77 | 50 51 52 53 54 5 78 80 81 82 | Batting Batting | 267 |
| 18 6 1/131 58 98 3for 162 mon | suic Shimon (30) | 113 114 115 118 117 118 119 120 141 142 148 144 145 148 147 148 147 148 149 149 149 149 149 149 149 149 149 149 | 121 122 123 124 125 126 11 149 150 151 152 153 154 11 177 179 170 180 (3) 182 11 | 27 126 129 150 131 132 133 55 150 157 158 139 160 161 | 134 135 108 109 110 134 135 108 137 136 13 152 169 164 165 166 16 | Extras 168 Innings | 24 291 |
| 19 5 1/139 59 99 4 for 191 OA | MOOK MOOK | 197 (E) 199 200 201 202 203 204 225 226 227 228 227 228 227 228 250 260 2 | 205 206 207 208 309 310 2 223 234 235 236 237 230 2 364 263 264 284 289 2 | 14 242 243 244 245 246 247 30 30 30 30 30 30 30 30 30 30 30 30 30 | 248 249 220 221 222 23 248 247 249 240 250 25 | 1 -252 Wickets | 7 |
| 7 for 29) FA2 | ***** | 364 262 203 224 265 286 297 389 309 310 311 312 313 314 315 316 337 338 339 340 341 342 343 344 | 288 284 292 293 294 29 317 318 319 320 321 322 33 345 346 347 348 349 350 33 | 95 296 297 298 299 300 301 23 324 325 326 327 328 329 51 352 353 354 355 356 357 | 302 303 304 305 306 30 330 331 332 333 334 33 358 359 360 361 362 36 | 7 308 Comp 5 336 Comp 3 364 Ret. | /· |
| 21 2/152 61 101 8 for 9 for 10 for | | 365 366 367 368 369 370 371 372 393 394 395 396 397 398 399 400 421 422 423 424 425 426 427 428 | 373 374 375 376 377 378 3 401 402 403 404 405 406 40 429 430 431 432 433 434 43 | 79 380 381 382 383 384 385 307 408 409 410 411 412 413 435 436 437 438 439 440 441 | 386 387 388 389 390 39 414 415 416 417 418 41 442 443 444 445 446 44 | 1 392 Net. 9 420 Time Lost 7 448 (Minutes) | |
| 23 5 2/162 63 103 | | ga | - B | Bowling Details By Over - | | , , , , , , , , , , , , , , , , , , , | s s |
| 24 6 3 171 64 104 Bo | owler 1 | 2 3 4 5 6 7 | 8 9 10 11 12 | 13 14 15 16 1 | 7 18 19 20 | Mdns Wides | Wkts |
| 26 / 4 / 4 9 66 106 C. JAC | KSON 6/1 1/4 | 13 9/17 0/23 0/14 2/17 | | $\sum_{i=1}^{n} \left(\left(\frac{1}{2} \left(\frac{1}{2} \right)^{n} + \frac{1}{2} \left(\frac{1}{2} \right)^{n} \right) \right) = 0$ | | 6 - " | 2 47 |
| 27 5-4/195 67 107 2 S. CHA | LMERS 13/14 9/ | 15 0/23 0/24 0/32 0/44 5/69 | | | | 7- | - 69 |
| 28 2 4/203 68 108 3. L. FAR | RECC 0/3 3/ | 9 118 1/26 1/31 1/42 2/46 | | | | 7- "" | 2 46 |
| 29 3 4/2 14 69 109 30 2 4/226 70 110 4 P. SHE | 270N 0100 92 | 400 7 602 | | | | 4- | 0 46 |
| | NMEYER 6018 14 | 1 0/31 0/46 1 0/4: | | | | 5- ′ | 1 25 |
| 32 2 3 2 3 7 2 112 6. | 10 10 10 0/9 0/9 0/9 0/9 0/9 0/9 0/9 0/9 0/9 0/ | 14 0/20129 2)46 | •• | | | 5 - " " | 2 46 |
| A | 0/4 0/ | 114 0(30/309) 2/46 | | | | | |
| $\begin{array}{c ccccccccccccccccccccccccccccccccccc$ | · · · · · · · · · · · · · · · · · · · | | | | | l — | 0115 |
| 36 76 116 S.AKR 37 77 117 9. | 4 | | | | | | |
| 38 78 118 L. SHA | ω | | <u></u> | | | : | |
| 39 79 119 | 1 | | | | Totals | 26/2 | 7 291 |

上作得

Home Club MVCC Ground DRMOND PARK EAST North West Metropolitan Cricket Association Age Groups SNR Play interrupted at AWAY Club HAIG FAWKNER 1st 2nd Innings of MOONEE VALLEY Play Resumed at Round No. 17-FANKNER Date 27/2/2016 In Out Rego No. Total 2. LIAM SHAW ROWLED JAHEER 4411311 1121 PRINCE 1. JUSTIN PROJECU INSHAF CAUGHT 20 44414441141141 >>> LIAM FARRELL CAUGHT MZIK 39 10-8 MICHAEL CUMBO BOWLED NAZIK 11 0-21 5 ALEX STEINMEYER !!!! 4 CAUGHT INSHAF 1-29 CHARLIE JACKSON CAUGHT INSHAF 1-35 BEHIND 1141121141141114411 2 1-45 35 SHANE CHALMERS CAUGHT VIVONA 1 1-53 1114244421424 CAUGHT ALI PADDY SHELTON 35 2 1-60 88 4 2-61 SHADI AKRA not out 10 8 2-68 10. DOUG CUMMING 0 not out 11 4 2 - 75 91 11. ETHAN COOMBE 8 2-76 92 4 2-85 53 12 NICK TAYLOR 93 13. GRAHAME NeCULLOCH Leg-Byes 8 3-85 Byes No Balls 4-3-86 95 4-86 56 132 L. SHAW J. TROUGH (15) 201 229 257 285 313 341 369 397 425 5-90 57 10% J. TROUGE L. FARAEL (25) W 2 for 60 J. TROSEL L. FARBEL (25) WE
L. FARRELL M. CUMBO (9) 144
M. CUMBO A. STEINMEYER! 197
G. JACKSON A. (1 (2) 255
A. STEINMENER S. CHALMERS (1) 283
P. SHELTON S. CHALMERS (34) 309
S. CHALMERS S. AKRA (7) 365
393
421 3 for 85 4 for 86 5-96 58 189cc 200 228 256 284 312 340 368 396 424 204 -232 260 288 316 344 372 400 203 231 259 287 315 343 371 399 427 45-101 198 226 254 282 310 338 366 394 422 199 227 255 283 311 339 367 395 423 89 5 for 20 8 5-108 60 100 LA 6-108 61 101 102 23 7 6-113 63 103 - Bowling Details By Over HA) 3 6-123 64 9 12 13 14 15 | 16 | 17 | 18 | 19 25 7 6-128 65 0-8 0-14 6-200-28 0 0 M. FAZEEN 0 26 3 6-138 66 w. 1x 1 0-7 1-15 1-25 1-32 27 7 6-144 67 M. JAH FER O 107 28 3 6-153 3 M. FAZEEL 0 29 7 6 -156 · 30 9 6 763 S. INSHAF 000 1-1 1-8 1-17 1-18 2-20 2-25 3-25 31 7 6-164 R. VICINO 32 9 6 -173 112 FAIZ UNAID 33 10 7-184 11. 41. .4. WI.W. .4 .1. 1. 0-2 0-7 0-15 0-18 0-19 34 9 7-186 114 R. RAFEK 5 35 108-189 115 10-14-1---- X---- -- 11 NUW-1 WW. 1.W - 2. - 7 0-8 1-8 2-10 2-16 2-23 2-26 M. NAZIK D. VIVONA 38 0-7 0-16 1-18 39 4×5 .2 W 10 1. ALI 120 Captains sign here agreeing to scores 6-10 1-12

| Home Club SHATKI LOWS Away Club MVCC | Play interrupted at | North West Metropolitan Cricket Association Ground LAKETIA Innings of SHATKI LIONS | E DRIVE IRGH MARK | Age Groups | ofer SF |
|---|---------------------|--|---|---|------------|
| Toss Won by | Stumps Score | Wicketteener Shart | Umpire(s)י | redita No. | |
| · | | n Out Rego No. Batter Runs as Scored | How Out & Fielder | Date 5/3/ | 7 2016 |
| r No. | o N | | RUN OUT (CHAL | mens) | 9 |
| O B Score O Score O | Score | 3. 144 7 | SHELTON CAUCHT WK | JACKSON | 2 |
| 1 2 1 3 41 81 | | SANDER SHARMA | (SHAW) | JACKSON | 9 |
| 3 2 1-19 43 83 | | 15 441421111414444 \ \ \ \ \ \ \ \ \ \ \ \ \ \ \ | ¥ . - | FARRELL | 12 |
| 4 1 1-24 44 84 | | MANJOT SINGH | _ | FARR64 | 40 |
| 5 2 2.26 45 85 6 1 2-23 46 86 | - | KRJIV KUMAL | Bosles | CHALMENS | 4 |
| 7 2 3-4-0 47 86 87 | | VIKRAM SHARMA | | SHELTON | 79 |
| 8 1 3-4-6 48 88 | | SANOGER SINGH | SHAW (wk) | JACKSON | 6 |
| 9 2 3.54 49 89 10 3 4.59 50 90 | | munish showed | Bowles | CHALMENS. | 9 |
| 11 4-4-62 51 91 | | 10. SA~O6CP THIND | NOT U GF | 4. | 3 |
| 12 3 4-72 52 92 | | GURSHAMA SINCH | Chry SHUM | SHEUTO 2 | 0 |
| 13 4 4 82 53 93 14 3 5 87 54 94 | | 12. | * | 75h | |
| 15 4 6- 91 55 95 | | Ves | No Bails 之 】 | | 3 |
| 16 3 6 - 95 56 5 96 | | Fall of Wickets Batter Out - Batter Not Out & Score W 2 3 4 5 W 10 14 12 13 14 W 16 17 18 19 000 24 29 30 31 32 26 36 37 38 30 30 30 30 30 30 30 30 30 30 30 30 30 | 23 24 P5 29 27 51 52 54 54 75 | Total Batting | 173 |
| 18 3 6-107 58 98 | 21 | 3 DEEPHX SANDER MUCHAN O W 58 50 10 51 55 65 65 67 50 70 71 12 10 17 15 70 77 78 72 10 10 10 10 10 10 10 10 10 10 10 10 10 | 100 80 81 82 20 101 W VOV W 105 136 137 138 | 112 Total- 112 Extras | 48 |
| 19 4 4-110 59 99 | 41 | 34 SHUSHAN ANY 7 141 142 141 141 145 146 147 149 149 150 151 152 153 W 156 157 159 150 W 157 159 150 W 157 159 150 W 157 157 158 159 160 W 157 157 158 159 150 W 157 150 W 157 150 W 1 | 158 167 155 126 167 167 167 167 167 167 167 167 167 16 | 198 Innings 196 Total 224 Wickets | 221 |
| 20 1 6-113 60 100 | 6.6 | 87 (LA)V KUMAL VIKKAN 0 253 254 255 256 257 258 259 260 261 262 263 264 265 266 267 268 269 270 271 272 273 274 245 273 274 245 273 274 245 245 266 267 268 269 270 271 272 273 274 245 245 245 245 245 245 245 245 245 24 | 275 276 277 278 279 303 304 305 306 307 | 280 Lost | 10 |
| 21 2 6-122 61 101 22 1 (-126 62 102 | 81 | 120 34 34 35 35 35 35 35 35 35 35 35 35 35 35 35 | 331 332 333 334 335 359 360 361 362 363 387 388 389 390 391 | 392 | |
| 23 2 7.128 63 103 | | * 221 CUNSHANA THINO 3 421 422 423 424 425 426 427 428 429 430 431 432 433 434 435 436 437 438 439 440 441 442 | 415 416 417 418 419 443 444 445 446 447 | 420 Time Lost 448 (Minutes) | , , |
| 24 1 7-139 64 104 | | - Bowling Details By Over - - Bowler \(\sqrt{1} \) 2 3 4 5 6 7 8 9 10 11 12 13 14 15 16 17 | 18 19 20 7 | Mides No Ball | Vkts |
| 25 5 7.155 65 105 26 3 7.163 66 106 | 1. | P, OKANE 10-2 3-7 0-14 0-20 0-23 0-27 0-38 | | 7 0 | > <u>"</u> |
| 27 4- 7-146 67 107 | Sopened 3.2. | C. JACKSON 1X 1444. 104 . 41 . 4x | - | 0 | 3 45 |
| 28 3 7:17 2 68 108 | 3. | 2WX1 1.411 11.4 x 1.1.0 2.10 4 1W1 W1 | | | |
| 29 4 8 177 69 109 | 4. | S. CHALMERS (110) 115 2:20 2-24 2-31 2:39 2:45 S. CHALMERS (110) 14. W.W. 1. W.W. 1. L. L. X. | | | 2 45 |
| 30 6 8-185 70 110 31 7 8-20 71 111 | 5. | 0-3 0-13 1-17 1-22 1-28 2-35 | | 7 0 | 2 33 |
| 32 6 8-212 72 112 | 6. | P. SHECTON 6-16 WHINSH | | 3 0 | 2 18 |
| 33 7 8.219 73 113 34 5 10-221 74 114 | | E. COOMBE 41 WITCH 10-8 0-19 00-19 | 2 | 0 | 0 19 |
| 35 75 115 | | 4. STEINMEYER 616 0-16 0-23 | | 20 | 0 23 |
| 36 76 116 | 8. | L. SHAW | | | |
| 37 77 117 38 78 118 | 9. | N. TAYLOR | | | |
| 39 79 119 40 80 120 | | aptains sign here agreeing to scores | Totals 3 | 3.3 0 | 9 221 |

| Home Club SHATKI WONS | , , , , , , | I 4 O I CI I 4 4 | est Metropolitan Cric | cket Association | Ground LAKES | SIDE DRIVE | Age Groups | OPEN |
|---|-----------------|--|---|---|---|--|---|--|
| Away Club MVCC | Play Resumed at | | st2nd Innings of MVC | | KOKISUR | CH PARK Umpire(s | • | |
| Toss Won by SHAKT? Livas | Stumps Score | | Catches | /Stumpings/ | Scorer(s) | SELECTION OF THE PROPERTY OF T | Date 5/3/ | 2016 |
| | | In Out Rego No. Batter | 12444144C111114111 >> | Runs as Scored | | How Out & Fielder | , Bowler | Total |
| o Z o Z | ó Z | 1. P. OKANE | | | | CAUCHT | BAJWA | 42 |
| Over No. | DE Score | 2. L. SHAW | 1141342227 | | | VIKAM CT WK | RAJIV KUMAN | |
| 1 \ \ \ \ \ \ \ \ \ \ \ \ \ \ \ \ \ \ \ | Score | 3 J. TROWELL | 111 >> | | | CT | KUMAR | 7 |
| 2 2 0 - 11 42 82 | | 4. L. FARRELL | 2414212141214121111 | | | CI | DHUSHAN | 36 |
| 3 1 0-17 43 83 4 2 0-32 44 84 | | 5. C. JACKSON | 11 >> | | | Bustes | BHOZHAN | 2 |
| 4 2 0-32 44 84 5 3 1-42 45 85 | | 6 S. CHALMERS | 11111411 77 | | | ····· | | + |
| 6 1 1- 4-5 46 86 | | 7. P. SHELTON | 1.57 | | , '. | CAUCHT | DEEPAIL SHARMA | 1 19 |
| 7 3 1-53 47 87 | | 8. A. STEINMEYER | 1177 | | | CAUCHT | BHUSHAN | |
| 8 1 1 - 6 Z 48 9 3 1 - 6 3 49 89 | | D. Cumming | 12 >> | | | CAUCHT | DECPAK SHARMA | 2_ |
| 10 1 1- 70 50 90 | | 10. G. McCuloch | | | | CAUCAT | BHUSHAN | 3 |
| 11 3 2 74 51 91 | | 11 | | | | CAUCH! | BH USHA N | 0 |
| 12 4 2.32 52 92 13 5 2.89 53 93 | | ETHAN COOMBE | | | | NOT 007 | | 4 |
| 14 4 2 · 9 4 9 9 | | Byes 212 | | | 10 | | | |
| 15 5 2.98 55 95 | | Byes 2.12 5 | Leg-Byes L | 2 Wides [[111[[] | 16 | No Balls 11 | | 3 |
| 16 4 3-102 56 96 | | Fall of Wickets Batter Out Batter Not Out & Score 1 for 4.2 SYRW 0'KRA 15 | 1 1 0 0 1 h | 9 10 11 12 13 14 15 10 30 40 11 12 13 | 16 to 46 to 10 21 14 45 19 | 22 23 24 25 26 F 50 51 52 53 24 | Total Batting | 124 |
| 17 5 3-103 57 97 | | 2 for 71 TROWILL O'KANE 34 | 85 86 87 88 89 89 94 92 118 118 118 119 (120) 1 | 105 106 67 68 68 70 100 100 100 100 100 100 100 100 100 | 72 | 78 79 90 91 90 1 106 107 108 109 106 1 | 83 84 Total 41 112 Extras | 26 |
| 18 4 3-103 58 98 19 5 3-112 59 99 | - | 3 for 102 O'KANG FARRELL 17 4 for 112 JACKSON FARRELL 24 | 116 114 145 116 117 118 119 120 1 117 121 121 121 121 121 121 121 121 121 | 149 - 150 151 152 153 154 155 177 178 179 180 181 182 183 205 206 207 208 209 210 211 | 16 W 46 W 20 21 144 6 45 46 47 48 49 122 43 12 165 104 165 126 126 136 121 132 132 156 157 158 159 160 161 184 185 186 187 188 189 1212 213 214 215 216 217 240 241 242 243 244 245 268 269 270 271 272 273 126 297 298 299 300 301 124 325 326 327 328 329 136 381 382 383 384 385 108 409 416 411 412 413 | 162 163 164 165 166 16 190 191 192 193 194 19 | 67 168 Innings 95 196 Total | 150 |
| 20 4-4-1/2 60 100 | <u> </u> | SHELL ON O | 20 220 221 220 229 230 231 232 2 | 205 206 207 208 209 210 2111 233 234 235 236 237 238 239 261 262 263 264 265 266 267 289 290 291 292 293 294 295. | 240 241 242 243 244 245 268 269 270 271 272 273 | 218 219 220 221 222 22 246 247 248 249 250 20 274 275 276 277 278 2 | 23 224 51 252 Wickets 79 280 Lost | 10 |
| 21 5 4-120 61 101 | | 8 for 143 STEIN MEYER (UMM) OL 3 | 309 310 311 312 313 314 315 316 3 | 269 290 291 292 293 294 295 317 318 319 320 321 322 323 345 346 347 348 349 350 351 | 296 297 298 299 300 301 324 325 326 327 328 329 352 353 354 355 356 357 | 302 303 304 305 306 30 330 331 332 333 334 30 358 359 360 361 362 30 | 07 308 Comp 35 336 Comp | |
| 22 4 4-122 62 102 | | g for 143 michuby. Cumming 0 30 | 137 338 339 340 341 342 343 344 3.65 165 366 367 368 369 370 371 372 3.99 193 394 395 396 397 398 399 400 44 121 422 423 424 425 426 427 428 42 | 317 318 319 320 321 322 323 345 346 347 348 349 350 351 373 374 375 376 377 378 379 401 402 403 404 405 406 407 429 430 431 432 433 434 435 | 324 325 326 327 328 329 355 356 357 380 381 382 383 384 385 380 808 409 410 411 412 413 436 437 438 439 440 441 | 358 359 360 361 362 36 386 387 388 389 390 33 414 415 416 417 418 41 442 443 444 445 446 44 | | |
| 23 1 4-126 63 103 | | - Compe T | | | g Details By Qver | 77 777 777 773 7740 47 | (Miniates) | |
| 24 6 4-132 64 104 | | Bowler 1 2 | 3 4 5 6 7 8 | 8 9 10 11 12 | 13 14 15 16 1 | 7 18 19 20 | Overs Mdns Wides No Balls | Wkts |
| 25 7 5-139 65 105 26 6 6-141 66 106 | | | 0-11 0-20 0-27 0-31 | | | | | 0 31 |
| 27 7 7-142 67 107 | | 2. MUNISH SHARMA 0-7 0-20 | | 54 A 4 4 4 4 4 4 4 4 4 4 4 4 4 4 4 4 4 4 | | | | 0 20 |
| 28 6 8-143 68 108 | | 3. 4222 4 | | 2. 1917- 4/1 | | | | |
| 29 7 9 - 14 6 69 109 | · | ₄ | 1-19 2-23 2-24 | Q 2 No. 10 |)~5 | | 5 | 2 24 |
| 30 3 9-14-7 70 110 | • | AJAY BAJWA 0-8 0-14 | 1-18 M Wm 2.20 | 0 10 10 1 14C | - Co | | 6 | 2 20 |
| 31 7 10 - 150 71 111 32 72 112 | <u> </u> | 5. * SANDEER SHARMA 0-7 0-9 | 0-10 0-19 0-75 | ا می کی افزور | | | 5 | 0 25 |
| 33 73 113 | , | DECPAR SHARMA 111 11 | v | OKE JOS OF THE OF | SQUAL/F/E | | • | 2 9 |
| 34 74 114 | | 7. Idixi XI | ''X '1.2 X | Le, on | - F | | | |
| 35 75 115 36 76 116 | | 8. 1-7 2-8 | 3-11 | 05,50 | 76 | | 3.5 | 4 14 |
| 37 77 117 | | 9. | | | 200 20 20 D | | | |
| 38 78 118 | | | | | 3000 | | | - |
| 39 79 119 | | | 4. 400 | | | | | |
| 40 80 120 | | Captains sign here agreeing to scores | Umay. | : | | Totals 7 | 305 | 10 42 |



Batting Averages and Aggregates

Share: 📵 🚮 💂 🔟 🗓



OPTIONS

O All matches ○ Non-finals only ○ Finals only □ Include players from other participating organisations

| | PLAYER | MAT | INN | NO | 1005 | 50S | 08 | 45 | 68 | MINS | HS | RUNS | AVE. | STR. |
|----|-------------------|-----|-----|----|------|-----|----|----|----|------|------|------|-------|------|
| 1 | Farrell, Liam | 11 | 10 | 1 | 0 | 1 | 0 | 20 | 1 | | 94 | 311 | 34.56 | |
| 2 | Shaw, Liam | 8 | 8 | 0 | 0 | 1 | 0 | 26 | 4 | | 97 | 214 | 26.75 | |
| 3 | Chalmers, Shane | 12 | 12 | 1 | 0 | 0 | 1 | 11 | | | 35 | 166 | 15.09 | |
| 4 | McKeown, Geoff | 2 | 2 | 0 | 0 | 2 | 0 | 11 | 6 | | 95 | 151 | 75.50 | |
| 5 | Shelton, Padrick | 13 | 13 | 3 | 0 | 0 | 2 | 11 | 1 | | 35 | 135 | 13.50 | |
| 6 | Jackson, Charlie | 8 | 8 | 2 | 0 | 1 | 3 | 12 | 5 | | 89* | 115 | 19.17 | |
| 7 | Thuppahi, Nadeera | 1 | 1 | 1 | 1 | 0 | 0 | | | | 100* | 100 | NA | |
| 8 | Trowell, Justin | 9 | 8 | 0 | 0 | 0 | 0 | 4 | | | 25 | 90 | 11.25 | |
| 9 | O'Kane, Peter | 4 | 2 | 0 | 0 | 0 | 0 | 6 | 1 | | 42 | 75 | 37.50 | |
| 10 | Cumbo, Michael | 3 | 3 | 0 | 0 | 0 | 0 | 2 | | | 23 | 38 | 12.67 | |
| 11 | Walker, Murray | 3 | 2 | 0 | 0 | 0 | 0 | | | | 18 | 35 | 17.50 | |

| 12 | D'Cruz, Clyde | 6 | 5 | 0 | 0 | 0 | 1 | 18 | 33 | 6.60 |
|----|-------------------------|----|---|---|---|---|---|-----|----|-------|
| 13 | Steinmeyer, Alex | 9 | 7 | 2 | 0 | 0 | 2 | 10* | 31 | 6.20 |
| 14 | Rayment, Shaun | 3 | 2 | 0 | 0 | 0 | 0 | 17 | 31 | 15.50 |
| 15 | Wright, Dylan | 1 | 1 | 0 | 0 | 0 | 0 | 28 | 28 | 28.00 |
| 16 | King, Neil A | 2 | 2 | 0 | 0 | 0 | 0 | 13 | 25 | 12.50 |
| 17 | Newman, Jack | 1 | 1 | 0 | 0 | 0 | 0 | 24 | 24 | 24.00 |
| 18 | Phillips, Daniel | 1 | 1 | 0 | 0 | 0 | 0 | 18 | 18 | 18.00 |
| 19 | Bloom, Graeme | 2 | 1 | 1 | 0 | 0 | 0 | 17* | 17 | NA |
| 20 | McCulloch, Grahame | 9 | 5 | 2 | 0 | 0 | 1 | 8* | 14 | 4.67 |
| 21 | Golding, Peter | 1 | 1 | 0 | 0 | 0 | 0 | 13 | 13 | 13.00 |
| 22 | Silva, Chanaka E | 1 | 1 | 0 | 0 | 0 | 0 | 13 | 13 | 13.00 |
| 23 | Davidson, Alex | 1 | 1 | 0 | 0 | 0 | 0 | 13 | 13 | 13.00 |
| 24 | Hobbs, Paul | 2 | 2 | 0 | 0 | 0 | 0 | 5 | 9 | 4.50 |
| 25 | Nagle, Darren | 1 | 1 | 0 | 0 | 0 | 0 | 9 | 9 | 9.00 |
| 26 | Cumming, Doug | 11 | 6 | 3 | 0 | 0 | 2 | 3* | 9 | 3.00 |
| 27 | Brock, Corey N | 3 | 1 | 1 | 0 | 0 | 0 | 8* | 8 | NA |
| 28 | Nankivell-Sandor, Jesse | 1 | 1 | 0 | 0 | 0 | 0 | 8 | 8 | 8.00 |
| 29 | Tassos, Stephen | 1 | 1 | 0 | 0 | 0 | 0 | 8 | 8 | 8.00 |
| 30 | Cumming, Allan | 2 | 2 | 0 | 0 | 0 | 0 | 6 | 8 | 4.00 |
| 31 | Akra, Shadi | 2 | 1 | 1 | 0 | 0 | 0 | 7* | 7 | NA |
| 32 | Coombe, Ethan | 6 | 3 | 1 | 0 | 0 | 1 | 4* | 6 | 3.00 |
| 33 | Beilken, James | 1 | 1 | 0 | 0 | 0 | 0 | 5 | 5 | 5.00 |
| 34 | Bannister, Mick | 1 | 1 | 0 | 0 | 0 | 0 | 5 | 5 | 5.00 |
| 35 | Rebeiro, Chris A | 1 | 1 | 0 | 0 | 0 | 0 | 5 | 5 | 5.00 |
| 36 | Riggio, Anthony | 1 | 1 | 0 | 0 | 0 | 0 | 4 | 4 | 4.00 |
| 37 | Eismontas, Glenn | 1 | 1 | 0 | 0 | 0 | 0 | 4 | 4 | 4.00 |
| 38 | Lee, Jonathan | 1 | 1 | 0 | 0 | 0 | 0 | 4 | 4 | 4.00 |
| 39 | Cooney, Richard | 4 | 3 | 2 | 0 | 0 | 0 | 3 | 4 | 4.00 |
| 40 | McDonald, Tanya | 1 | 1 | 0 | 0 | 0 | 0 | 3 | 3 | 3.00 |
| | | | | | | | | | | |

| 41 Taylor, Patrick | 1 | 1 | 0 | 0 | 0 | 0 | 2 | 2 | 2.00 |
|----------------------------|---|---|---|---|---|---|----|---|------|
| 42 Johncock, Alan | 4 | 1 | 0 | 0 | 0 | 0 | 1 | 1 | 1.00 |
| 43 Taylor, Nicholas | 7 | 2 | 1 | 0 | 0 | 0 | 1 | 1 | 1.00 |
| 44 Cusack, Kilian | 5 | 3 | 0 | 0 | 0 | 2 | 1 | 1 | 0.33 |
| 45 Pollock, Christopher | 1 | 1 | 0 | 0 | 0 | 1 | 0 | 0 | 0.00 |
| 46 McDonald, Jordon | 1 | 1 | 0 | 0 | 0 | 1 | 0 | 0 | 0.00 |
| 47 Russell, Eddie | 1 | 1 | 1 | 0 | 0 | 0 | 0* | 0 | NA |
| Walker 'Charlie', Graeme J | 3 | 1 | 1 | 0 | 0 | 0 | 0* | 0 | NA |
| 49 Moloney, Liam | 1 | 1 | 0 | 0 | 0 | 1 | 0 | 0 | 0.00 |

Click a row to view that player's statistics.

Download

Key

| MAT | Number of matches played - not including matches where a player was a sub, or matches that didn't commence (eg abandoned matches) |
|------|---|
| INN | Number of batting innings |
| NO | Number of not out innings. Includes retired hurt and retired notout. |
| 100s | Number of innings of 100 or greater. |
| 50s | Number of innings of between 50 and 99. |
| 25s | (If displayed:) Number of innings of between 25 and 49. |
| 0s | Number of ducks (score of 0). |



Moonee Valley Cricket Club



Club website > Change my default club >

ABOUT

RESULTS

FIXTURES

LADDERS

STATIS^{*}

Bowling Averages and Aggregates

Share: 🕒 🚮 💂 🖥



OPTIONS

All matches
 O Non-finals only
 C Finals only
 Include players from other participating organisations.

| | PLAYER | MAI | O | M | R | W | 5WI | 10WM | BBI | AVE. | SIR. | ECN. |
|----|------------------|-----|------|---|-----|----|-----|------|------|-------|-------|------|
| 1 | Chalmers, Shane | 12 | 74 | 3 | 367 | 24 | 0 | 0 | 4/26 | 15.29 | 18.50 | 4.96 |
| 2 | Shelton, Padrick | 13 | 50.5 | 4 | 325 | 19 | 1 | 0 | 5/13 | 17.11 | 16.05 | 6.39 |
| 3 | Farrell, Liam | 11 | 65 | 4 | 373 | 13 | 0 | 0 | 3/13 | 28.69 | 30.00 | 5.74 |
| 4 | Jackson, Charlie | 8 | 49 | 3 | 228 | 10 | 0 | 0 | 3/45 | 22.80 | 29.40 | 4.65 |
| 5 | Coombe, Ethan | 6 | 20 | 0 | 176 | 8 | 0 | 0 | 3/10 | 22.00 | 15.00 | 8.80 |
| 6 | D'Cruz, Clyde | 6 | 19 | 2 | 135 | 7 | 0 | 0 | 3/6 | 19.29 | 16.29 | 7.11 |
| 7 | Bloom, Graeme | 2 | 9 | 0 | 64 | 5 | 0 | 0 | 4/54 | 12.80 | 10.80 | 7.11 |
| 8 | Bannister, Mick | 1 | 7 | 0 | 53 | 3 | 0 | 0 | 3/53 | 17.67 | 14.00 | 7.57 |
| 9 | O'Kane, Peter | 4 | 14 | 1 | 63 | 3 | 0 | 0 | 3/25 | 21.00 | 28.00 | 4.50 |
| 10 | Riggio, Anthony | 1 | 6 | 1 | 22 | 2 | 0 | 0 | 2/22 | 11.00 | 18.00 | 3.67 |
| 11 | Steinmeyer, Alex | 9 | 15 | 1 | 106 | 2 | 0 | 0 | 1/4 | 53.00 | 45.00 | 7.07 |
| 12 | Nagle, Darren | 1 | 2 | 0 | 5 | 1 | 0 | 0 | 1/5 | 5.00 | 12.00 | 2.50 |

| 13 | Cooney, Richard | 4 | 1 | 0 | 17 | 1 | 0 | 0 | 1/17 | 17.00 | 6.00 | 17.00 |
|----|-------------------------|---|---|---|----|---|---------|---|------|----------|-------|--------|
| 14 | Newman, Jack | 1 | 7 | 2 | 20 | 1 | 0 | 0 | 1/20 | 20.00 | 42.00 | 2.86 |
| 15 | Shaw, Liam | 8 | 4 | 0 | 22 | 1 | 0 | 0 | 1/11 | 22.00 | 24.00 | 5.50 |
| 16 | Silva, Chanaka E | 1 | 7 | 1 | 28 | 1 | 0 | 0 | 1/28 | 28.00 | 42.00 | 4.00 |
| 17 | Eismontas, Glenn | 1 | 3 | 0 | 32 | 1 | 0 | 0 | 1/32 | 32.00 | 18.00 | 10.67 |
| 18 | Walker, Murray | 3 | 5 | 0 | 37 | 1 | 0 | 0 | 1/11 | 37.00 | 30.00 | 7.40 |
| 19 | Farooq, Umar | 1 | 5 | 0 | 45 | 1 | 0 | 0 | 1/45 | 45.00 | 30.00 | 9.00 |
| 20 | Cumming, Allan | 2 | 1 | 0 | 5 | 0 | 0 | 0 | 0/5 | NA | NA | 5.00 |
| 21 | Cumbo, Michael | 3 | 1 | 0 | 11 | 0 | 0 | 0 | 0/11 | NA | NA | 11.00 |
| 22 | McDonald, Tanya | 1 | 1 | 0 | 14 | 0 | 0 | 0 | 0/14 | NA | NA | 14.00 |
| 23 | Russell, Eddie | 1 | 1 | 0 | 14 | 0 | 0 | 0 | 0/14 | NA | NA | 14.00 |
| 24 | Taylor, Patrick | 1 | 4 | 0 | 16 | 0 | 0 | 0 | 0/16 | NA | NA | 4.00 |
| 25 | McDonald, Jordon | 1 | 4 | 1 | 18 | 0 | 0 | 0 | 0/18 | NA | NA | 4.50 |
| 26 | Rayment, Shaun | 3 | 1 | 0 | 19 | 0 | 0 | 0 | 0/19 | NA | NA | 19.00 |
| 27 | Pollock, Christopher | 1 | 4 | 0 | 20 | 0 | 0 | 0 | 0/20 | NA | NA | 5.00 |
| 28 | Thuppahi, Nadeera | 1 | 2 | 0 | 21 | 0 | 0 | 0 | 0/21 | NA | NA | 10.50 |
| 29 | Moloney, Liam | 1 | 6 | 1 | 25 | 0 | 0 | 0 | 0/25 | NA | NA | 4.17 |
| 30 | Cusack, Kilian | 5 | 2 | 0 | 25 | 0 | 0 | 0 | 0/11 | NA | NA | 12.50 |
| 31 | Nankivell-Sandor, Jesse | 1 | 4 | 0 | 28 | 0 | 0 | 0 | 0/28 | NA | NA | 7.00 |
| 32 | Phillips, Daniel | 1 | 7 | 1 | 39 | 0 | 0 | 0 | | NA | NA | 5.57 |
| 33 | Taylor, Nicholas | 7 | 5 | 0 | 45 | 0 | 0 | 0 | 0/12 | NA | NA | 9.00 |
| 34 | Trowell, Justin | 9 | 5 | 0 | 46 | 0 | 0 | 0 | | NA | NA | 9.20 |
| 35 | Davidson, Alex | 1 | 6 | 0 | 47 | 0 | 0 | 0 | 0/47 | NA | NA | 7.83 |
| | | | | | | | Ollah a | | | L -4 -1- | | -41-41 |



Moonee Valley Cricket Club



ABOUT

RESULTS

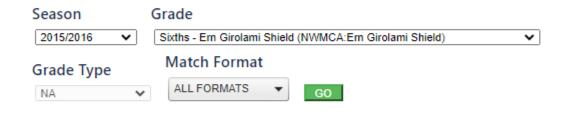
FIXTURES

LADDERS

STATISTICS

Fielding

Share: 📵 🚮 💂 👍 Like 575K



OPTIONS

■ All matches ○ Non-finals only ○ Finals only □ Include players from other participating organisations.

Next

| | PLAYER | MAT | CATCHES NON WK | CATCHES WK | STUMPINGS | RUNOUTS ASSISTED | RUNOUTS UNASSISTED |
|----|--------------------|-----|-------------------|---------------|-----------|---------------------|-----------------------|
| 1 | Chalmers, Shane | 12 | 6 | 0 | 0 | 0 | 1 |
| 2 | Trowell, Justin | 9 | 6 | 1 | 0 | 0 | 0 |
| 3 | Shaw, Liam | 8 | 4 | 5 | 0 | 1 | 0 |
| 4 | Shelton, Padrick | 13 | 4 | 1 | 0 | 1 | 1 |
| 5 | McCulloch, Grahame | 9 | 4 | 0 | 0 | 0 | 0 |
| 6 | D'Cruz, Clyde | 6 | 3 | 0 | 0 | 0 | 0 |
| 7 | Steinmeyer, Alex | 9 | 3 | 0 | 0 | 0 | 0 |
| 8 | Farrell, Liam | 11 | 2 | 0 | 0 | 1 | 0 |
| 9 | Bloom, Graeme | 2 | 2 | 0 | 0 | 0 | 0 |
| 10 | Cumming, Doug | 11 | 2 | 0 | 0 | 0 | 0 |

| 11 | Moloney, Liam | 1 | 1 | 0 | 0 | 0 | 0 |
|----|-------------------------------|---|---|---|---|---|---|
| 12 | Thuppahi, Nadeera | 1 | 1 | 0 | 0 | 0 | 0 |
| 13 | Taylor, Patrick | 1 | 1 | 0 | 0 | 0 | 0 |
| 14 | Cumming, Allan | 2 | 1 | 0 | 0 | 0 | 0 |
| 15 | Wolland, Nathaniel | 0 | 1 | 0 | 0 | 0 | 0 |
| 16 | Cumbo, Michael | 3 | 1 | 0 | 0 | 0 | 0 |
| 17 | Davidson, Alex | 1 | 1 | 0 | 0 | 0 | 0 |
| 18 | Nagle, Darren | 1 | 1 | 0 | 0 | 0 | 0 |
| 19 | Cusack, Kilian | 5 | 1 | 0 | 0 | 0 | 0 |
| 20 | Bannister, Mick | 1 | 1 | 0 | 0 | 0 | 0 |
| 21 | Brock, Corey N | 3 | 1 | 0 | 0 | 1 | 0 |
| 22 | McKeown, Geoff | 2 | 0 | 1 | 2 | 0 | 0 |
| 23 | Walker, Murray | 3 | 0 | 0 | 0 | 0 | 0 |
| 24 | Rayment, Shaun | 3 | 0 | 0 | 0 | 0 | 0 |
| 25 | Rebeiro, Chris A | 1 | 0 | 0 | 0 | 0 | 0 |
| 26 | Walker 'Charlie', Graeme J | 3 | 0 | 0 | 0 | 0 | 0 |
| 27 | O'Kane, Peter | 4 | 0 | 0 | 0 | 0 | 0 |
| 28 | Farooq, Umar | 1 | 0 | 0 | 0 | 0 | 0 |
| 29 | Golding, Peter | 1 | 0 | 0 | 0 | 0 | 0 |
| 30 | Pollock, Christopher | 1 | 0 | 0 | 0 | 0 | 0 |
| 31 | Jackson, Charlie | 8 | 0 | 0 | 0 | 0 | 0 |
| 32 | Johncock, Alan | 4 | 0 | 0 | 0 | 0 | 0 |
| 33 | Nankivell-Sandor, Jesse | 1 | 0 | 0 | 0 | 0 | 0 |
| 34 | Cooney, Richard | 4 | 0 | 0 | 0 | 0 | 0 |
| 35 | Carbone, Sam | 1 | 0 | 0 | 0 | 0 | 0 |
| 36 | Tassos, Stephen | 1 | 0 | 0 | 0 | 0 | 0 |
| 37 | Phillips, Daniel | 1 | 0 | 0 | 0 | 0 | 0 |
| 38 | Beilken, James | 1 | 0 | 0 | 0 | 0 | 0 |
| 39 | Akra, Shadi | 2 | 0 | 0 | 0 | 0 | 0 |
| | | | | | | | |

| 40 King, Neil A | 2 | 0 | 0 | 0 | 0 | 0 | | | | |
|---------------------|---|---|---|---|---|---|--|--|--|--|
| 41 Riggio, Anthony | 1 | 0 | 0 | 0 | 0 | 0 | | | | |
| 42 Chopra, Vishal | 0 | 0 | 0 | 0 | 0 | 0 | | | | |
| 43 Hobbs, Paul | 2 | 0 | 0 | 1 | 0 | 0 | | | | |
| 44 McDonald, Tanya | 1 | 0 | 0 | 0 | 0 | 0 | | | | |
| 45 Coombe, Ethan | 6 | 0 | 0 | 0 | 0 | 0 | | | | |
| 46 Eismontas, Glenn | 1 | 0 | 0 | 0 | 0 | 0 | | | | |
| 47 Newman, Jack | 1 | 0 | 0 | 0 | 0 | 0 | | | | |
| 48 Wright, Dylan | 1 | 0 | 0 | 0 | 0 | 0 | | | | |
| 49 Lee, Jonathan | 1 | 0 | 1 | 0 | 0 | 0 | | | | |
| 50 Taylor, Nicholas | 7 | 0 | 0 | 0 | 0 | 0 | | | | |
| | Click a row to view that player's statistics. | | | | | | | | | |

1 2 Next

Download

Key

| MAT | Number of matches played - not including matches where a player was a sub, or matches that didn't commence (eg abandoned matches) |
|------------------|---|
| CATCHES NON WK | Catches taken as non wicket-keeper (ie as a fielder). |
| CATCHES WK | Catches taken as wicket-keeper. |
| STUMPINGS | Number of stumpings. |
| RUNOUTS ASSISTED | Number of assisted run outs (ie assisted by another fielder). |
| RUNOUTS ASSISTED | Number of unassisted run outs. |

| PLAYER | MAT | CATCHES NON WK | CATCHES WK | STUMPINGS | RUNOUTS ASSISTED | RUNOUTS UNASSISTED |
|---------------------|-----|-------------------|---------------|------------|---------------------|-----------------------|
| 51 Walker, Murray | 3 | 0 | 0 | 0 | 0 | 0 |
| 52 Rayment, Shaun | 3 | 0 | 0 | 0 | 0 | 0 |
| 53 Rebeiro, Chris A | 1 | 0 | 0 | 0 | 0 | 0 |
| | | | | Click a ro | w to view that p | olayer's statistics. |

Prev 1 2